

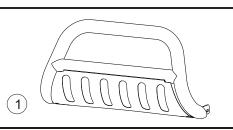
INSTRUCTIONS

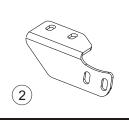
APPLICATION: 2007-12 TOYOTA TUNDRA/ 2007-12 TOYOTA SEQUOIA

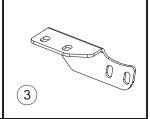
AUTOMOTIVE PRODUCTS, INC.

BULL BAR ASSEMBLY

31-5250







ITEM	QTY	CONTENTS	TOOLS
1 2, 3 4 5 6 7	1 2 4 8 4 4	BULL BAR ASSEMBLY BRACKET, PASSENGER (2) AND DRIVER (3) M12-1.75 X 30MM HEX HEAD BOLT M12 FLAT WASHER M12 LOCK WASHER M12-1.75 HEX NUT	19MM SOCKET 18MM WRENCH RATCHET TORQUE WRENCH

- STEP 1. Remove the contents from box and check for damage. Verify all parts are present. Read instructions completely before beginning. **NOTE:** Westin advises the installer to use a thread lubricant on all of the stainless steel fasteners.
- STEP 2. **NOTE:** It will be necessary to remove the front license plate and bracket. If local/state laws requires a license plate, license plate relocation kit 32-0055 is available.
- STEP 3. Locate and remove the 12MM bolts securing the tow hooks to the frame. The tow hooks will not be reinstalled. **SEE DETAIL A.**
- STEP 4. Install the brackets using the factory tow hook bolts. Leave loose. **SEE FIGURE 1.**
- STEP 5. <u>Attach Bull Bar to mount brackets</u> using M12 stainless steel fasteners. **SEE FIGURE 1.** Level and adjust Bull Bar as desired and tighten all fasteners. Recommended torque values are 55 Ft. Lbs. for 12MM bolts.
- **LIGHT INSTALLATION:** Insert threaded stud on base of the light through hole in cross tube. Using a ratchet, extension and socket for correct size of nut supplied, insert through large clearance hole in bottom of cross tube. Thread nut and washers on stud and tighten. **SEE FIGURE 2. NOTE:** A short socket, not a deep well works best to get the nut started.
- **NOTE:** Fits most 6" round or rectangle lights. Mounting stud of 1/2" or less r equired. Plug mount holes with caps provided if not installing lights.

FINISH PROTECTION

Westin products have a high quality finish that must be cared for like any other exposed finish on the vehicle. P rotect the finish with a non-abrasive automotive wax, (e.g. Pur e Carnauba) on a regular basis. The use of any soap, polish or wax that contains an abrasive is detrimental, as the compounds scratch the finish and open it to corrosion.

