
# **WeatherTech**<sup>®</sup>

### **T-Bottom Retention Hook Installation Instructions**

Follow installation instructions based on your WeatherTech® purchase


#### THE FOLLOWING RETENTION SVSTEMS ARE JUST A SAMPLE OF THE MANY POSSIBLE RETENTION SYSTEMS USED IN VEHICLES TODAY. FOR MORE INFORMATION, PLEASE READ THE DETAILED INSTALLATION INSTRUCTIONS SHIPPED WITH YOUR FLOORLINERS<sup>tm</sup>.

#### All-Weather Floor Mats



FloorLiner™










# **WeatherTech**<sup>®</sup>


### **Auger Retention Hook Installation Instructions**

Follow installation instructions based on your WeatherTech® purchase

All-Weather Floor Mats




FloorLiner™



# WeatherTech<sup>®</sup> TechGrip<sup>®</sup> II B






3M Primer 94:


WARNING: This product contains a chemical known to the State of California to cause birth defects or other reproductive harm. WARNING: This product contains a chemical known to the State of California to cause cancer.

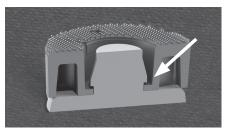
## **WeatherTech**<sup>®</sup>

TechGrip<sup>™</sup> Retention Device Installation Instructions











TechGrip<sup>™</sup> Retention Device Removal Instructions (If removal is necessary)

