

MODEL SPECIFIC GUIDE

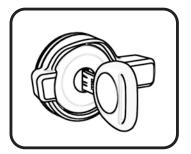
Hidden Hinge Version

Model 1138 GMC Sierra Crew Cab 5.7' Short Bed 2014-Current



Program Your Key

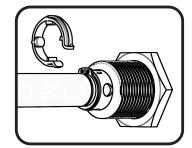




STEP ONE
REMOVE LABEL,
FULLY INSERT KEY



ROTATE CLOCKWISE 180 DEGREES



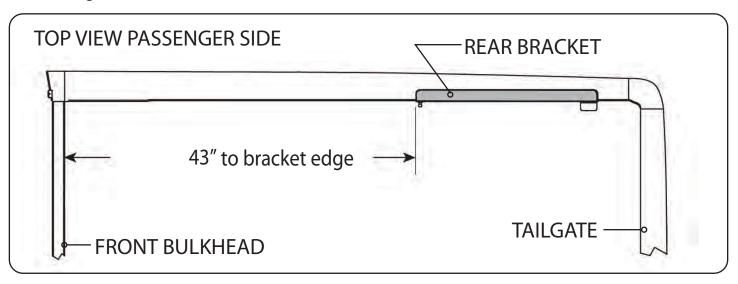
STEP THREE

REMOVE PLASTIC CLIP
BY PUSHING ON TABS.
DISCARD CLIP.

MODEL SPECIFIC GUIDE Hidden Hinge Version Model 1138 GMC Sierra 5.7' Short Bed 2014-Current

RE: Step 2 on the Quick Start Guide

Measurement for the rear mounting bracket is 43" from the back side of the bulkhead to the front edge of the bracket.



RE: Step 3 on the Quick Start Guide

Measurement for the front mounting bracket is 16" from the back side of the bulkhead to the end of the bracket.

The fit of the cover to the truck bed is determined by the front mounting brackets. This measurement is a good starting point. Unfortunately not all truck beds are assembled 100% square, so some adjustments may be necessary after the cover is set on the truck.

