


WHY TYGER? THE QUALITY YOU CAN TRUST.

To ensure the perfect finish of our black bars and for better rust resistance, we focus every procedure during production including the Pre-treatment and E-Coat before the Black Powder coating. Meanwhile, some simular products in the market reduce their costs by ignoring our first two key procedures.



HOW WE DO IT

- 1 Pre-treatment to remove impurities
- 2 Special "E-Coat" Inside & Out
- 3 Dual-Stage Textured Black Powder

E-COAT

Consistency - uniform density


Durability - 1000Hrs+ of salt spray resistance

Electrodeposition - uses electrical current to
deposit the paint

PRE-TREATMENT

Phosphate- a smoother & stable surface
Acid Washing - removes rust
Oil Degreasing - rust and corrosion
resistance.

RESULTS WITHOUT PRE-TREATMENT AND E-COAT





Patented stars step pad design.



Heavy duty metal tubes with seamless welding for a sturdy structure.

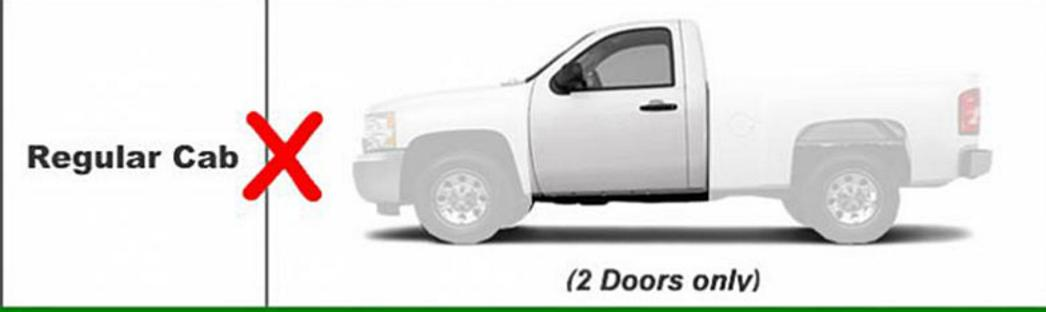
Rust resistant E-Coating textured black finish.

Sealed end caps for water & dirt resistance.



Only fit on Extended Cab/Double Cab as the circled one!

Chevy/GMC truck Cab Details



Important: Before ordering, please check with your dealer to make sure your truck is with Extended Cab or Double Cab, NOT Crew Cab.

On/Before 2013
Extended Cab



(2 Full-Size Front Doors & 2 Suicided Rear Doors)

2014 - Up Double Cab



(2 Full-Size Front Doors & 2 Narrower Rear Doors)

Crew Cab



(4 Full-Size Doors)

For 2017 Diesel Model w/ DEF Tank only

—TRIMMING REQUIRED—




Remove the DEF tank cover by taking out 4 of the Hex bolts.





Hold the DEF cover in place and mark the passenger side 2nd bracket mounting location onto the cover.



Use a sharp knife to trim a slot along the marking as little plastic as possible. Reinstall the DEF tank cover and install the bracket.

Rely on premium running boards & step bars by Tyger if you're looking for quality and efficiency.