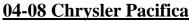


- Cleaner Air for Passengers
- Enhanced HVAC Performance
- Easy Installation, Perfect Fit

TYC #: 800062C


Replacement for OEM 82205905




01-07 Chrysler Town and Country

01-07 Dodge Caravan

01-03 Plymouth Voyager



1. The filter is located under the glove compartment. Look under to identify the filter access door. Push on the 2 retaining tabs to release door.



3. Pull down on the old filter to slide it out. Replace old filter with new TYC filter. Ensure that Air Flow arrow is pointing to the driver's side.

Estimated Time: 10 min.

4. Reinstall in reverse order.



2. Pull down the loose filter access door to expose the filter inside. Set filter access door aside.