





Our most compact and streamlined range of LED light bars, the Linear range boasts exceptional lighting performance through the adoption of LED technology shared at the very highest levels of professional motorsport. The slimline, aerodynamic design of the lights combines with contemporary high-end styling, ensuring the lights look as good during the day as night. Anti-theft fasteners are included across all products.

Bğ(

1m

The first the first the second second



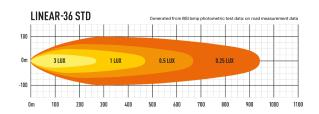




UNEAR

- Combination of highly efficient 3W 'premium bin' LEDs
- Vacuum-metallised optics deliver wide spread of light
- Flexible mounting options

 (anti-theft mounting brackets included)
- Sleek, low profile design facilitates installation
- Electronic thermal management
- Designed & manufactured in the UK



VOLTAGE RANGE	10V - 32V
RAW LUMENS	13,500
BEAM PATTERN	Wide
BEAM DISTANCE (0.25LX)	940m
# HIGH POWER LEDS	36
POWER CONSUMPTION	126 Watts
CURRENT DRAW ⁺	8.8 Amps
LED LIFE	50,000 Hrs*
WEIGHT	2700g

*LED Manufacturers Specifications †At 14.4 Volts

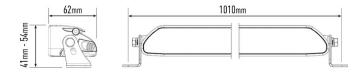
MOUNTING OPTIONS

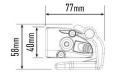





CENTRE MOUNT KIT (sold seperately)

SIDE MOUNT KIT (anti-theft fasterners included)







Triple-R Lights LLC, 16192 Coastal Highway, Lewes, Delaware, 19958, USA | sales@triple-r-lights.com | www.triple-r-lights.com



Horizontal: 56° / Vertical: 13° (2% of peak)