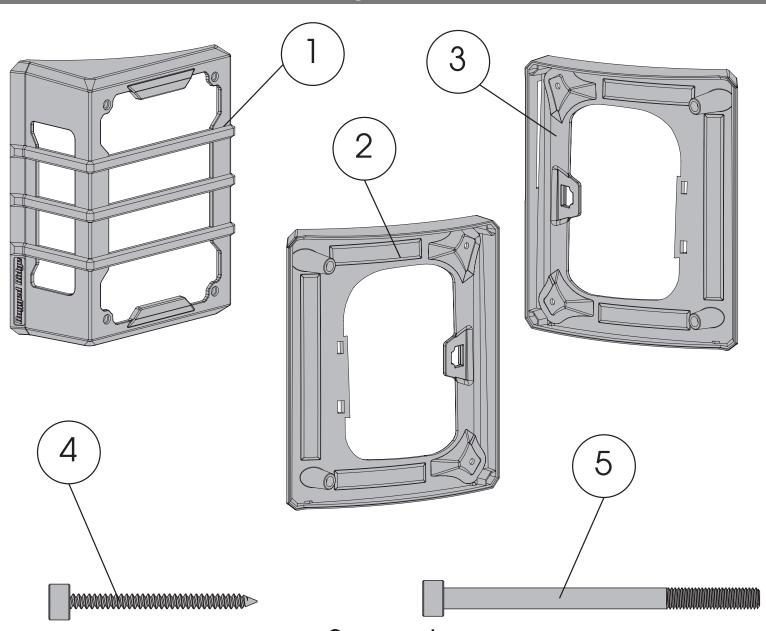






Part #11226.04 11226.05 11226.06 11226.07

Elite Tail Light Guard PATENT PENDING



Components

- 1. Guard
- 2. Housing, LH
- 3. Housing, RH
- 4. #6 Screw
- 5. M5 Screw

- (2)
- (1)
- (1)
- (4)
- (4)

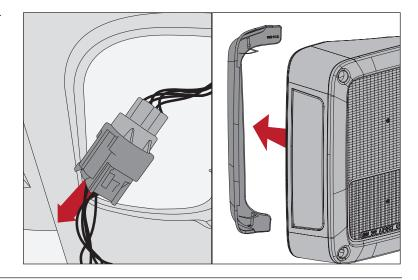




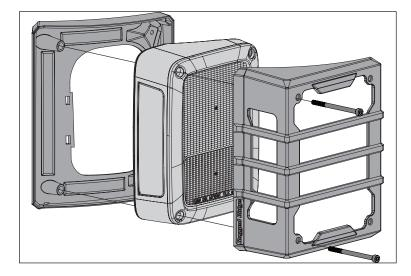


Elite Tail Light Guard PATENT PENDING

- 1. Remove hardware from tail lights and disconnect from vehicle wiring harness.
- 2. Remove rear trim piece from both tail lights.



3. <u>Encase tail light inside Housing and Guard</u> using M5 Screws.



- 4. Reconnect tail light to vehicle wiring harness.
- 5. Secure assembly to vehicle using #6 Screws in remaining attachment points.

