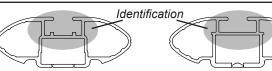
DK187 Rhino-Rack VA, Aero, Euro & HD <u>crossbar</u> instruction











/A crossbar

AERO crossbar

EURO crossbar

HD crossbar

		_				VA cros	sbar	AERO	crossba	ar l	EURO cros	sbar	HD cross	bar
			FRONT CROSSBAR					REAR CROSSBAR						
					VA	AERO EURO	HD				(I-D) VA	AERO EURO	₩ HD	
Vehicle	Date	Crossbar	Front Right Pad/ Clamp	Front Left Pad/ Clamp	Measurement strip length per side	Measurement strip length per side	Measurement Distance (x)	Foot plate arrow direction	Rear Right Pad/ Clamp	Rear Left Pad/ Clamp	Measurement strip length per side	Measurement strip length per side	Measurement Distance (x)	Foot plate arrow direction
Chevrolet Impala 4dr Sedan	2006-	1260mm		M281 SUB0194	158mm	45mm	964mm / 37,61/64"	OUT	M284 SUB0194	M283 SUB0194	142mm	29mm	932mm / 36,11/16"	OUT
			Arrow FORWARD				ŕ		Arro FORW					



DK187 Rhino-Rack VA, Aero, Euro & HD crossbar instruction

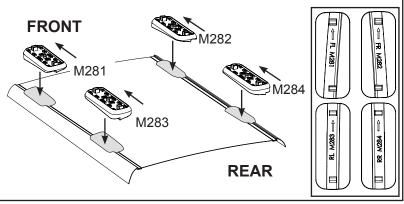
Measurement A: CENTRE of door jamb to CENTRE arrow of leg foot plate.

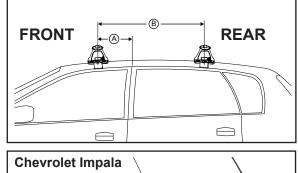
Measurement B: CENTRE of Front leg foot plate arrow to CENTRE of Rear leg foot plate arrow.

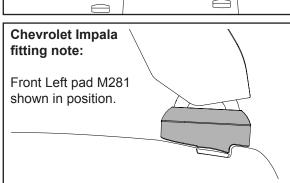
Carrying capacity: Roof rack is rated to 75kg. Please refer to manufacturers handbook for your vehicles maximum roof load capacity. Always use the lower of the two figures.

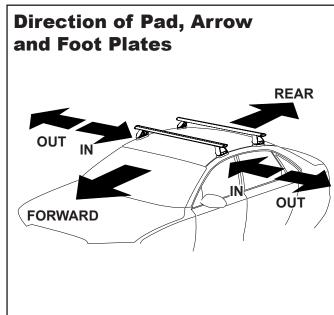
Chevrolet Impala fitting note:

Pad M281, FRONT Left of vehicle - Arrow facing forward.
Pad M283, REAR Left of vehicle - Arrow facing forward.
Pad M282, FRONT Right of vehicle - Arrow facing forward.
Pad M284, REAR Right of vehicle - Arrow facing forward.









VEHICLE	Date	Measurement A	Measurement B	Load Rating (includes racks 5kg/ 11lbs)
Chevrolet Impala 4dr Sedan	2006-13	250mm / 9,27/32"	680mm / 26,49/64"	75kg / 165lbs