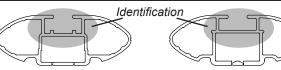
## **DK211 Rhino-Rack** VA, Aero, Euro & HD <u>crossbar</u> instruction



## **IDENTIFICATION CHART**







VA crossbar

AERO crossbar

EURO crossbar

HD crossbar

VA crossbar AERC							crossbar EURO crossbar HD crossbar							
			FRONT CROSSBAR					REAR CROSSBAR						
					VA	AERO EURO	HD.				VA	AERO EURO	₩ HD	
Vehicle	Date	Crossbar	Front Right Pad/ Clamp	Front Left Pad/ Clamp	Measurement strip length per side	Measurement strip length per side	Measurement Distance ( x )	Foot plate arrow direction	Rear Right Pad/ Clamp	Rear Left Pad/ Clamp	Measurement strip length per side	Measurement strip length per side	Measurement Distance ( x )	Foot plate arrow direction
Infiniti G 4dr sedan	2007-	1180mm		M505 SUB0176	184mm	129mm	936mm / 36,27/32"	OUT	M505 SUB0151	M506 SUB0151	171mm	116mm	910mm / 35,53/64"	OUT
			Arrow OUT				,		Arro				,	



## DK211 Rhino-Rack VA, Aero, Euro & HD crossbar instruction

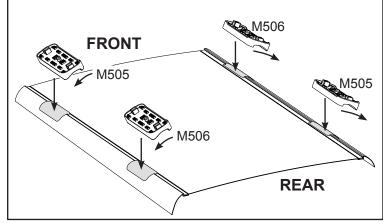
Measurement A: CENTRE of door jamb to CENTRE arrow of leg foot plate.

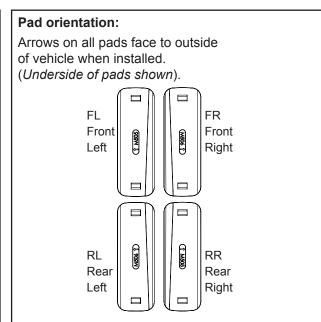
**Measurement B**: CENTRE of Front leg foot plate arrow to CENTRE of Rear leg foot plate arrow.

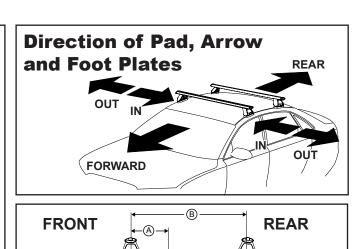
Carrying capacity: Roof rack is rated to 75kg. Please refer to manufacturers handbook for your vehicles maximum roof load capacity. Always use the lower of the two figures.

## Placement of pads:

Pad M505, FRONT Left of vehicle, Arrow facing outward. Pad M506, FRONT Right of vehicle, Arrow facing outward. Pad M505, REAR Right of vehicle, Arrow facing outward. Pad M506, REAR Left of vehicle, Arrow facing outward.







VEHICLE	Date	Measurement A	Measurement B	Load Rating (includes racks 5kg/ 11lbs)
Infiniti G 4dr sedan	2007-13	210mm / 8,17/64"	670mm / 26,3/8"	60kg / 132lbs