

- Dyna-Tube Extrusion, aerodynamic radius corner shape, high strength — low weight.
- Offset design to accomadate the new style exhaust systems.
- 4" Foot assembly provides increased trailer clearance, easier mounting and durability.
- New T-Beam extrusion provides for a better weight to strength ratio, for improved load resistance. This allows Merritt to decrease T-beam profile by one inch, allowing greater swing room clearance.
- Seven Mounting Kits available.
- 5"uprights require less mounting space and give unparalleled load resistance.
- Great for storage, one door, two door and full three door enclosures are available. Internal shelves and chain hangers are popular options. Keep your storage items out of the weather and out of sight.

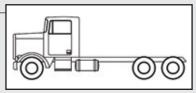
# LIMITED SECURITY RACK (LSR)



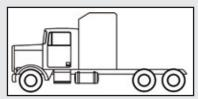
# LIMITED SECURITY RACK-BASE UNIT LSR

ORDER INFORMATION


Order #	Description/Dimensions	Shipping Wt.	Maximum Static Load Resistance:*
	H x W		Lbs.
317	Dyna-Light 68" x 70" Radius Corner	122	25,030 Lbs.
318	Dyna-Light 68" x 76" Radius Corner	125	25,695 Lbs.
319	Dyna-Light 68" x 86" Radius Corner	130	26,009 Lbs.
320	Dyna-Light 68" x 80" Radius Corner	128	23,798 Lbs.
321	Dyna-Light 73" x 78" For Mack CH serie	s 133	23,042 Lbs.
322	Dyna-Light 75" x 86" Radius Corner	140	22,519 Lbs.
370	Diamondback 68" x 70" 45° Corner	122	24,058 Lbs.
371	Diamondback 68" x 86" 45° Corner	130	26,235 Lbs.
3172	Dyna-Light 68" x 61" Offset	115	23,585 Lbs.
3182	Dyna-Light 68" x 64" Offset	117	23,585 Lbs.
3192	Dyna-Light 68" x 69" Offset	120	23,585 Lbs. M
3202	Dyna-Light 68" x 66" Offset	118	23,585 Lbs.
3212	Dyna-Light 73" x 68" Offset	126	23,585 Lbs.
3222	Dyna-Light 75" x 69" Offset	133	23,585 Lbs.



Model #317/318/370 ● Conventional Without a Sleeper



Model #320/319/322/371 • Conv. With Sleeper



Model #319/320/322/371 • COE With Sleeper



Model #320 • COE & Conv. W∕Sleeper and Fairing Extensions

Model	A	В
317 / 370	68"	70"
318	68"	76"
319 / 371	68"	86"
320	68"	80"
321	73"	78"
322	75"	86"
3172	68"	61"
3182	68"	64"
3192	68"	69"
3202	68"	66"
3212	73"	68"
3222	75"	69"

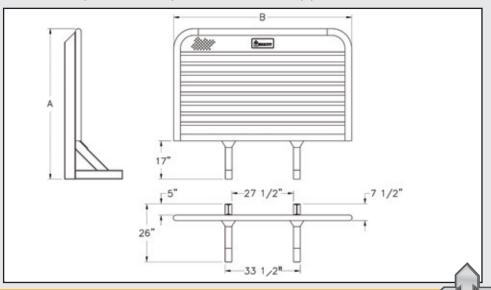
add these from above

- ▲ Dyna-Light and Diamond Back LSR's have been tested by an independent engineering firm for maximum uniformly distributed static load.
- ▲ Must be Installed to Merritt Specifications with a Merritt Mounting Kit.
- ▲ Mounting Kits not Included. Reference Mounting Kit Page 3A and 3B
- Merritt LSR's are not to be used in conjunction with log trailers or pole trailers.

#### WARNING LIMITED RESISTANCE TEST

Each model LSR has been designed and tested in conjunction with a Merritt Mounting Kit. Each model LSR has been tested to resist a maximum uniformly distributed static load as stated above.

Each model LSR offers limited resistance against impact. Merritt Equipment Co. makes no representations, implied or otherwise, except for the uniformly distributed static load resistance test as stated above. Any load or force in excess of the uniformly distributed static load resistance test may result in failure of this product which can result in serious injury or death.



# Models and/or Specifications Subject to Change Without Notice.

# OPTIONS AVAILABLE - ADD TO YOUR LSR BASE UNIT (SEE PAGE 1B FOR DETAILS)



Jail Bar Window
22"W x 25"H
Order #367 Weight 6



E-Z View Window 26 5/8"W x 22 3/16"H Order #369



E-Z View Full Window Order #386



Grab Handle, 25" Order #142 Weight 1



Top Mount Light Bar, 14" Pad Order #141-1 Weight 7




Top Mount Light Bar, 51.5" Pad Order #141-2 Weight 19




Beacon Bracket, Fixed Order #393 Weight 2



Bracket, Load Light
Order #144 Weight 1



Tray Panel Mount 12" x 26"
Order #326 Weight 8



20 3/4" x 30 1/2" Base Tray Order #337 Weight 9



20" x 24" x 24" Tuck-Away Box Order #230 Weight 47



Order #145-2 Two round lights for Diamond Back LSR Order #145-3 Two oval lights Order #145-4 Three round lights Order #145-5 Three oval lights\* Order #145-6 One round light\*

\* will not fit on models 317 or 318

# **ADDITIONAL OPTIONS**

Order # Description	Wt	Orde	er # Description	Wt	Orde	r # Description	Wt
128 Chain Rack Without Locking Cover	5	334	Lid Assembly for 24" Tray	4	145	Stop & Turn Light Bracket	5
1281 HD Chain Rack Without Locking Cover	7	331	Lid Assembly for Full Width Tray	14	413	Beacon Bracket, Sliding	9
147 Chain Rack With Locking Cover	7	330	Center Compartment w/Lid	26	377	Shelf Center Enclosure, 9" Deep	3
1471 HD Chain Rack With Locking Cover	9	335	Top Mount Tarp Tray	20	378	Shelf Center Enclosure, 18" Deep	6
333 Tray, 24" Wide 11.25" H x 8.5" D	13	392	Hose Hanger Assembly	5	379	Retainer, Chain Center Enclosure	3
333-18 Tray, 18" Wide 11.25" H x 8.5" D	11	341	Enclosure Shelf for Model 340	7	380	Chain Rack, Single	3
329 Tray, Full Width 11.25" H x 8.5" D	20	143	Load Light with Lexan Cover	1		, 3	
332 Divider Panel for Full Width Travs	1			^			

## Models and/or Specifications Subject to Change Without Notice.



# OPTIONS AVAILABLE - ADD TO YOUR LSR BASE UNIT (SEE PAGE 1B FOR DETAILS)



Deluxe Option Kit-Full Tray with Two Locking Chain Racks Order #328 Weight 28



Deluxe Option Kit- 24" Trays or 18" Trays with Two Locking Chain Racks Order #363 Weight 24



Chain Rack with Locking Cover
Order #147 Weight 7
Order #147-1 Weight 9



Center 373-1 (44 x 10 x 26) Enclosure 375 (44 x 18 x 27) Weight 373-1 (55) 375 (67)



Side Enclosures 9" Deep Order #381 Weight 63 Not avaible on model 317



Full Two or Three Door Enclosures - 14" 0.D/11" I.D. 317=2 Door • 318, 319, 320, 321, 322=3 Door Order #340 Weight 118



3 Door Deep Drop Enclosure - 14" 0.D/11" I.D. 319, 320,321 & 322 Models Order #390 Weight 116



Full Two or Three Door Enclosures - 14" O.D/11" I.D.
317=2 Door • 318, 319, 320, 321, 322=3 Door
Order #3400 Weight 118 W/Polished Aluminum Doors
Order #3401 Weight 163 W/Stainless Steel Doors




Jail Bar Three Door Enclosures - 14" 0.D/11" I.D. Order 3402 Weight 118

## Models and/or Specifications Subject to Change Without Notice.



# **LSR MOUNTING KITS**





PROBLEM	SOLVER

**Description/Dimensions** 

Dyna-Clamp Kit (17" U-bolts)

For Frame Rails Over 11"

For Frame Rails 11" Deep or Less Dyna-Clamp Kit (21" U-bolts)

# Weight 31

33

Designed for most installation needs

# \*All parts zinc coated for corrosion resistance. PROBLEM SOLVER\*

**DYNA-CLAMP\*** 

Order #

324

325

Order #	<b>Description/Dimensions</b>	Weight
323	Problem Solver Kit (nuts and bolts not included)	15
Desig	ned for difficult installations in and a hanaer brackets. crossmemb	,

MOUNTING KIT SELECTION: Merritt offers several mounting kits as indicated in the diagram above. The operator is directed to select the best system for the application. If your installation application requires maximum attachment, we refer you to the 394 and 395 kits. If your installation application could be forced to move or slip on the frame, we refer you to any one of the systems 323, 326, 327, 394, 395 and the short foot which all bolt through the frame as part of the mounting.

# **DELUXE KIT**

KIT 324 & 325	KIT 326 & 327 KIT 323
MERRITT LSR MOUNTING KITS	KIT 394 & 395 SHORT FOOT

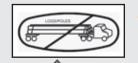
## **DELUXE KIT\***

Order #	Description/Dimensions	Weight
326	Deluxe Mounting Kit (17" U-bolts) For Frame Rails 11" Deep or Less	25
327	Deluxe Mounting Kit (21" U-bolts) For Frame Rails Over 11"	26

Designed to give an extra option for problem installations. Two Brackets and Two U-Bolts.

Order #	Description/Dimensions	Weight
394	3-Point Mounting Kit (17" U-bolts) For Frame Rails 11" Deep or Less	35
395	3-Point Mounting Kit (21" U-bolts) For Frame Rails Over 11"	36

Four Brackets and Two U Bolts.



Merritt LSR's are not to be used in conjunction with log trailers or pole trailers.


# Models and/or Specifications Subject to Change Without Notice.





- 7 models to choose from, to allow you flexibility for your needs.
- Metal surfaces are Zinc plated for durability and appearance.
- Dyna-Clamps can be mounted with u-bolt up or down position.
- Deluxe kit and Problem Solver kits for the times when items block the frame rail and a clamp will not work. (drilling required & nuts/bolts/washers not included for the side brackets)
- Stress blocks are included to fit between the u-bolt and the LSR leg. This spreads the clamping force over a larger area.

# LSR MOUNTING KITS



DYNA-CLAMP

# SHORT FOOT LSR OPTION

# ORDER INFORMATION

Order	<b>Description/Dimensions</b> H x W	Shipping Wt.	Maximum Static Load Resistance:* Lbs.
301	Short Ft. Option, Add	to any Merritt ISR	
317301	Dyna-Light 68" x 70" Radius Corner	122	25,030 Lbs.
318301	Dyna-Light 68" x 76" Radius Corner	125	25,695 Lbs.
319301	Dyna-Light 68" x 86" Radius Corner	130	26,009 Lbs.
320301	Dyna-Light 68" x 80" Radius Corner	128	23,798 Lbs.
321301	Dyna-Light 73" x 78" Radius Corner	133	23,042 Lbs.
322301	Dyna-Light 75" x 86" Radius Corner	140	22,519 Lbs.
3750301	Dyna-Light 80" x 76" Radius Corner	176	24,557 Lbs.
370301	Diamond Back 68" x 70" 45° Corner	122	24,058 Lbs.
371301	Diamond Back 68" x 86" 45° Corner	130	26,235 Lbs.
	* T	4	


\* Tested to resist a maximum uniformly distributed static load.

# **OPTIONS - ADD TO SHORT FOOT LSR** BASE UNIT NOT INCLUDED

*PRICE	OF #301 INCLUDED IN OPTION	
Order	# Description Shippi	ing Wi
*663	2 (147) Locking Chain Racks and 2 (602) 18" Panel Mount Trays	22
*664	2 (147) Locking Chain Racks and 2 (603) 24" Panel Mount Trays	24
128	Chain Rack Without Locking Cover	3
147	Chain Rack With Locking Cover	4
145	Stop & Turn Light Bracket	5
142	Grab Handle, 25"	1
143	Load Light With Lexan Cover	1
144	Bracket, Load Light	1
335	Tarp Tray, Top Mount	20
341	Enclosure Shelf	7
336	Tray, 30" Panel Mount	8
340	Full Enclosure 14"OD/11"ID	118
369	E-Z View Window	
373	Center Enclosure 10" Deep	55
375	Center Enclosure 18" Deep	67
381	Side Enclosure 9" Deep	63
601	2 Ctr Mntd, Locking Chain Racks	10
602	18" L Panel Mount Tray, 5"D x 12"H	6
603	24" L Panel Mount Tray, 5"D x 12"H	7
604	Full Panel Mount Tray, 5"D x 12"H	18
605	Low Mount Tray, Outside 18"W x 18"H x 10"D	9
606	Low Mount Tray, Center 28"W x 18"H x 10"D	11



5" Deep Full Tray with Two Locking Chain Racks \*Order #628 Weight 28



Low Mount Tray	Order #605	Weight
Model	Α	В
317 / 370	68"	70"
318	68"	76"
319 / 371	68"	86"
320	68"	80"
321	73"	78"
322	75"	86"
3750	80"	76"

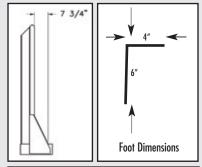
- Dyna-Light and Diamond Back LSR's have been tested by an Independent engineering firm for maximum uniformly distributed static load.
- ▲ Use grade 8 bolts to mount. Refer to the Merritt Mounting Instructions for correct installation. (Not Included)
- A Requires drilling frame rail
- ▲ Merritt Short Foot LSR's are not to be used in conjunction with log trailers or pole trailers.

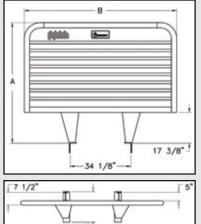


#### LIMITED RESISTANCE TEST

Each model LSR has been designed and tested in conjunction with Merritt Mounting Instructions. Each model LSR has been tested to resist a maximum uniformly distributed static load as stated above.

Each model LSR offers limited resistance against impact. Merritt Equipment Co. makes no representations, implied or otherwise, except for the uniformly distributed static load resistance test as stated above. Any load or force in excess of the uniformly distributed static load resistance test may result in failure of this product which can result in serious injury or death.





# Models and/or Specifications Subject to Change Without Notice.

Lid for Low Mount Tray, Center

607

F.O.B. - Atlanta GA, Birmingham AL, Dallas TX, Henderson CO, Houston TX, Minneapolis MN, Nashville TN, Pittsburgh PA, Sacramento CA, Kansas City KS, Calgary, AB (Canada), Toronto, ON (Canada)

5





- Same strength as a standard LSR, increased clearance.
- Fits any Merritt LSR, Dyna-Light or Diamond Back. (8 Models)
- Drill pattern mounting instruction attached to the foot for ease of installation.
- Great for storage, one door, two door and full three door enclosures are available. Internal shelves and chain hangers are popular options. Keep your storage items out of the weather and out of sight.
- Fits all standard truck frame widths.
- Special tray options are available to maximize trailer swing clearance. (See option order information)
- Stocked in most Merritt warehouse locations.


# SHORT FOOT LSR OPTION



Order #	Description/Dimensions	Shipping Wt.	Maximum Static Load Resistance:*
	H x W		Lbs.
			4

3700 Northern-Light LSR 68 x 84 302 3240 Northern-Light Clamp Kit (14" U-bolts) 31







Three LED Marker lights centered



25,500 Lbs.

The foot is made of steel and is Zinc plated for anti-rust and a finished look.



Center compartment with 2 shelves



Foot assembly with the cut outs for the U-bolts to mount through and also, the pre-drilled mounting holes for side mounting. Your choice!



Inside view of the foot. Please note the design to achieve the strength needed

- ▲ Northern-Light LSR's have been tested by an independent engineering firm for maximum uniformly distributed static load.
- ▲ Must be Installed to Merritt Specifications with a Merritt Mounting Kit.
- ▲ Mounting Kits not Included. Reference Mounting Kit Page 3A and 3B

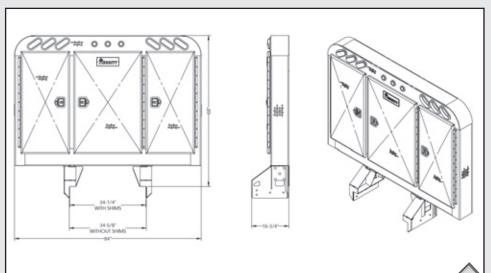


Merritt LSR's are not to be used in conjunction with log trailers or pole trailers.

#### WARNING LIMITED RESISTANCE TEST

Each model LSR has been designed and tested in conjunction with a Merritt Mounting Kit. Each model LSR has been tested to resist a maximum uniformly distributed static load as stated above.

Each model LSR offers limited resistance against impact. Merritt Equipment Co. makes no representations, implied or otherwise, except for the uniformly distributed static load resistance test as stated above. Any load or force in excess of the uniformly distributed static load resistance test may result in failure of this product which can result in serious injury or death.





Chain hangers in each side compartment



No rear Beams. You can get the unit closer to the cab than a normal LSR.

# Models and/or Specifications Subject to Change Without Notice.





- The All New Northern–Light LSR unit comes standard with a 3 door enclosure and LED lights (as shown).
- △ 6' Wiring harness
- 2 chain hangers in each outside compartment.
- 2 heavy duty shelves in the center compartment.
- The enclosure is 8" deep / 9" with the door.
- The unique foot allows you to mount it with a 3240 U-bolt kit or it can mount like a Short Foot by bolting through the frame web.
- It does not have rear beams, you can mount the unit 5" closer than a normal enclosure unit.
- Northern Light LSR, 68" X 84", with lights, shelves and chain hangers.
- Stocked in most Merritt warehouse locations.



Order #	<b>Description/Dimensions</b>	Weigh
	HxWxL	Lbs.
302	Dyna-Drom 68 x 80 x 30	212
303	Dyna-Drom 68 x 80 x 48	271
304	Dyna-Drom 68 x 80 x 72	319
305	Dyna-Drom 68 x 80 x 96	388
414	Enclosure 3-Door 64 x 80 x 14	127
346	Dyna-Drom 68 x 86 x 30	227
347	, Dyna-Drom 68 x 86 x 48	291
348	Dyna-Drom 68 x 86 x 72	343
349	Dyna-Drom 68 x 86 x 96	417
356	Endosure 3-Door 64 x 86 x 14	136
342	Dyna-Drom 68 x 96 x 30	244
343	Dyna-Drom 68 x 96 x 48	300
344	Dyna-Drom 68 x 96 x 72	360
345	Dyna-Drom 68 x 96 x 96	440
357	Enclosure 3-Door 64 x 96 x 14	145

Order #	Mounting Kit
---------	--------------

351	Drom Mounting Kit for Decks to 4', 14" Bolts
353	Drom Mounting Kit for Decks 4'6" to 8', 14" Bolts
354	Drom Mounting Kit for Decks 8'6" & over, 14" Bolts

17" U-bolts are available upon request for chassis with deep frame dimensions.

Order #	Options/Description	Weight
142	Grab Handle, 25"	1
143	Load Light, with Lexan cover	1
144	Bracket, Load Light	1
145	Stop & Turn Light Bracket	5
369	E-Z View Window	_
386	E-Z View Window Full View	_
128	Chain Rack, without cover	3
147	Chain Rack, with locking cover	5
359	Chain Tray, Drom, full width	27
360	Divider Tray	1
341	Enclosure Shelf	7
361	Lid Assembly, full width Chain Tray	18

Merritt Dyna-Drom LSR's are not to be used in conjunction with log trailers or pole trailers.



- All Dyna-Drom LSR's have been tested by an independent engineering firm to resist the maximum uniformly distributed static load of 23,450 Lbs.
- ▲ Must be Installed to Merritt Specifications with a Merritt Mounting Kit.
- Mounting Kits not Included.

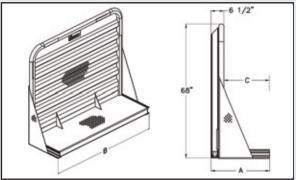
#### **Enclosures**

- Extruded door frame with a full perimeter automotive grade door seal
- ▲ Piano style hinges, 1/2" Knuckle Length
- ▲ Add the enclosure to your choice of Drom
- ▲ 80" Wide-3 door ▲ 86" Wide-3 door ▲ 96" Wide-3 door
- ▲ Stainless steel door option available

#### WARNING LIMITED RESISTANCE TEST

Each model LSR has been designed and tested in conjunction with a Merritt Mounting Kit. Each model LSR has been tested to resist a maximum uniformly distributed static load as stated above.

Each model LSR offers limited resistance against impact. Merritt Equipment Co. makes no representations, implied or otherwise, except for the uniformly distributed static load resistance test as stated above. Any load or force in excess of the uniformly distributed static load resistance test may result in failure of this product which can result in serious injury or death.



Model	A	В	С
302	30"	80"	23 1/2"
346	30"	86"	23 1/2"
342	30"	96"	23 1/2"
303	48"	80"	41 1/2"
347	48"	86"	41 1/2"
343	48"	96"	41 1/2"
304	72"	80"	65 1/2"
348	72"	86"	65 1/2"
344	72"	96"	65 1/2"
305	96"	80"	89 1/2"
349	96"	86"	89 1/2"
345	96"	96"	89 1/2"

#### Models and/or Specifications Subject to Change Without Notice.





- Great for storage, one door, two door and full three door enclosures are available. Internal shelves and chain hangers are popular options. Keep your storage items out of the weather and out of sight.
- Drom decks available from 30" to 96". (See drawing on page 5B Dimension A)
- Decks are designed to carry 1000#lbs. per linear foot, allowing for more cargo carrying area.
- Aerodynamic shape patterned with the new truck designs.
- Panel gussets reinforce the assembly, which is welded to two vertical beams providing increased strength and protection.
- Full enclosure option available on all models.

# ALUMINUM DYNA-DROM LSR




# ALUMINUM CABINET LSR

# ORDER INFORMATION

Order #	<b>Description/Dimensions</b> H x W x D	Shipping Wt.	Maximum Static Load Resistance:* Lbs.
310	Cabinet-LSR 68" x 84" x 18"	320	29,561 Lbs.
309	Tarp Strap Holders	1	
311	Problem Solver Mounting Kit	81	
312	Side Door Assembly (left or right)	16	
313	Sliding Beacon Bracket	10	
314	Chain Hangers	2	
392	Hose Tender	6	
		**	

\* Tested to resist a maximum uniformly distributed static load.

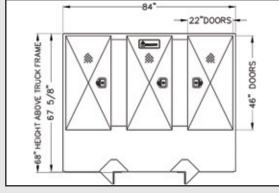




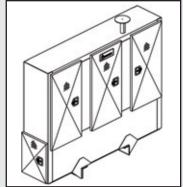


Internal View

#313 Sliding Beacon Bracket and #392 Hose Tender

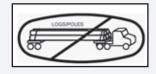






Note- Shown with options 312 and 313

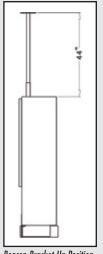
- ▲ Use grade 8 bolts to mount. Refer to the Merritt Mounting Instructions for correct installation.
- ▲ Extruded Door Frame with a Full Perimeter Automotive Grade Door Seal.
- Piano Style Hinges
- Diamond Plate Surface
- Stainless Steel Door Locks with Dust Covers.
- ▲ New Side Door Option for Easier Access to Your Storage Areas.
- ▲ UHMW used for Lock Striker Plate, for Easier Operation and Longer Life.
- ▲ Merritt Cabinet LSR's are not to be used in conjunction with log trailers or pole trailers.

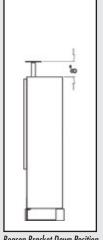


#### LIMITED RESISTANCE TEST

Each model LSR has been designed and tested in conjunction with Merritt Mounting Instructions. Each model LSR has been tested to resist a maximum uniformly distributed static load as stated

Each model LSR offers limited resistance against impact. Merritt Equipment Co. makes no representations, implied or otherwise, except for the uniformly distributed static load resistance test as stated above. Any load or force in excess of the uniformly distributed static load resistance test may result in failure of this product which can result in serious injury or death.





Beacon Bracket Up Position

Beacon Bracket Down Position

#### Models and/or Specifications Subject to Change Without Notice.





- Large storage area, keep your storage items out of the weather and out of sight.
- No rear uprights, allowing for closer installation to the truck cab, a real space saver.
- Chain hangers and a full width top shelf are built into the design of the Cabinet LSR.
- Full three door enclosure. A very compact high strength unit.
- Additional mounting brackets not required for standard installations (drilling is required.) A problem solver, mounting system is available for nonstandard applications.
- Side door option available for easy access from the ground.
- Break-off tabs are on the foot to fit all standard frame widths.
- Smooth Doors are available

# ALUMINUM CABINET LSR



Order # Description/Dimensions		Shipping Wt.	Maximum Static Load Resistance:
	H x W x D	Lbs.	Loud Resistance:
810 822850 910 922850	Bulk-Head,96 48" x 92" x 10" Bulk-Head,96 48" x 91" x 22" Bulk-Head,102 48" x 97" x 22"		26,360 Lbs. 29,856 Lbs. 28,191 Lbs. 29,856 Lbs.

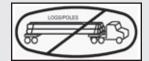
\* Tested to resist a maximum uniformly distributed static load.

Merritt Dyna-Light Bulk-Head LSR's are not to be used in conjunction with log trailers or pole trailers.

# LIMITED RESISTANCE TEST

Each model LSR has been designed and tested in conjunction with a Merritt Mounting Kit. Each model LSR has been tested to resist a maximum uniformly distributed static load as stated above.

Each model LSR offers limited resistance against impact. Merritt Equipment Co. makes no representations, implied or otherwise, except for the uniformly distributed static load resistance test as stated above. Any load or force in excess of the uniformly distributed static load resistance test may result in failure of this product which can result in serious injury or death.



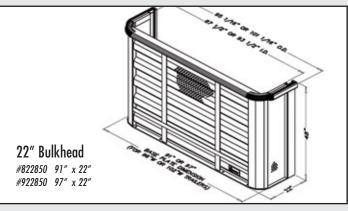
# **OPTIONS - DYNA-LIGHT BULK-HEADS**

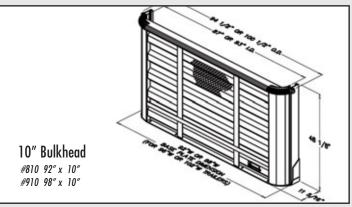
ription S	hipping W
Bow Rack	6
Chain Hanger, Bar-Full Width	7
Chain Hanger, Bar-Full Width	8
Locking Chain Rack	14
sure Shelf	5
Rack without Locking Cover	5
Rack with Locking Cover	7
Handle, 25"	1
Light with Lexan Cover	1
cet, Load Light	1
sure 96" Wide	93
sure 102" Wide	98
luded)	
el Frame	3
el Frame	2
am Frame	4
	3
Kit	25
,	am Frame r Kit



Outside or Inside Mount 3 Door Enclosure 0D10 1/2"- ID 8 7/8"

Order # Weight 840 96" Wide 93 940 102" Wide 98

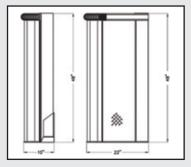






Tarp Bow Rack

Order# 850 Weight 6



# **GENUINE**

# Models and/or Specifications Subject to Change Without Notice.



- Bolt down design, no welding required for installation.
- Rounded Corners for improved tarp life.
- 96" and 102" wide with 10" or 22" drop back, four models.
- All aluminum construction, light weight with high strength.
- Stocked in most Merritt warehouse locations.
- Many standard options are available.
- Slots for Side Kit standard.
- 22" Drop back models have bow racks standard.
- Full Three Door enclosure available

# **ALUMINUM BULK-HEAD LSR**



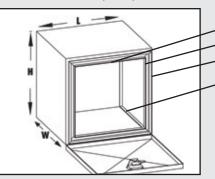
# **ALUMINUM TOOL BOXES**

# ORDER INFORMATION

Order #	Description/Dimensions	Weight	Order #	Description/Dimensions	Weight
	H x W x L	Lbs.		HxWxL	Lbs.
201	18x18x18 Smooth Single Door	25	202	18x18x18 Dia. Plate Single Door	28
203	18x18x24 Smooth Single Door	36	204	18x18x24 Dia. Plate Single Door	37
205	18x18x30 Smooth Single Door	42	206	18x18x30 Dia. Plate Single Door	43
207	18x18x36 Smooth Single Door	48	208	18x18x36 Dia. Plate Single Door	49
287	18x18x36 Smooth Double Door	49	288	18x18x36 Dia. Plate Double Door	50
209	18x18x48 Smooth Single Door	60	210	18x18x48 Dia. Plate Single Door	61
211	18x18x48 Smooth Double Door	61	212	18x18x48 Dia. Plate Double Door	62
289	18x18x60 Smooth Single Door	69	290	18x18x60 Dia. Plate Single Door	70
291	18x18x60 Smooth Double Door	70	292	18x18x60 Dia. Plate Double Door	71
213	24x24x24 Smooth Single Door	47	214	24x24x24 Dia. Plate Single Door	48
215	24x24x30 Smooth Single Door	56	216	24x24x30 Dia. Plate Single Door	57
217	24x24x36 Smooth Single Door	64	218	24x24x36 Dia. Plate Single Door	65
235	24x24x36 Smooth Double Door	61	236	24x24x36 Dia. Plate Double Door	61
219	24x24x48 Smooth Single Door	77	220	24x24x48 Dia. Plate Single Door	78
221	24x24x48 Smooth Double Door	79	222	24x24x48 Dia. Plate Double Door	80
223	24x24x60 Smooth Single Door	105	224	24x24x60 Dia. Plate Single Door	106
225	24x24x60 Smooth Double Door	107	226	24x24x60 Dia. Plate Double Door	108
293	18x24x48 Smooth Single Door	66	294	18x24x48 Dia. Plate Single Door	67
295	18x24x48 Smooth Double Door	67	296	18x24x48 Dia. Plate Double Door	68
297	18x24x60 Smooth Single Door	87	298	18x24x60 Dia. Plate Single Door	88
299	18x24x60 Smooth Double Door	88	300	18x24x60 Dia. Plate Double Door	89
	* STAINLESS STEEL DOOR	OPTION AVAILABLE		* CUSTOM DESIGNS	CITEC AVAILABLE

# OPTIONS

Order #	Description/Dimensions	Weight	Order #	Description/Dimensions	Weight
	HxWxL	Lbs.		HxWxL	Lbs.
1518 1824 1830	Lanyard Kit, Tool Box Shelf, Bolt-In, for 18x24 Tool Box Shelf, Bolt-In, for 18x30 Tool Box	1 7 10	2424 2430	Shelf, Bolt-In, for 24x24 Tool Box Shelf, Bolt-In, for 24x30 Tool Box	10 12
1836 1848	Shelf, Bolt-In, for 18x36 Tool Box Shelf, Bolt-In, for 18x48 Tool Box Shelf, Bolt-In, for 18x48 Tool Box	12 16	2436 2448	Shelf, Bolt-In, for 24x36 Tool Box Shelf, Bolt-In, for 24x48 Tool Box	15 19
1860	Shelf, Bolt-In, for 18x60 Tool Box	23	2460	Shelf, Bolt-In, for 24x60 Tool Box	23



- UHMW Plastic used on striker plate for longer latch assembly life and easier operation
- Automotive grade door seals, secures the entire perimeter, for a more water resistant seal
- Merritt's extruded door frame provides a weather resistant seal.
- ▲ Lap joint weld provides material overlap in the corner where it is needed for superior strength and longer life (compared to most boxes that are constructed with butt welds).

▲ Vertical angle is high strength alloy and 1/4" thick

## ZINC PLATED STEEL MOUNTING BRACKETS

Order	#	A	В	Weight
117	For 18" Deep Tool Box	23-13/16"	16"	18
118	For 24" Deep Tool Box	29-13/16"	22"	25
620	E-Z Mounting Kit for 18"	tool boxes		24
621	E-Z Mounting Kit for 24"	tool boxes		31

- ▲ Steel for strength and low cost, Zinc Plated for lasting good looks!
- ▲ Available for 18" or 24" deep Tool Boxes
- ▲ Lightweight design 117 only 18 lbs, 118 only 25 lbs.

## Models and/or Specifications Subject to Change Without Notice.





- Constructed of high strength/low weight aluminum.
- Protective coating on smooth doors for improved shipping protection (to be removed at time of installation.)
- ▲ 40 Standard base models

- Polished stainless steel T- handle latches with locks.
- Doors available in smooth finish or diamond plate. All smooth doors are polished to a # 8 grade for an exceptional appearance.
- Piano style door hinge.

- Stainless Steel doors are available by special order.
- Custom sizes and designs are available to meet specific needs.
- Door lanyard option available.
- Stocked in most Merritt warehouse locations.

# **ALUMINUM TOOL BOXES**







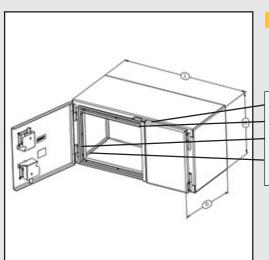
**Smooth Single Door** 

Smooth Double Door

# S-SERIES ALUMINUM BOXES

# ORDER INFORMATION

Order #	Description / Dimensions	Wainht	Order #	Description / Dimensions West	-64
Order #	Description/Dimensions	Weight	Oraer #	Description/Dimensions Weight	gnr
	HxWxL	Lbs.		H x W x L Lbs	i <b>.</b>
3573	Tool Box, 18 x 17 1/4 x 18 Smooth Single Door S Series	24	3570	Tool Box, 18 x 17 1/4 x 18 Dia. Plate Single Door S Series	28
3575	Tool Box, 18 x 17 1/4 x 24 Smooth Single Door S Series	36	3572	Tool Box, 18 x 17 1/4 x 24 Dia. Plate Single Door S Series	37
3577	Tool Box, 18 x 17 1/4 x 30 Smooth Single Door S Series	42	3574	Tool Box, 18 x 17 ¾ x 30 Dia. Plate Single Door S Series	43
3579	Tool Box, 18 x 17 1/4 x 36 Smooth Single Door S Series	48	3576	Tool Box, 18 x 17 1/4 x 36 Dia. Plate Single Door S Series	49
3581	Tool Box, 18 x 17 % x 36 Smooth Double Door S Series	49	3578	Tool Box, 18 x 17 % x 36 Dia. Plate Double Door S Series	50
3583	Tool Box, 18 x 17 % x 48 Smooth Single Door S Series	60	3582	Tool Box, 18 x 17 % x 48 Dia. Plate Single Door S Series	61
3585	Tool Box, 18 x 17 % x 48 Smooth Double Door S Series	61	3584	Tool Box, 18 x 17 % x 48 Dia. Plate Double Door S Series	62
3587	Tool Box, 18 x 17 % x 60 Smooth Single Door S Series	69	3588	Tool Box, 18 x 17 % x 60 Dia. Plate Single Door S Series	70
3589	Tool Box, 18 x 17 % x 60 Smooth Double Door S Series	70	3586	Tool Box, 18 x 17 % x 60 Dia. Plate Double Door S Series	71
3613	Tool Box, 18 x 23 1/4 x 48 Smooth Double Door S Series	66	3608	Tool Box, 18 x 23 1/4 x 48 Dia. Plate Single Door S Series	67
3609	Tool Box, 18 x 17 1/4 x 48 Smooth Single Door S Series	67	3612	Tool Box, 18 x 17 1/4 x 48 Dia. Plate Double Door S Series	68
3615	Tool Box, 18 x 17 1/4 x 60 Smooth Single Door S Series	87	3614	Tool Box, 18 x 17 1/4 x 60 Dia. Plate Single Door S Series	88
3617	Tool Box, 18 x 17 % x 60 Smooth Double Door S Series	88	3616	Tool Box, 18 x 17 1/4 x 60 Dia. Plate Double Door S Series	89
3593	Tool Box, 24 x 23 1/4 x 24 Smooth Single Door S Series	47	3590	Tool Box, 24 x 23 1/4 x 24 Dia. Plate Single Door S Series	48
3595	Tool Box, 24 x 23 1/4 x 30 Smooth Single Door S Series	56	3592	Tool Box, 24 x 23 1/6 x 30 Dia. Plate Single Door S Series	57
3597	Tool Box, 24 x 23 1/4 x 36 Smooth Single Door S Series	64	3594	Tool Box, 24 x 23 1/6 x 36 Dia. Plate Single Door S Series	65
3599	Tool Box, 24 x 23 % x 36 Smooth Double Door S Series	61	3596	Tool Box, 24 x 23 1/6 x 36 Dia. Plate Double Door S Series	61
3601	Tool Box, 24 x 23 % x 48 Smooth Single Door S Series	77	3600	Tool Box, 24 x 23 % x 48 Dia. Plate Single Door S Series	78
3603	Tool Box, 24 x 23 1/4 x 48 Smooth Double Door S Series	79	3602	Tool Box, 24 x 23 1/4 x 48 Dia. Plate Double Door S Series	80
3607	Tool Box, 24 x 23 % x 60 Smooth Double Door S Series	105	3604	Tool Box, 24 x 23 % x 60 Dia. Plate Single Door S Series	106
3605	Tool Box, 24 x 23 % x 60 Smooth Single Door S Series	107	3606	Tool Box, 24 x 23 % x 60 Dia. Plate Double Door S Series	108

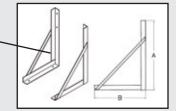


#### **OPTION**

Order #	Description/Dimensions	Weight
3546	KIT,GAS SHOCK AND MOUNT FOR S-SERIES AND STD TOOL BOXES	6 Lbs.

- Automotive grade door seals, secures the entire perimeter, for a more water resistant seal
- ▲ UHMW Plastic used on striker plate for longer latch assembly life and easier operation
- Merritt's extruded door frame provides a weather resistant seal.
- Lap joint weld provides material overlap in the corner where it is needed for superior strength and longer life (compared to most boxes that are constructed with butt welds).

▲ Vertical angle is high strength alloy and 1/4" thick



## ZINC PLATED STEEL MOUNTING BRACKETS

	A I PUITA AIRE	1110011111	10 DILL	CIVEID
Order	#	A	В	Weight
117	For 18" Deep Tool Box	23-13/16"	16"	18
118	For 24" Deep Tool Box	29-13/16"	22"	25
620	20 E-Z Mounting Kit for 18" tool boxes			24
621 E-Z Mounting Kit for 24" tool boxes			31	

- ▲ Steel for strength and low cost, Zinc Plated for lasting good looks!
- ▲ Available for 18" or 24" deep Tool Boxes
- ▲ Lightweight design 117 only 18 lbs, 118 only 25 lbs.

## Models and/or Specifications Subject to Change Without Notice.





- Mount underbody, on top of the deck, side by side – the door will open.
- Constructed of high strength/low weight aluminum.
- 42 Standard base models
- Polished stainless steel T- handle latches with locks.
- Doors available in smooth finish or diamond plate. All smooth doors are polished to a # 8 grade for an exceptional appearance.
- Bullet style hinge with 1/4" S/S center pin.
- Protective coating on smooth doors for improved shipping protection (to be removed at time of installation.)
- Stainless Steel doors are available by special order.
- Custom sizes and designs are available to meet specific needs.

# S-SERIES ALUMINUM BOXES



# **BAWER TOOL BOXES**

# ORDER INFORMATION

Black Steel Order #	Description/Dimensions	Weight	Stainless Ste Order #	el Description/Dimensio	ns Weight
	HxDxL	Lbs.	————	H xD x L	Lbs.
3900	18x18x18 Single Door	38	3923	18x18x18 Single Door	37
3901	18x18x24 Single Door	44	3924	18x18x24 Single Door	47
3902	18x18x30 Single Door	53	3925	18x18x30 Single Door	58
3903	18x18x36 Single Door	67	3926	18x18x36 Single Door	69
3904 B	18x18x48 Single Door	78	3927	18x18x48 Single Door	87
3907 B	18x24x24 Single Door	55	3928	18x18x60 Single Door	105
3909	18x24x36 Single Door	85	3930	18x24x24 Single Door	53
3910	18x24x48 Single Door	100	3932	18x24x36 Single Door	76
3911	18x24x60 Single Door	114	3933	18x24x48 Single Door	96
3913	24x24x24 Single Door	67	3934	18x24x48 Double Door	100
3915	24x24x36 Single Door	92	3935	18x24x60 Single Door	108
3916	24x24x48 Single Door	116	3936	18x24x60 Double Door	110
3917	24x24x60 Single Door	137	3938	24x24x24 Single Door	67
	-		3940	24x24x36 Single Door	92
Black Steel		Weight	3941	24x24x48 Single Door	117
S/S Door Di		ı.	3942	24x24x48 Double Door	120
Order #	HxDxL	Lbs.	3943	24x24x60 Single Door	137
3920	18x18x30 S/S Single Door	57	3944	24x24x60 Double Door	130
3921	18x18x36 S/S Single Door	67		<b>-</b>	
3922	18x18x48 S/S Single Door	87	S/S Step Box	x Dimensions	Weight
Mounting Ki	its	Weight	Order #	HxDxL	Lbs.
Order #	Description	Lbs.	3945*	24x27x18, with step	56
117	Mounting Kit, Zinc Plated 18" (pair)	18	3947*	24x27x24, with step	72
118	Mounting Kit, Zinc Plated 24" (pair)	25	3949*	24x27x30, with step	84
620	18" E-Z Tool Box Mount (no drill)	24	3951*	24x27x36, with step	100
621	24" E-Z Tool Box Mount (no drill)	31		* Must use a mounting kit, 117 for	18" box, 118 for all others
3953	Black, Adjustable, 36" to 60"	24			
3954	S/S, Adjustable, 36" to 60"	34		$\bigcap$	5000
Challen de	Adjustable Tool Box Mounting Bracket  Adjustable Tool Box Mounting Bracket  A  Vertical angle is high strength alloy and 1/4" thick				
	trength and low cost, Zinc Plated for lasting , for 18" or 24" doop Tool Poyos	yoou 100KS!			В ——
Available f	for 18" or 24" deep Tool Boxes				

# Models and/or Specifications Subject to Change Without Notice.

▲ Lightweight design - 117 only 18 lbs, 118 only 25 lbs.

F.O.B. - Atlanta GA, Birmingham AL, Dallas TX, Henderson CO, Houston TX, Minneapolis MN, Nashville TN, Pittsburgh PA, Sacramento CA, Kansas City KS,



**Bawer Boxes** 

11A



- Gas shock door openers on most models
- Lockable T-Handles
- Single piece main structure for a stronger box, less welds
- S/S Boxes are corrosion and chemical resistant.
- Stainless Steel Boxes are equipped with a unique Aerator/Vent to help keep the interior of the box dry.
- Dust cap on door lock's
- "Automotive" style weather stripping
- Stocked throughout the Merritt warehouse system
- Merritt service that the industry has come to expect
- Dealer locations throughout North America

# BAWER BOXES Distributed by Merritt Stainless Steel Step Boxes Steel Boxes Black Powder Coated Stainless Steel Double Door Boxes Stainless Steel Door W/Black Powder **Coated Steel Body** Stainless Steel Single Door Boxes

# **SMOOTH DOOR SADDLE BOXES\***

# **DIAMOND PLATE DOOR SADDLE BOXES\***

Order #	Description/Dimensions	Weight	Order #	<b>Description/Dimensions</b>	Weight
	HxDxL	Lbs.		HxDxL	Lbs.
450	22 x 21 x 12	27	451	22 x 21 x 12	27
452	23 1/2 x 28 1/2 x 12 with step	34	453	23 1/2 x 28 1/2 x 12 with step	34
460	22 x 21 x 18	32	461	22 x 21 x 18	32
462	23 1/2 x 28 1/2 x 18 with step	42	463	23 1/2 x 28 1/2 x 18 with step	43
470	22 x 21 x 24	43	471	22 x 21 x 24	44
472	23 1/2 x 28 1/2 x 24 with step	56	473	23 1/2 x 28 1/2 x 24 with step	57
480*	22 x 21 x 36	56	481*	22 x 21 x 36	57
<b>482</b> *	23 1/2 x 28 1/2 x 36 with step	76	483*	23 1/2 x 28 1/2 x 36 with step	77
478	22 x 21 x 30	50	477	22 x 21 x 30	52
488	23 1/2 x 28 1/2 x 30 with step	67	487	23 1/2 x 28 1/2 x 30 with step	69

\*Model 117 or 118 Mounting Kit Required

# **BETWEEN-THE-FRAME TOOL BOX**

Order #	Description/Dimensions	Weight
253	Dia. Plate Door with Mounting Kit	
	W" x H" x L"	Lbs.
	22 x 9 x 24	36

# **LOGGER BOX**

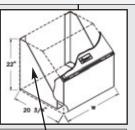
Order #	Description/Dimensions	Weight
229	Logger Box with Cross Frame Mount Kit	
	H" x D" x L"	Lbs.
	20 x 23 x 30	54

# CHAIN DACK VITS

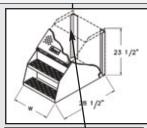
KACK KIIJ		JAVVLI	DUA DIVIDER	
<b>Description/Dimensions</b>	Weight	Order #	<b>Description/Dimensions</b>	Weigh
HxWxL	Lbs.		HxWxL	Lbs.
Saddle Box Chain Rack, 12"	1	485 - 1	Saddle Box Divider Set, 12"	2
Saddle Box Chain Rack, 18"	1	485 - 2	Saddle Box Divider Set, 18"	2
•	1	485 - 3	Saddle Box Divider Set, 24"	2
Saddle Box Chain Rack, 36"	2	485 - 4	Saddle Box Divider Set, 36"	2
	Description/Dimensions H x W x L  Saddle Box Chain Rack, 12" Saddle Box Chain Rack, 18" Saddle Box Chain Rack, 24"	Description/Dimensions H x W x L  Saddle Box Chain Rack, 12"  Saddle Box Chain Rack, 18"  Saddle Box Chain Rack, 24"	Description/Dimensions         Weight         Order #           H x W x L         Lbs.           Saddle Box Chain Rack, 12"         1         485 - 1           Saddle Box Chain Rack, 18"         1         485 - 2           Saddle Box Chain Rack, 24"         1         485 - 3	Description/DimensionsH x W x LLbs.Description/DimensionsH x W x LH x W x LSaddle Box Chain Rack, 12"1485 - 1Saddle Box Divider Set, 12"Saddle Box Chain Rack, 18"1485 - 2Saddle Box Divider Set, 18"Saddle Box Chain Rack, 24"1485 - 3Saddle Box Divider Set, 24"

Rugged diamond plate lid

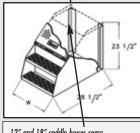
**SADDLE BOXES** A Extruded door frame with full perimeter automotive door seal for a water resistant closure ▲ Mounting Kit welded inside of all 12", 18", 24"and 30" Saddle Boxes. (Bolts Not Included) 🔺 36" Saddle box must be mounted using external brackets. (480 & 481 use 117, 482 & 483 use 118)



24", 30 and 36" saddle boxes are reinforced with side gussets to accommodate larger loads.



12" and 18" saddle boxes come standard with corner angles for a strong,





#### CARRIE DAY RIVIRED

Order #	Order # Description/Dimensions			
	HxWxL	<b>Weight</b> Lbs.		
485 - 1	Saddle Box Divider Set, 12"	2		
485 - 2	Saddle Box Divider Set, 18"	2		
485 - 3	Saddle Box Divider Set, 24"	2		
485 - 4	Saddle Box Divider Set, 36"	2		

Lockable latchina system

# **BETWEEN THE** FRAME TOOL BOX

Easy installation using clamps — no drilling of the frame.

Mounting Kit Included

**LOGGER BOX** Easy cross frame mounting kit is included. Can be side-frame mounted using the #118 mounting kit

# SADDLE BOX FOLD AWAY HANDLE (Patent Pendina)

Order #	Description	Shipping Wt.
3518	Folding Handle R/H (Patent Pending)	11 lbs
3519	Folding Handle L/H (Patent Pending)	11 lbs
3524	Fixed Handle R/H	5 lbs
3525	Fixed Handle L/H	5 lbs

(Attaches to any Merritt Saddle Box-3524 & 3525 can also attach to any Merritt frame steps)

## Models and/or Specifications Subject to Change Without Notice.





- Utilize unused frame space and add additional storage areas.
- Heavy Duty designs on all storage boxes for a longer life.
- Aluminum for low weight, yet high strength.
- 18 Different models to make the most of your frame space.
- Saddle Boxes now available with optional internal chain rack or dividers.
- Saddle Boxes available with or without step options

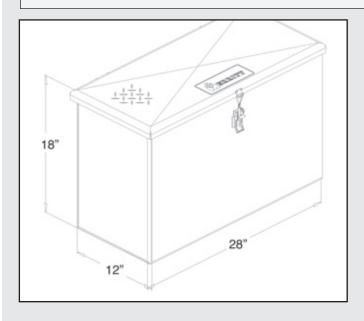
# ALUMINUM STORAGE BOXES

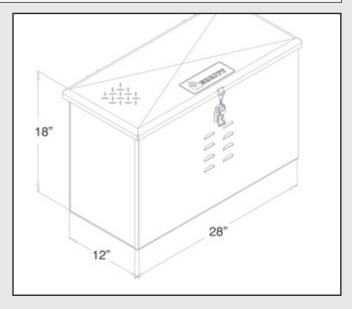


Storage Boxes

Order #	<b>Description/Dimensions</b> H x D x L	<b>Shipping Wt.</b> Lbs.
3630	DEF Box, Aluminum with Diamond Plate Door 18" x 28" x 12"	*34
3631	DEF Box, Aluminum with Diamond Plate Door 18" x 28" x 12" With Two Rows of Louvers on Front	*34
		* = UPS Shippable

- Mounting Brackets are welded in each end, you can mount the box from either end
- ▲ Utilizes an "Over Center" latch with padlock holes
- ▲ Ventilation Louvers can added for you needs
- ▲ The DEF Box will carry up to four one gallon DEF jugs or two 2.5 gallon DEF jugs





## Models and/or Specifications Subject to Change Without Notice.





- You can store four one gallon jugs or two 2.5 gallon jugs.
- Mounting Kit is welded inside and can be mounted from either end.
- Utilize unused frame space and add outside storage for your DEF Products.
- Heavy Duty designs on all DEF boxes for longer life.
- Utilizing Merritts "Bullet" hinge with 1/4" S/S pivot, for no trouble - long life.
- Aluminum for low weight, yet high strength.

# DEF STORAGE BOXES



DEF Box, Model #3631, With Louvers

## SIDE STORAGE BOX

Order #	Description/Dimensions H x D x L	<b>Shipping Wt.</b> Lbs.
492	Storage Box 18 x 28 7/8 x 30 1/8 Complete with steps	60 lbs
493	Storage Box 15 3/4 x 23 x 30 1/8 Without steps	49 lbs
494	Storage Box 18 x 28 7/8 x 24 Complete with steps	57 lbs
495	Storage Box 16 1/4 x 23 x 24 Without steps, Driver Side	43 lbs
498	Storage Box 18 x 28 7/8 x 24 W/Steps	67 lbs

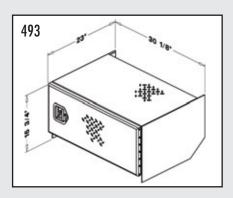
# **BATTERY BOX**

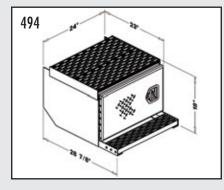
**OPTIONS** 

Order #	Description/Dimensions H x D x L	<b>Shipping Wt.</b> Lbs.
490	Battery Box 18 x 28 7/8 x 30 1/8 Complete with steps	51 lbs
491	Battery Box 16 1/4 x 23 x 30 1/8 Without steps	41 lbs

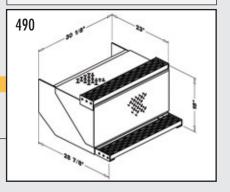
Order #	Description/Dimensions H x D x L	<b>Shipping Wt.</b> Lbs.
490	Battery Box 18 x 28 7/8 x 30 1/8 Complete with steps	51 lbs
491	Battery Box 16 1/4 x 23 x 30 1/8 Without steps	41 lbs

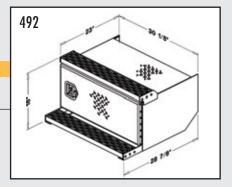
Order #	Description	Shipping Wt.
496	Mounting Angles	9.5 lbs
497	Battery Hold Down Kit	5 lbs






- ▲ High-grade aluminum alloy construction for low weight, yet high strength to deliver longer box life.
- ▲ Door opening is constructed using an extruded door frame for additional strength.
- ▲ Automotive door seal for a water resistant seal.
- A Replaceable steps.
- ▲ With the optional #496 mounting brackets, you can install these boxes on most truck frames.







## Models and/or Specifications Subject to Change Without Notice.





- 6 Models for more application choices.
- High-grade aluminum alloy for low weight & high strength, delivering longer box life.
- Extruded frame step for added strength and product life.
- Constructed with the same Merritt tool box features that have time proven designs for a longer product life, less life cycle cost.
- Extruded door frame & automotive door seal on the storage box give a more water resistant seal and added strength.
- Replaceable Steps on all step models.
- Bright Aluminum & Stainless Steel door and lid are available as a custom option.
- Mounting brackets available to mount on any truck with available space.



# **BATTERY BOXES**

# ORDER INFORMATION

# SIDE-PACK BOX

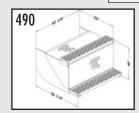
Order #	Description	HxWxL	Shipping Wt.
490	Side Battery Box With steps	18 x 28 7/8 x 30 1/8	51 lbs
491	Side Battery Box Without steps <i>(see bel</i>	16 1/4 x 23 x 30 1/8 low for mounting and battery hold down	41 lbs <i>kits)</i>

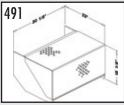
## Battery boxes will hold two, four or six group 31 batteries.

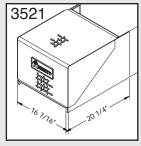
High-grade aluminum alloy construction for low weight, yet high strength to deliver longer box life.


# STACK-PACK BOX

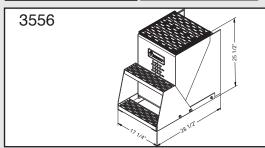
Order #	Description	HxWxL	Shipping Wt.
3552	2 Battery Box, Vertical	24 x 20 x 10	50 lbs
3561	2 Battery Box, Vertical W/Step	25 x 28 x 10	54 lbs
3521	2 Battery Box, Horizontal	12 x 20 x 16	35 lbs
3562	2 Battery Box, Horizontal W/Step	13 x 15.5 x 16	41 lbs
3503	4 Battery Box	24 x 20 x 16	60 lbs
3504	4 Battery Box, W/Top Deck Plate	25 x 20 x 16	63 lbs
3556	4 Battery Box, W/Step	25 x 25 x 16	66 lbs
3514	6 Battery Box,	24 x 20 x 25	66 lbs
3563	6 Battery Box, W/Step	24 x 25 x 25	72 lbs
(see below for n	nounting and battery hold down kits)		

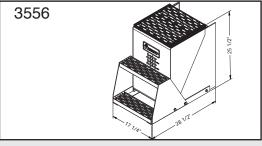


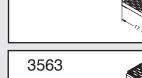


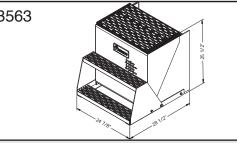








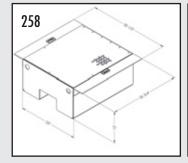


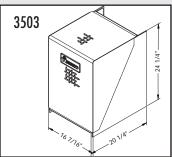


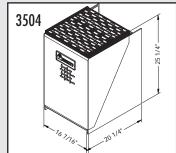
# **FRAME-PACK BOX**

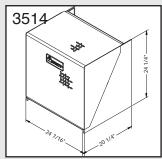
Order #	Description	HxWxL	Shipping Wt.
258	In-Frame Battery Box	12 x 23 x 27 3/4	60 lbs
	With Hinged Lid-Includes Mounting and Ba	nttery Hold Down Kits	
<b>OPTIONS</b>			

#### 28 lbs **No-Drill Mounting Kit** 3507 496 Frame Drill Mounting Kit 21 lbs 5 lbs 497 Battery Hold Down Kit for 490, 491







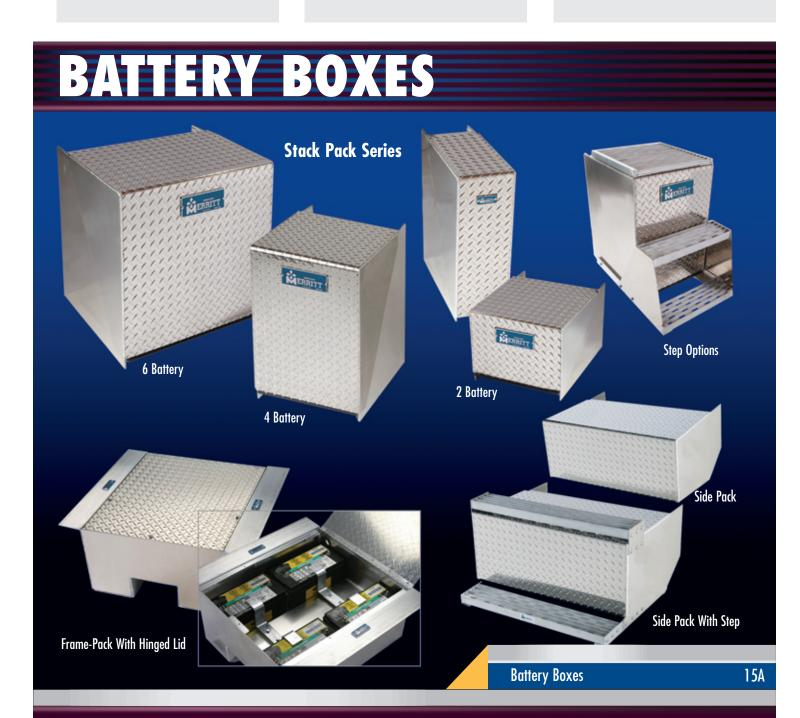


## Models and/or Specifications Subject to Change Without Notice.



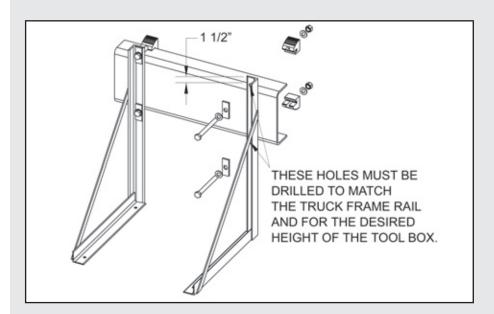


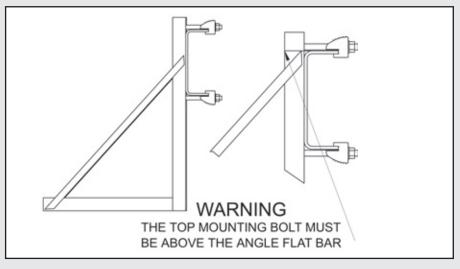
- Five styles to choose from, to aid in your installation process.
- Four side frame mounts and one in-frame mount.
- Made from a strong, yet lightweight Aluminum alloy, for long life and weight savings.
- Side frame units can mount using a frame drill bracket or a No-Drill kit that does not need to drill the frame. This allows for a savings in installation time.
- All models of battery boxes are stocked in various Merritt Warehouse locations.
- In-Frame box does not require any frame drilling to mount, saving installation time. Comes with mounting kit.
- All boxes come with or have an optional battery hold down kit. You do not need to spend time on how to mount the batteries.

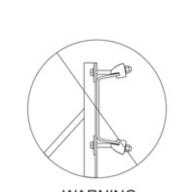


Order #	Description/Dimensions H x D x L	<b>Shipping Wt.</b> Lbs.
620 621	Mounting Kit for 18" tool boxes Mounting Kit for 24" tool boxes	24 31

- Kit includes 1 right & 1 left "L" bracket and the E-Z Clamp.
- ▲ Kit also includes all hardware to mount the brackets to the frame.
- ▲ Kit does not include the hardware to mount the box to the bracket.
- Must be installed to Merritt specifications, see mounting instructions

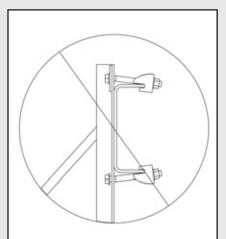






WARNING
IF THE FLANGE OF THE RAIL DEFORMS
WHEN TIGHTENING THE BOLTS

WHEN TIGHTENING THE BOLTS
THE NO DRILL MOUNT CANNOT
BE USED



WARNING DO NOT MISALIGN BOLTS BOLTS MUST BE PARALLEL TO THE FRAME RAIL FLANGE

To be used on frames with a 7/16" flange thickness and smaller.

## Models and/or Specifications Subject to Change Without Notice.





- New system requires no drilling of the frame to mount.
- Strong, durable, easy to install.
- A quick and simple solution to drilling the frame.
- Easy to move from truck to truck.
- Fits all Merritt side mount Toolboxes.
- All steel parts are Zinc plated for longer life cycle.
- Load rating equal to the Merritt box rating being mounted.
- For those who do not wish to drill their frame
- Normal hand tools used for installation
- Stocked in most Merritt warehouse locations.

# E-Z TOOLBOX MOUNT



Model # 620 for 18" deep boxes Model # 621 for 21" deep boxes




Clamps to flange, no frame drilling!



All hardware for the installation is included in the kit.



Secure, FAST to install and looks good.



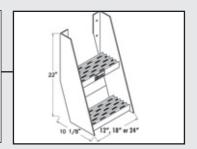
# **ALUMINUM STORAGE BOXES** & ACCESSORIES

# **FRAME STEPS**

Order #	Description/Dimensions	Weight
182	Frame Step 12" wide	9
362	Frame Step 18" wide	12
3000	Frame Step 24" wide	15

# **FRAME STEP**

- ▲ Lower Step "foot stop no shin bruises".
- Sturdy bolt on designlight but strong.
- Bright Aluminum throughout.

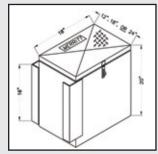


## **FAIRING BOX**

Order #	<b>Description/Dimensions</b> H x D x L	<b>Weight</b> Lbs.
254	20" X 18" X 12"	32
255	20" X 18" X 18"	37
256	20" X 18" X 24"	43

## **FAIRING BOX**

- Designed to fit between side fairing panel & truck frame
- Unique mounting kit allows for easy installation without removing side fairings
- Extruded door frame with automotive door seal for a water resistant closure



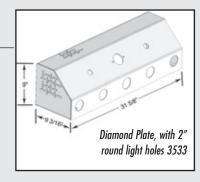
Mounting bolts not included

## **CONNECTION BOX**

## CROSS FRAME OR DYNA-DECK MOUNT

Order #	Description Shippi	ng Wt.
3529	Connection Box Polished Aluminum	18 lbs
3530	Connection Box Bright Tread	18 lbs
3531	Polished, with w5 (2") round light holes	18 lbs
3532	Polished, with 2 oval light holes	18 lbs
3533	Diamond plate, w5 (2") round light holes	18 lbs
3534	Diamond plate with 2 oval light holes	18 lbs

Includes Mounting Hardware / \*Deck Cover Not Included \*Add to 432, 433, 434 or 435 Deck Covers





## PETERBILT® STYLE TANK STEP FOR PETE MODEL 379

Order #	Description	Shipping Wt.
3526	Tank Step 23" Radius x 33.5" Long	18 lbs
3527	Tank Step 26" Radius x 33.5" Long	18 lbs
3528	Tank Step 23" Radius x 35.5" Long	19 lbs
3520	Tank Step 26" Radius x 35.5" Long	19 lbs
	* For Other Widths, Please provide Diameter and Step Width	



# Models and/or Specifications Subject to Change Without Notice.





- Frame Step
  Strong extruded aluminum nonslip tread 12" and 24" models.
- Pete Style Steps, fits the Peterbilt 379 tanks (33.5" and 35.5" widths are standard for the 23" and 26" diameter tanks.)
- Fairing Box
   Designed to fit between side fairing panel & truck frame
- Connection Box Polished finish or Diamond Plate Aluminum, with or without light holes
- Cross frame mount or can be mounted in the Merritt Dyna-Deck top mount, for a "custom" look.
- The Connection Box fits directly into the Dyna-Deck cover, if desired.

# ALUMINUM STORAGE BOXES & ACCESSORIES



Accessories 17A

# **ALUMINUM TIRE CHAIN CARRIERS**

# TIRE CHAIN CARRIER - FRAME MOUNT

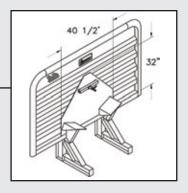
Order	#	<b>Description/Dimensions</b>	Weight
233	24" Ch	ain Carrier, w/lid, 300 lbs capacity	25
384	18" Ch	ain Carrier, w/lid, 300 lbs capacity	22
119	"No Dr	ill" Mounting kit ( Fits 233 & 384 )	4
385	18" Ch	ain Carrier, 18"w/removable lid	22
234	24" Ch	ain Carrier, 24"w/removable lid	22
3840	18" Ch	ain Carrier, NoLid	22
2330	24" Ch	ain Carrier, No Lid	22

# TIRE CARRIER

Order #	<b>Description/Dimensions</b>	Weight
163	Tire Carrier, panel mount	25

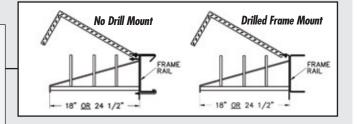
#### TIRE CARRIER

- Strong, heavy duty design.
- Bright, smooth finish Aluminum through-outstrong, light weight, with bright finish for lasting good looks.



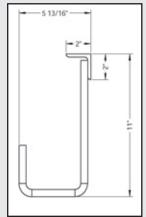
## TIRE CHAIN CARRIER

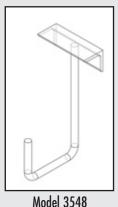
- Strong heavy duty design, body built of high strength, zinc plated steel.
- ▲ Sturdy frame mount design- light but strong. (Weighs only 25lbs. empty)
- ▲ Locking diamond plate aluminum cover- bright and strong.
- A Removable lid option available upon request.
- Only 8" wide, space saving mount.

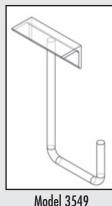


# **EZ HOOK, TIRE CHAIN CARRIER**

Order #	<b>Description/Dimensions</b>	Weight
3548	90 Degree hook	4
3548-2	90 Degree hook, 2 pack	8
3548-3	90 Degree hook, 3 pack	12
3548-4	90 Degree hook, 4 pack	16
3549	Flat hook	4
3549-2	Flat hook, 2 pack	8
3549-3	Flat hook, 3 pack	12
3549-4	Flat hook, 4 pack	16
	' '	







odel 3548 - N

## Models and/or Specifications Subject to Change Without Notice.





- Tire Chain Carrier Frame Mount Lockable lid for security.
- Strong design to store up to 300 lbs. of chains.
- 24" for open frames, 18" for frames with fairing packages.
- Tire Chain Carrier models with lid, without lid and with pull out lid available.
- You Can Purchase as singles or boxed in groups of 2, 3 or 4.
- Bulk Pricing available on request.
- Tire Carrier Lockable panel mount.
- EZ Hook, Tire Chain Carrier Two models of hook, one for bolting to the frame, use (2) 1/2"
  grade 5 or better bolts. The other
  model is for bolting to the trailer
  cross member.

# TIRE CHAIN CARRIERS



#### **DYNA-DECK\*** Order # **Description/Dimensions** Weight **TOP MOUNT** 432 18 1/2" Long x 33 1/4" Wide 12 433 Long x 33 1/4" Wide 17 37 1/2" Long x 33 1/4" Wide 23 434 435 46 3/4" Long x 33 1/4" Wide 28 436 Long x 33 1/4" Wide 34 65 1/4" Long x 33 1/4" Wide 40 437 74 1/2" Long x 33 1/4" Wide 438 46 **FLUSH MOUNT** 18 1/2" Long x 30 1/4" Wide 12 442 Long x 30 1/4" Wide 443 28 " 17 Long X 30 1/4" Wide 23 444 37 ½" 29 46 34" Long X 30 1/4" Wide 445 Long X 30 1/4" Wide 56" 35 446 41 447 65 1/4" Long X 30 1/4" Wide Long X 30 1/4" Wide 47 448 74 ½"

#### **TOP MOUNT HARDWARE**





"T-Bolt" Variable Anchor Points-Easy Assembly

#### **DIAMOND PLATE\***

Order # WITH STIFF	<b>Descript</b> i ENERS	io:	n/Dimen	sions	Weight
156	24" Long	Χ	34 1/2"	Wide	17
157	36" Long	Χ	34 1/2"	Wide	20
166	48" Long	Χ	34 1/2"	Wide	31
158	60" Long	Χ	34 1/2"	Wide	35
159	72" Long	Χ	34 1/2"	Wide	48
167	96" Long	X	34 1/2"	Wide	59
WITHOUT	TIFFFNEDC				

#### WITHOUT STIFFENERS

164	48" Long	Χ	34 1/2"	Wide	28
165	96" Long	Χ	34 1/2"	Wide	59

<sup>\*</sup>Mounting Kit included with all kits.


Must be installed to Merritt Specifications, with a Merritt mounting kit.

Diamond Plate Deck covers are not to be used as walk areas. Injury may result.

Diamond Plate Deck covers may not meet D.O.T. regulations for walk areas. Check your local D.O.T. for clarification.



Non-Skid Ribs




Slip Over Dress Cap

#### **FLUSH MOUNT HARDWARE**










Slide On Mounting Cap



Ready To Mount

- Expandable
- Self Draining
- Mounting Kit Included
- Strong-Positive Mounting
- ▲ Low Installation Time
- Non-Skid

- Light Weight
- Attractive
- Variable Mounting Points
- Safe, meets D.O.T. Regulations for a walk area!


#### Models and/or Specifications Subject to Change Without Notice.





- "Dyna-Deck", modular deck cover available in top and flush mount.
- Easy slide together planks.
- Expandable to fit your needs.
- Self draining.
- Non-Skid ribbed deck surface.
- Easy to install, no drilling.
- Diamond plate available with or without stiffeners

# ALUMINUM DECK COVERS



## ROLLED FENDERS

Order #

#### ORDER INFORMATION

**Description** 

Wt.

Order #

-	or or	-1
	25"W X 1. ndem, Sing	5

5001	.090 Smooth Alum. W/ Ribs	35.4
5011	.090 Smooth Alum.	34.0
5021	.100 Diamond Plate Alum.	42.9
5031	.125 Smooth Alum.	47.1
5041	16 Gauge "Bright" S. S.	67.4

**Description** 

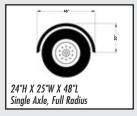
Wt.

24"H X 25"W Half Tandem,	/ X 52"L . Single Radius


5000	.090 Smooth Alum. W/Ribs	15.6
5010	.090 Smooth Alum.	15.1
5020	.100 Diamond Plate Alum.	18.1
5030	.125 Smooth Alum.	21.0
5040	16 Gauge "Bright" S. S.	30.4
	•	



5002	.090 Smooth Alum. W/Ribs	33.0
5012	.090 Smooth Alum.	31.9
5022	.100 Diamond Plate Alum.	38.3
5032	.125 Smooth Alum.	44.2
5042	16 Gauge "Bright" S. S.	64.1
	<del>-</del>	



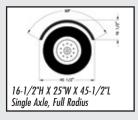
	.090 Smooth Alum. W/Ribs .090 Smooth Alum.	18.3 17.6
5024	.100 Diamond Plate Alum.	22.0
	.125 Smooth Alum.	24.3
5044	16 Gauge "Bright" S. S.	34.8



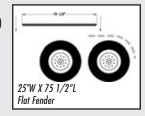




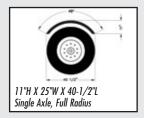
5005 .090 Smooth Alum. w/ Ribs 9.2



5037 .090 Smooth Alum. 14.0



5025	.090 Smooth Alum.with Ribs	18
5026	.090 Smooth Alum.	17.4
5027	.100 Diamond Plate Alum.	20.9
5028	.125 Smooth Alum.	24.1
5029	16 Gauge "Bright" S. S.	34.9



5035 .090 Smooth Alum. 11.1 5036 .125 Smooth Alum. 13.0

FENDERS SOLD AS SINGLE UNITS, ORDER TWO FOR A SET. Fenders must be installed with Merritt brackets for warranty consideration.

CAUTION Fenders are not to be used as steps or load bearing surfaces. Note: Modifications of the fenders are at the discretion, responsibility, and risk of the installer.


#### Models and/or Specifications Subject to Change Without Notice.





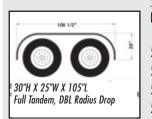
- Thirty-six models of fenders to fit most applications.
- Twelve different designs to cover your various needs.
- Stocked in most Merritt warehouse locations.
- Different styles and materials to choose from, allowing you to pick the "look" you want.
- Aluminum available in .090, .100DP or .125 thickness.
- 304 16ga stainless steel, #8 polish for strength and bright finish.
- Design a mounting style that will work for your truck.
- Custom lengths are available.
- Use the E-Z Mount Fender Bracket to install.

## ALUMINUM & STAINLESS FENDERS



Fenders 20A


#### RADIUS WRAP AND DROP FENDERS



Urder	# Description	Wt.
FENDE	R,FULL TANDEM DBL RADIUS	DROP
	30H X 25W X 105	
5202	W/ Ribs	35.4
5212	.090 Smooth Alum.	34.0
5222	.100 Diamond Plate Alum.	42.9
5232	.125 Smooth Alum.	47.1

	56 3/4" -
	3.
30"H X 25"W X	52"L Half Tandem,
Single Wrap	z ran random,

Orde	r # Description	Wt.
FENDE	ER,HALF TANDEM SNGL RADI	US WRAP
	30H X 25W X 56 3/4	
5201	.090 Smooth Alum. W/Ribs	15.6
5211	.090 Smooth Alum.	15.1
5221	.100 Diamond Plate Alum.	18.1
5231	.125 Smooth Alum.	21.0
5241	16 Gauge 304 S. S.	30.4




### FENDER, FULL TANDEM DBL RADIUS WRAP 30H X 25W X 105

5203	.090 Smooth Alum. W/Ribs	33.0
5213	.090 Smooth Alum.	31.9
5223	.100 Diamond Plate Alum.	38.3
5233	.125 Smooth Alum.	44.2
5243	16 Gauge 304 S. S.	64.1



#### FENDER, SGNL AXLE RADIUS WRAP 30H X 25W X 48

5204	.090 Smooth Alum. W/Ribs	18.3
5214	.090 Smooth Alum.	17.6
5224	.100 Diamond Plate Alum.	22.0
5234	.125 Smooth Alum.	24.3
5244	16 Gauge 304 S. S.	34.8



#### FENDER, HALF TANDEM SNGL RADIUS DROP 30H X 25W X 52

5200	.090 Smooth Alum. W/Ribs	32.2
5210	.090 Smooth Alum.	30.9
5220	.100 Diamond Plate Alum.	38.9
5230	.125 Smooth Alum.	42.7

FENDERS SOLD AS SINGLE UNITS, ORDER TWO FOR A SET. Fenders must be installed with Merritt brackets for warranty consideration.

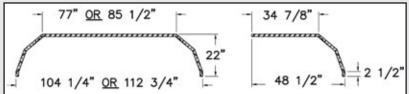
CAUTION Fenders are not to be used as steps or load bearing surfaces. Note: Modifications of the fenders are at the discretion, responsibility, and risk of the installer.

#### **SUPER DUTY FENDERS**

Orde	r # Description	Wt.
179	Full Fender, Tandem Axle 52" to 60"	54
180	Full Fender, Tandem Axle 60" to 66"	59
177	Half Fender	25
(fend	ers sold as sinale units, order two for a set	f)

- Extra strong design, made of 1/8" thick, diamond plate aluminum alloy, designed with a double break and reinforcing gussets, allowing for added strength and longer life!
- Bright, diamond plate finish keeps looking good, even in hard use!
- Half fenders have the same strong design and material specifications as the full fenders!





#### Models and/or Specifications Subject to Change Without Notice.





- Deep Fenders-New style fenders;
  Deep Drop Curved an addition 5"
  on the radius, which follows the
  tire radius. Deep Drop Straight
  with additional 5" added to the
  bottom of the radius-but continues
  straight down. Get that custom
  look at a standard price.
- Different styles and materials to choose from, allowing you to pick the "look" you want.
- Aluminum available in .090, .100DP or .125 thickness.
- 304 16ga stainless steel, #8 polish for strength and bright finish.
- Design a mounting style that will work for your truck.
- Super Duty models available for those rough applications.
- All Super Duty models are gusseted for added strength and long life

# DEEP DROP, SUPER DUTY FENDERS



#### **POLYETHYLENE FENDERS**

Order #	Description	Shipping Wt.	
5344-2 Poly-	Pro Single Axle, Full Radius High Density Polyethylene,	20 lbs	
	Black Non-Paintable Set of Two Ribbed		
5340-2 Poly-	Pro Half Tandem Fender, Single Radius High Density Polyethylene, Black Non-Paintable Set of Two Ribbed	20 lbs	
5343-2 Poly-	Pro Full Tandem Fender, Double Radius High Density Polyethylene, Black Non-Paintable Set of Two Ribbed Consists of: 4-Half Fenders / 1-Nut & Bolt Paci	45 lbs	



























24"H X 18"W X 48"L Single Axle, Full Radius

SUPER SINGLE POLYETHYLENE FENDERS

**Description** 

5346-2 Poly-Pro Half Tandem Fender, 18" wide Single Radius

5347-2 Poly-Pro Full Tandem Fender, 18" wide Double Radius

High Density Polyethylene,

High Density Polyethylene,

High Density Polyethylene,

Black Non-Paintable Set of Two Ribbed

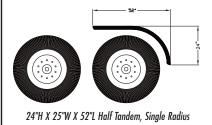
Black Non-Paintable Set of Two Ribbed

Black Non-Paintable Set of Two Ribbed

Consists of: 4-Half Fenders / 1-Nut & Bolt Package

5345-2 Poly-Pro Single Axle, 18" wide Full Radius

Order #



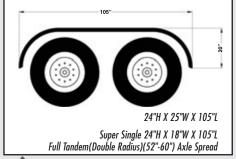
Shipping Wt.

20 lbs

20 lbs

45 lbs





#### Models and/or Specifications Subject to Change Without Notice.





- Heavy Duty, HDPE-High Density Polyethylene Flexible, W/UV Protection
- Packaged as sets-two fenders per package
- Full Fender is bolted together in the middle
- Currently six models available:
  - Half, Single Radius/Super Single

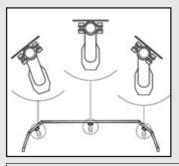
  - Full, Double Radius/Super SingleFull Single Axel, Full Radius/SS
- Very flexable, low damage fender. Low cost - long life
- Stocked in our warehouse group for fast and economical delivery
- Use our market tested and easy to install "E-Z Mount" brackets to mount the Poly-Pro fender
- Standard Fender is 25" Wide Super Single Fender is 18" Wide

# POLYETHYLENE / SUPER SINGLE FENDERS



## E-Z FENDER MOUNT BRACKET ORDER INFORMATION

#### **ADJUSTABLE FENDER BRACKETS**



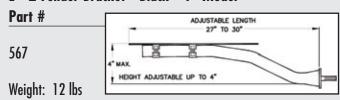
All three E - Z fender brackets are adjustable in length from 27" to 30".

Stainless steel cap screw mounting plate bolts are included.

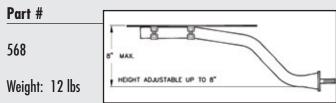
#### Installation Notes:

- Backing plate is designed to be used as a template to drill holes in fender.
- When installing the 3/8" x 2 1/4" bolts, it is recommended that the bolts are not over tightened, 10inch lbs. torque.
- It is necessary to bend TAB Lock-washers downward into the bolt to prevent unwinding.
- ▲ Torque 5/8 Nyloc nuts to 150 ft/lbs.

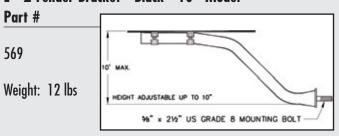
#### E - Z Fender Bracket - Black - 4" Model



#### E - Z Fender Bracket - Black - 8" Model



#### E - Z Fender Bracket - Black - 10" Model



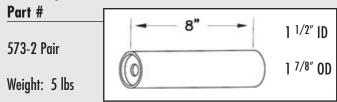
#### STRAIGHT FENDER BRACKETS

This is a Universal Bracket-designed to mount outside any fender.

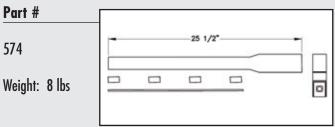
#### Features:

- Mounts solidly to frame with single grade 8 bolt
- ▲ 574 Mounts to the existing stub shaft or the 573 post, making those hard installations easier
- ▲ Bracket Mounts 1" off Fender so rocks and gravel can pass through

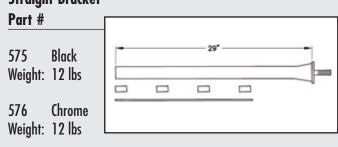
#### **Mounting Post - Zinc Plated**



#### Post Mount Bracket - Chrome



#### Straight Bracket



#### Models and/or Specifications Subject to Change Without Notice.





- 6 Models to choose from, allowing you to adapt a bracket to your application.
- Adjustable models, giving you greater flexibility.
- All E-Z Fender Mount brackets have the time tested single mounting bolt. Very Quick- Very Easy!
- 3 Straight models available with rubber spacers, which provide 1" clearance between the fender and bracket, allowing dirt and gravel to pass through... makes cleaning easier.
- All hardware is supplied with each bracket for mounting.
- Fender to bracket mounting hardware is made from stainless steel.
- Mounting instructions included with each bracket for installation.
- Stocked in all Merritt warehouse locations.

## E-Z FENDER MOUNT BRACKET










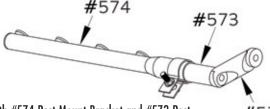




- Turn your 574 straight bracket into an adjustable mount, for those installations where nothing seems to work.
- Allows the installer to adjust the height of a straight bracket (like EZ Mount bracket).
- Delivers a full 3" sweep to allow you to find the best mounting position.
- Fits the new style air ride suspension systems. Bolts directly to the suspension hanger, eliminating hole drilling in the frame.
- Made from hardened billet steel for long life.
- A Shipped in pairs, stocked in 12 Merritt warehouse locations.
- To be used with part numbers 574 Post Mount Bracket and 573 Post.

## E-Z FENDER MOUNTING SYSTEMS





Weight per unit 3 lbs Shipping Weight 7 lbs (Shipped as a set - 2 per box)

#573 Shown with #574 Post Mount Bracket and #573 Post

#579-2

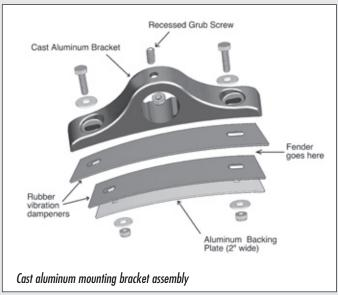
3" Offset Adapter

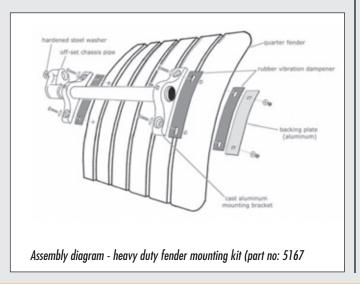
Part Number 579-2

#### OFFSET PIPE FENDER BRACKETS

Offset Pipe Fender Bracket is designed to mount outside any fender.







#### Features:

Off-set chassis pipe mounts solidly to frame with single grade 8 bolt

#### Installation Notes:

- It is necessary to bend TAB Lock-washers downward into the bolt to prevent unwinding.
- ▲ Torque 5/8 Nyloc nuts to 150 ft/lbs.

#### Features:

Cast Aluminum Brackets mount to the fender as shown, secure the Grub Screw to the pipe shaft, making those hard installations a breeze.

#### Installation Notes:

- Mounting bracket backing plate can be used as a template to drill holes in fender.
- ▲ When installing the 3/8" x 2 1/4" bolts, it is recommended that the bolts are not over tightened, 10inch lbs. torque.
- Secure mounting bracket to chassis pipe/tube using "Grub Screw" and 3/8" conelok nut.

#### E-Z HD FENDER MOUNTING KITS

Order #	Description	Weight Lbs.
5167-2	Two mounting tubes, Four cast, curved fender brackets and mounting hardware	24
5168-2	Two mounting tubes, Four cast, straight fender brackets and mounting hardware	24

#### Models and/or Specifications Subject to Change Without Notice.





- 2 Models to choose from, allowing you to adapt a bracket to your application.
- Proven in one of the toughest environments in the world.
- Ideal for heavy-duty trucks, thriving in harsh environments.
- Normal hand tools used for installation

- Stocked in most Merritt warehouse locations.
- Each Heavy Duty Fender Mounting kit will mount two quarter fenders or one single axle fender. Can be used to mount a full fender using an E-Z Mount adjustable center bracket.
- Light, very strong and highly durable.

- Heavy duty truck fender mounting kits include:
  - 2 off-set tube mounts (steel tube and cast aluminum boss)
  - 4 cast aluminum mounting brackets that securely fasten onto the tube and the fender.

# HD FENDER MOUNTING KIT **E-Z HD Mounting Kit** 25A

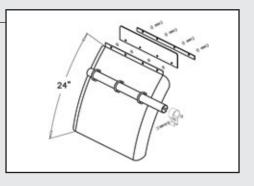
#### **430 STAINLESS STEEL-ROUND TUBE MOUNT**

Part #

5070-2

Weight: 33 lbs

Size: 24" X 24"



#### **304 STAINLESS STEEL-ROUND TUBE MOUNT**

Part #

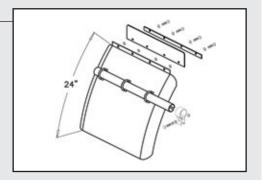
5080-2

Weight: 33 lbs

Size: 24" X 24"

5081-2

Triangular Mount Weight: 34 lbs



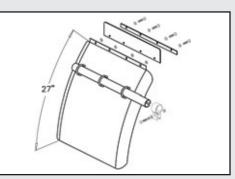
#### **430 STAINLESS STEEL-ROUND TUBE MOUNT**

Part #

5072-2

Weight: 34 lbs

Size: 24" X 27"



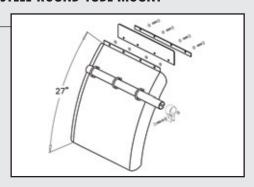
#### **304 STAINLESS STEEL-ROUND TUBE MOUNT**

Part #

5082-2

Weight: 34 lbs

Size: 24" X 27"



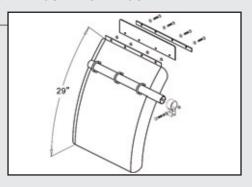
#### 430 STAINLESS STEEL-ROUND TUBE MOUNT

Part #

5074-2

Weight: 35 lbs

Size: 24" X 29"



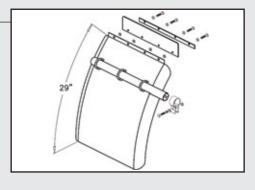
#### **304 STAINLESS STEEL-ROUND TUBE MOUNT**

Part #

5084-2

Weight: 33 lbs

Size: 24" X 29"



#### **BLACK POLY-ROUND TUBE MOUNT**

Part #

5060-2

Weight: 34 lbs

Size: 24" X 24"

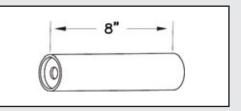


#### **Mounting Post - Zinc Plated**

Part #

573-2 Pair

Weight: 5 lbs



#### Models and/or Specifications Subject to Change Without Notice.





- Two S/S alloys to choose from, 304 – a longer lasting alloy or 430 – a more affordable alloy.
- Both alloys are polished to a high degree of luster for a bright and good looking addition to your truck.
- Three sizes of fenders available in S/S; 24", 27" or 29", you can select the length you need.
- Quarter fender kits include;
  - 2 Quarter fenders
  - 2 Top flaps
  - 2 Mounting clamps
    Nut and bolt package

- The black poly fender is made of thick, tough polymer for a long life.
- All Quarter Fenders are stocked in our 12 warehouse locations, for quick delivery to you.
- Service and support that you expect from the Merritt family of products.

# QUARTER FENDERS s/s & POLY



#### **HOSE RACK**

Order #	<b>Description/Dimensions</b> H x D x L	<b>Shipping Wt.</b> Lbs.
3513	Hose Rack 86 x 23 % x 33 %	46 lbs
3683	Hose Rack 46¾ x 23 ¾ x 33 ½	36 lbs

#### **OPTIONS**

Order #	Description/Dimensions H x D x L	<b>Shipping Wt.</b> Lbs.
3511	Base Tray 2 ¾ x 22 % x 30 ¼	10 lbs
3512	Fitting Box 13 ½ x 8 % x 33 % (specify height above frame)	27 lbs



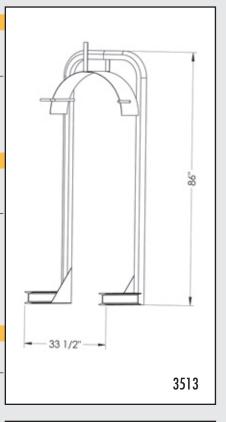
Order #	Description	Shipping Wt.
3502	Mounting Kit	23 lbs

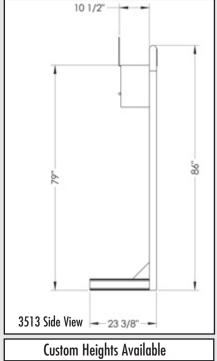












#### Models and/or Specifications Subject to Change Without Notice.





- Constructed of light, but strong Aluminum; for long life, great looks and weight savings.
- Premium alloys used throughout, to make sure you receive the great Merritt product you expect.
- I beam construction for a robust product.
- Stocked in Merritt warehouses, for quick delivery. Contact your local dealer for order placement.
- Tested to 1000lbs static load
- Options available to make the Rack even more productive.
- Heavy-duty mounting kit available. Easy to install, yet durable and strong. (must be installed to manufacturer directions).

## HOSE RACK



3513 Hose Rack (Pictured w/optional 3511 Base Tray

Hose Rack 27A