I - Sheet Number 10754 LUND Part#318098



Running Board Bracket Kit

For proper installation and best possible fit, please read all instructions BEFORE you begin.

Important Safety Information



- To be used with Lund® branded products only.
- Do not stand on Lund running board or bracket while vehicle is in motion.
- Do not use the brackets as a jacking point for the vehicle.
- Do not use the bracket system or running boards to fasten cargo.
- · Periodically check all components for tightness.
- Be sure to wear safety glasses while installing brackets.
- When using power tools, read and understand all operating instructions.

Contents

NOTE: Actual product may vary from illustration.



Driver Side Front Bracket x1



Passenger Side Front Bracket x1



Driver Side Rear Bracket x1



Passenger Side Rear Bracket x1



5/16" Flange Nut (silver) x8



8mm Flange Nut (black) x8



T-Bolt Plate x6



Rounded Bolt Plate x2



Plastic Retainer x8


Tools Required



Ratchet and Extension



13mm Socket




Wheel Chocks



Safety Glasses

Preparation Before Installation

- Park your vehicle in a clean, level location. Check to make sure the vehicle is in park, or for manual drive models, place the transmission in first gear. Engage the parking brake.
- Unpack the bracket kit and identify the parts according to the content descriptions.
- · Air tools recommended.



Installation Steps

Partially thread Plastic Retainer onto Rounded Bolt Plate. Insert Rounded Bolt Plate into inboard mounting location. Tighten plastic retainer to body. (Fig. 2)





Fig. 2

2

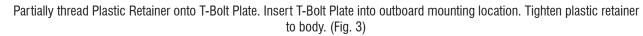






Fig. 3

Fig. 6

6



Fig. 9

Inspection After Installation

• Inspect all bolts and nuts for proper tightness.

Care and Cleaning

- Wash only with mild soap & dry with a clean cloth.
- Do not use cleaning solvents of any kind.

Congratulations!

You have purchased one of the many quality Lund[®] branded products offered by Lund International, Inc. We take the utmost pride in our products and want you to enjoy years of satisfaction from your investment. We have made every effort to ensure that your product is top quality in terms of fit, durability, finish and ease of installation.





