

SPÉCIALIS

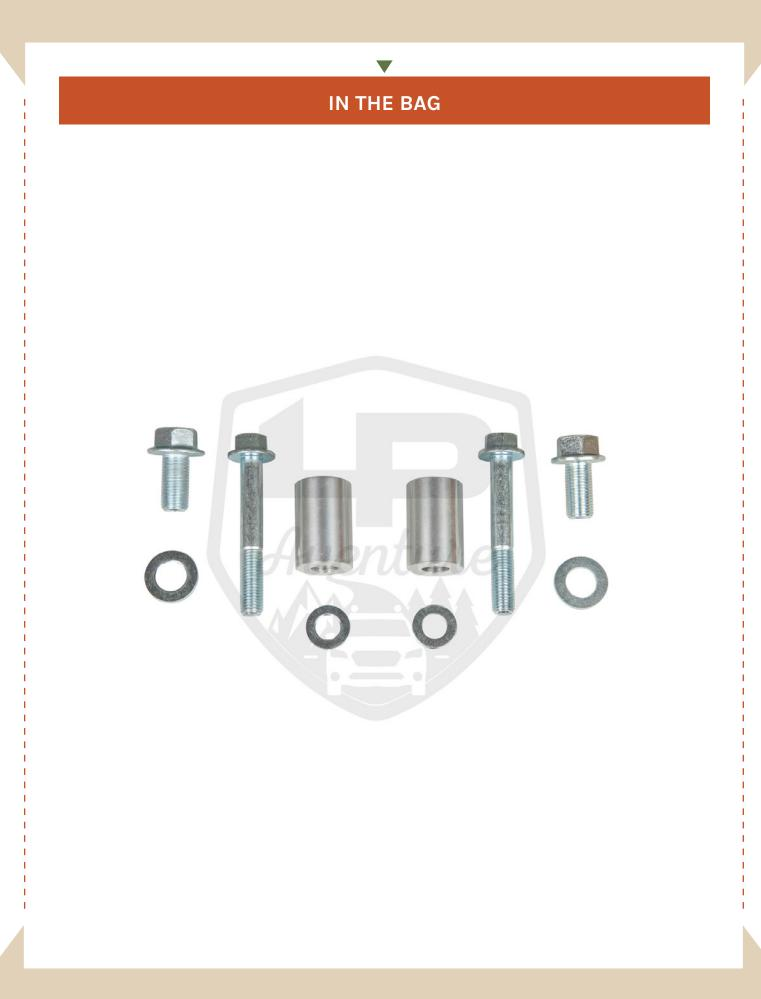
-INSTALLATION-INSTRUCTIONS

LP AVENTURE MAIN SKID PLATE

SUBARU FORESTER 2019-2020

CONGRATULATIONS FOR YOUR NEW LP AVENVENTURE MAIN SKID PLATE!







 $\mathbf{\nabla}$

-We recommend the use of a lift

- -Transmission jack or regular jack
- -Ratchet
- -14mm Socket
- -17mm Socket










USE A JACK AND A PIECE OF WOOD TO HELP STABALIZE THE MAIN SKID PLATE DURING INSTALLATION


2



RAISE THE MAIN SKID PLATE INTO PLACE



7



BOLT FRONT OF THE MAIN SKID PLATE







5 INSTALL SPACERS AT THE REAR OF THE MAIN SKID PLATE





BOLT UP THE REAR OF THE MAIN SKID PLATE





Rely only on high-grade performance suspension parts offered on our virtual shelves.