

## Part Number 1403241

LED Work Light - Model 670 XD



## **PRODUCT INFORMATION**

**Description** 12-24V LED Work Light with Flood Beam

Pattern

Height162.31 (mm) / 6.39 (in)Width123.95 (mm) / 4.88 (in)Depth52.58 (mm) / 2.07 (in)

Shape Round

Outer Lens Material Polycarbonate

Outer Lens Color Clear

Housing Material Polycarbonate

Housing Color Black

**Mounting Hardware** 

Description

(x1) M8-1.25 x 20mm Mounting Bolt

Description

**Mounting Type** Universal Pedestal Mount

Minimum Operating

Temperature

-40 (°C) / -40 (°F) 65 (°C) / 149 (°F)

Maximum Operating Temperature

Connector or Wiring

Integrated 2-Pin Deutsch Weather-Proof

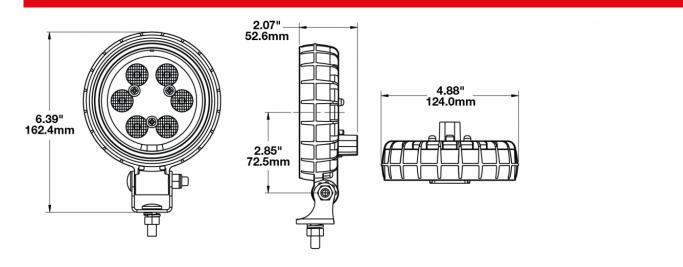
Socket (DT04-2P)

**Mating Connector** 2-Pin Deutsch Weather-Proof Plug

(DT06-2S)

**Spec Sheet Printed** 2016-07-07

## **PRODUCT DIMENSIONS**





## **Part Number 1403241**

LED Work Light - Model 670 XD

## **ELECTRICAL SPECIFICATIONS**

**Input Voltage** 12-24 V DC **Operating Voltage** 10-30 V DC

**Transient Spike** 330V Peak @ 1 HZ-100 Pulses

Protection

**Red Wire** Positive **Black Wire** Negative

**Current Draw** 1.3A @ 12V DC

0.6A @ 24V DC

## **REGULATORY STANDARDS COMPLIANCE**











Buy America Standards CE CISPR 12
CE CISPR 22 Eco Friendly
IEC IP69K SAE J1113-13
Tested to ECE Reg. 10 UL Listed

(Radiated Emissions only)

#### **PHOTOMETRIC SPECIFICATIONS**

**Raw Lumen Output** 1,080 **Effective Lumen** 780


Output

**Nominal LED Color** 

**Temperature** 

**Beam Pattern(s)** Forward Lighting - Flood (Standard)

5000 (K)



## **APPLICATIONS**






















# Part Number 1403241

LED Work Light - Model 670 XD

## **ACCESSORIES**



Part Number 8200011

Magnet Mount Kit for XD Series Work Lights



Part Number 8200101

Stainless Steel Mounting Kit for Work Lights & Marine Lights



Part Number 8200121

Black Mount Kit for XD Series Work Lights

## **RELATED PRODUCTS**



Part Number 1403251

12-24V LED Work Light with Trapezoid Beam Pattern



Part Number 1403261

12-24V LED Work Light with Spot Beam Pattern



Part Number 1403271

12-110V LED Work Light with Trapezoid Beam Pattern



Part Number 1403281

12-110V LED Work Light with Spot Beam Pattern



Part Number 1403291

12-110V LED Work Light with Flood Beam Pattern