

LED Work Light - Model 840 XD



## **PRODUCT INFORMATION**

**Description** 12-110V LED Work Light with Trapezoid

Beam Pattern & Integrated 2-Pin

Deutsch Connector

 Height
 154.18 (mm) / 6.07 (in)

 Width
 113.28 (mm) / 4.46 (in)

 Depth
 54.10 (mm) / 2.13 (in)

**Shape** Square

Outer Lens Material Polycarbonate

Outer Lens Color Clear

Housing Material Polycarbonate

Housing Color Black

**Mounting Hardware** 

Description

(x1) 5/16"-18 x 1.00" Mounting Bolt

Mounting Type Universal Pedestal Mount

Minimum Operating -40 (°C) / -40 (°F)

Temperature

**Maximum Operating** 

Temperature

65 (°C) / 149 (°F)

**Connector or Wiring** Integrated 2-Pin Deutsch Weather-Proof

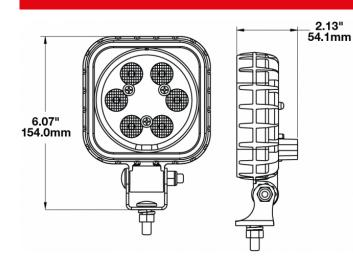
Socket (DT04-2P)

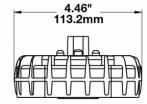
**Mating Connector** 2-Pin Deutsch Weather-Proof Plug

(DT06-2S)

**Spec Sheet Printed** 2016-07-07

#### **PRODUCT DIMENSIONS**







## **ELECTRICAL SPECIFICATIONS**

**Input Voltage** 12-110 V DC **Operating Voltage** 10-130 V DC

**Transient Spike** 330V Peak @ 1 HZ-100 Pulses

**Protection** 

**Red Wire** Positive **Black Wire** Negative

**Current Draw** 1.00A @ 12V DC

0.50A @ 24V DC 0.33A @ 36V DC 0.25A @ 48V DC 0.16A @ 80V DC 0.13A @ 110V DC

### **REGULATORY STANDARDS COMPLIANCE**











Buy America Standards CE CISPR 12 CE CISPR 22 Eco Friendly IEC IP69K SAE J1113-13 Tested to ECE Reg. 10 **UL** Listed

(Radiated Emissions only)

#### PHOTOMETRIC SPECIFICATIONS

Raw Lumen Output 1,080 780 **Effective Lumen** 

Output


**Nominal LED Color** 

**Temperature** 

Beam Pattern(s)

5000 (K)

Forward Lighting - Trapezoid



#### **APPLICATIONS**























LED Work Light - Model 840 XD

# **ACCESSORIES**



Part Number 8200101

Stainless Steel Mounting Kit for Work Lights & Marine Lights



LED Work Light - Model 840 XD

## **RELATED PRODUCTS**



Part Number 1300001

12-24V LED Work Light with Flood Beam Pattern



12-24V LED Work Light with Trapezoid Beam Pattern

Part Number 1300011



12-24V LED Work Light with Spot Beam Pattern



12-110V LED Work Light with Trapezoid Beam Pattern & Integrated AMP Connector

Part Number 1300041



12-110V LED Work Light with Flood Beam Pattern



12-110V LED Work Light with Spot Beam Pattern

Part Number 1300101



12-48V LED Work Light with Left Hand Vertical Flood Beam Pattern



12-48V LED Work Light with Right Hand Vertical Flood Beam Pattern

Part Number 1300311