PRODUCT INFORMATION

Description 12V DOT LED High & Low Beam

Headlights with Carbon Fiber Bezel - 2

Light Kit

 Height
 176.53 mm / 6.95 in

 Width
 176.53 mm / 6.95 in

 Depth
 99.82 mm / 3.93 in

Shape Round

Outer Lens Material Polycarbonate

Outer Lens Color Clear

Housing Material Die-Cast Aluminum

Housing Color Gray

Bezel ColorBlack Carbon Fiber

Retrofits 7" round headlights or 2D1 PAR56

Minimum Operating -40 °C / -40 °F

Temperature

Maximum Operating 65 °C / 149 °F

Temperature

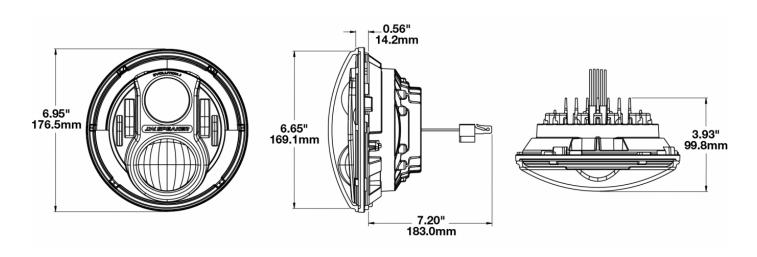
Connector or WiringH13 Delphi 15326813Product Weight2.31 lbs / 1.05 kgsShipping Weight6.55 lbs / 2.97 kgs







PRODUCT DIMENSIONS



ELECTRICAL SPECIFICATIONS

Input Voltage12V DCOperating Voltage9-16V DC

Transient Spike Protection 150V Peak @ 1 HZ-100 Pulses

Black WireGroundWhite WireHigh BeamYellow WireLow Beam

Current Draw 4.20A @ 12V DC (High Beam) 2.00A @ 12V DC (Low Beam)

REGULATORY STANDARDS COMPLIANCE









Buy America Standards FMVSS 108 Table XIX IEC IP67 Eco Friendly FMVSS 108 Table XVIII



PHOTOMETRIC SPECIFICATIONS

Raw Lumen Output 3,200 (High Beam); 1,770 (Low

Beam)

Effective Lumen

Output

1,260 (High Beam); 750 (Low Beam)

Candela Output

71,500 (High Beam); 35,003 (Low

Beam 5000 K

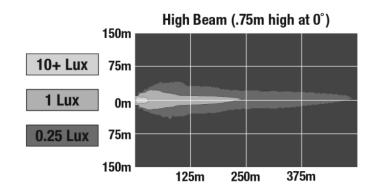
Nominal LED Color

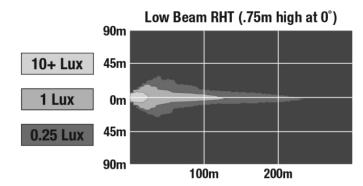
Temperature

Beam Pattern(s) Forward Lighting - High Beam

(DOT)

Forward Lighting - Low Beam (DOT)





APPLICATIONS





INSTALLATION & APPLICATION INFORMATION

The Model 8700 Evolution J2 Series is intended for use on 2007+ Jeep Wranglers & Jeep Wrangler Unlimited.

This series will fit 2017 Jeep JK models. However, it is only plug & play for the following models (identified with an X below). All others will need to be modified with a ring kit.

2017 Jeep Wrangler

Model	Halogen	LED Standard
Sport	х	
Sport S	Х	
Willys Wheeler	х	
Big Bear	х	
Freedom Edition	Х	
Sahara		х
75th Anniversary Edition		х
Rubicon		х
Smoky Mountain		х
Chief		х
Winter		х
Rubicon Hard Rock		х
Rubicon Recon		х



ADDITIONAL INFORMATION

This light has been updated with Dual Burn™ high beam optics.

This technology combines your high and low beam when turning on your high beam, providing the driver with both widespread visibility along with a powerful punch of light down the road.







STANDARD HIGH BEAM



DUAL BURN™ HIGH BEAM

RELATED PRODUCTS



Part Number 0554543 12V DOT LED High &

Low Beam Headlights with Black Bezel - 2 Light Kit