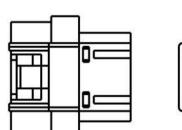

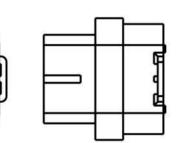


SHIELD —

	DESCRIPTION	COLOR	WIRE GAUGE	PIN #	
	SENSOR GROUND	BLACK/SHIELD	22	BI	_
	PEDAL TPS #2	BLUE	22	B2	
	FORCE MOTOR IA	YELLOW	18	B6	
	FORCE MOTOR IB	ORANGE	18	B7	
>	SENSOR +5V	RED	22	B8	
- 30	PEDAL TPS #1	YELLOW	22	B9	
	TB TPS #2	BROWN	22	B15	
	SENSOR GROUND	BLACK/SHIELD	22	BI6	
	TB TPS #I	WHITE	22	B21	<u> </u>
	SENSOR +5V	ORANGE	22	B22	
	BRAKE SWITCH	RED/WHITE	22	B24	







SHIELD 💛 Looking for dependable performance fuel system parts? Rely on Holley for quality and long-lasting products.

