Installation Instructions

In-Channel Wind Deflectors

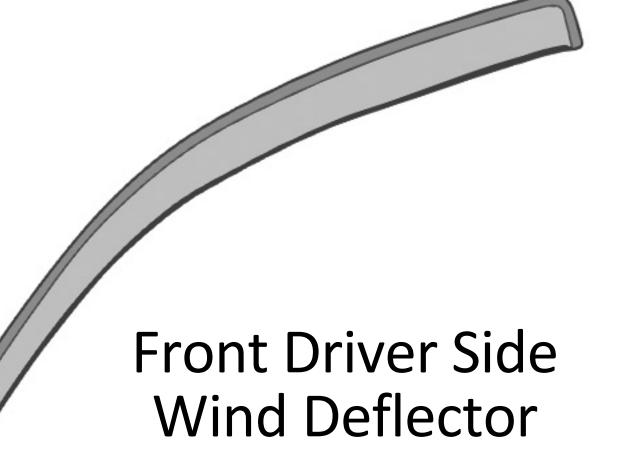
Safety Precautions



- WARNING Before driving, make sure your wind deflector is firmly attached to your vehicle.
- Avoid using automatic brush-style car washes.
- Avoid using any cleaning solvents.
- Regularly inspect all components for tightness.

2-Piece Kit Includes:

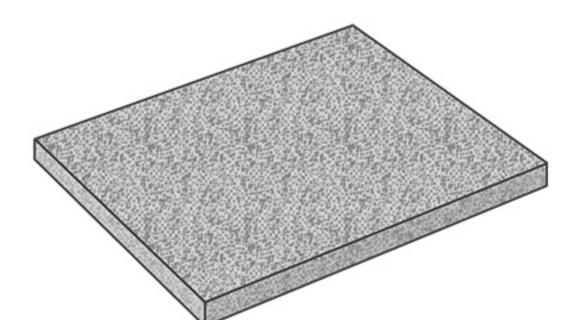
NOTE: Pictures below may differ from actual product.



Front Passenger Side Wind Deflector



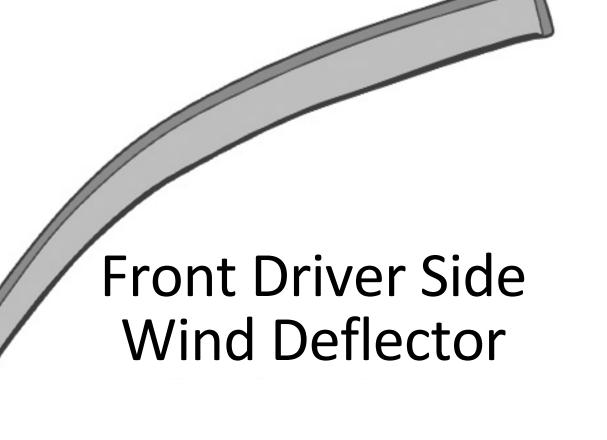
2 Alcohol Pads



Scotch Brite Pad

Rear Passenger

4-Piece Kit Includes:








4 Alcohol Pads



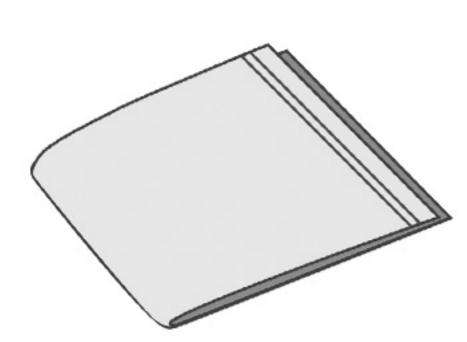
Wind Deflector Side Wind Deflector

Scotch Brite Pad

Necessary Tools



Car Wash Supplies



Clean Towel

Installation / Painting Preparation

