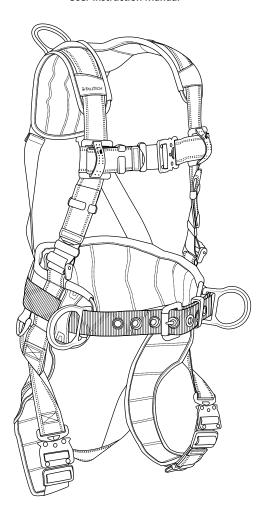


Full Body Harness

User Instruction Manual



This manual is intended to meet the Manufacturer's Instructions as required by the American National Standards Institute (ANSI) Z359 and Canadian Standards Association (CSA) Z259 and should be used as part of an employee training program as required by the Occupational Safety and Health Administration (OSHA).

Table of Contents

1.0	Warnings and Important Information	3
2.0	Description	4
3.0	Application	4
4.0	System Requirements	5
5.0	Installation and Use	6
6.0	Maintenance, Service and Storage	9
7.0	Inspection	9
8.0	Labels	11
9.0	Definitions	12
	Appendix A	14
	Appendix B	15
	Annex A	22
	Annex B	76

For purposes of this manual, the FallTech® Full Body Harnesses in all iterations may be referred to collectively as the FallTech FBH, the Full Body Harness, the FBH, the harness, the equipment, the product, or the unit. Throughout this manual, ANSI Z359.0-2012 fall protection words, phases and terms are used. These terms are all formally defined in Section 9 of this manual.

1.0 Warnings and Important Information

⚠ WARNING

- Avoid moving machinery, thermal, electrical, and/or chemical hazards as contact may cause serious injury or death.
- Avoid swing falls.
- Follow the weight restrictions and recommendations in this manual.
- Remove from service any equipment subjected to fall arrest forces.
- Remove from service any equipment that fails inspection.
- Do not alter or intentionally misuse this equipment.
- Consult FallTech when using this equipment in combination with components or subsystems other than
 those described in this manual.
- Do not connect rebar hooks, large carabiners, or large snap hooks to the FBH dorsal D-rings as this may
 cause a roll-out condition and/or unintentional disengagement.
- · Avoid sharp and/or abrasive surfaces and edges.
- Use caution when performing arc welding. Arc flash from arc welding operations, including accidental arcs from electrical equipment, can damage equipment and are potentially fatal.
- Examine the work area. Be aware of the surroundings and workplace hazards that may impact safety, security, and the functioning of fall arrest systems and components.
- Hazards may include but not be limited to cable or debris tripping hazards, equipment failures, personnel
 mistakes, moving equipment such as carts, barrows, fork lifts, cranes, or dollies. Do not allow materials,
 tools, or equipment in transit to contact any part of the fall arrest system.
- Do not work under suspended loads.

⚠ IMPORTANT

This product is part of a personal fall arrest, restraint, work positioning, suspension, or rescue system. A Personal Fall Arrest System (PFAS) is typically composed of an anchorage and a Full Body Harness (FBH), with a connecting device, i.e., an Energy Absorbing Lanyard (EAL), or a Self-Retracting Device (SRD), attached to the dorsal D-ring of the FBH.

These instructions must be provided to the worker using this equipment. The worker must read and understand the manufacturer's instructions for each component or part of the complete system. Manufacturer's instructions must be followed for proper use, care, and maintenance of this product. These instructions must be retained and be kept available for the worker's reference at all times. Alterations or misuse of this product, or failure to follow instructions, may result in serious injury or death.

A Fall Protection Plan must be on file and available for review by all workers. It is the responsibility of the worker and the purchaser of this equipment to assure that users of this equipment are properly trained in its use, maintenance, and storage. Training must be repeated at regular intervals. Training must not subject the trainee to fall hazards.

Consult a doctor if there is reason to doubt your fitness to safely absorb the shock of a fall event. Age and fitness seriously affect a worker's ability to withstand falls. Pregnant women or minors must not use this equipment.

ANSI limits the weight of fall protection equipment users to a maximum of 310 lbs (140kg), CSA limits the weight of fall protection equipment users to a maximum of 350 lbs (160 kg). Products in this manual may have a rated capacity exceeding ANSI and CSA capacity limits. Heavy users experience more risk of severe injury or death due to falls because of increased fall arrest forces placed on the user's body. Also, the onset of suspension trauma after a fall even may be accelerated for heavy users.

The user of the equipment discussed in this manual must read and understand the entire manual before beginning work.

NOTE: For more information consult the ANSI Z359/CSA Z259 body of standards.

2.0 Description

This Full Body Harness (FBH) comprises the Body Wear component of your Personal Fall Arrest System (PFAS). This manual will discuss the various connection points with their specific application. When properly worn and utilized, a FallTech® FBH will allow the user to work safely and comfortably. A FBH is part of a PFAS requiring a properly rated anchorage and anchorage connector that uses a compatible connecting device appropriate for the fall protection application.

2.1 Maximum Harness Rating: The FallTech® FBHs are ANSI Z359.11, CSA Z259.10, and OSHA compliant. ANSI user capacity is 310 lbs.(140.6 kg) including clothing, tools, etc., CSA user capacity is 350 lbs.(160 kg) including clothing, tools, etc., and OSHA rated capacity is 425lbs (192.8 kg) including clothing, tools, etc.

FallTech® Full Body Harnesses are available in a wide variety of configurations to address the specific needs in most workplaces. The suitability of a Full Body Harness for a specific application is determined primarily by the type and location of the D-ring or D-rings on the FBH. See Figure 1 for a summary of the approved applications for each D-ring located on a FBH.

If you have questions about whether this product is suitable for your application, please consult a competent person or contact FallTech® for further advice.

	Figure 1 - Harness Connection Points					
CSA Class	I Δnnlication I Pictogram		Explanation			
Class A	Fall Arrest	-	The dorsal D-ring is the attachment point is located on the back of your full body harness (FBH). It is to be used for fall arrest or restraint only, connecting devices for these applications include Energy Absorbing Lanyards, Self-Retracting Lifelines, and Restraint lanyards.			
Class P	Work Positioning	*	Work positioning D-rings are located adjacent to each hip, the intended use is with a positioning lanyard when positioning on a vertical surface (e.g. tower applications, rebar tying, etc.). This system is a primary system and should always be used in conjunction with a fall arrest system.			
Class E	Rescue	*	Located on each shoulder of the FBH, these D-rings are intended for confined space entry and retrieval. They can also be used in other rescue applications where limited access is an issue.			
Class D	Decent	灸	May be located at the sternal position of the harness or have one or two D-rings located below the waist (e.g. bosun's chair).			
Class L	Ladder Climbing	N. P.	Harnesses with a sternal D-ring can be attached to a vertical ladder climbing system. The sternum location can be used in conjunction with a ladder climbing device which allows for no more than a 9-inch (22.5 cm) connection.			

3.0 Application

- **3.1 Purpose:** The FallTech® FBH is designed for use as a component in a PFAS, to provide a combination of worker mobility and fall protection as required for inspection work, general construction, maintenance work, oil production, confined space work, or any application where fall protection is required.
- 3.2 Personal Fall Arrest System: A PFAS is typically composed of an anchorage and a FBH, with an energy absorbing connecting device, i.e., an EAL, an SRD, or a Fall Arrester Connecting Subsystem (FACSS), attached to the dorsal D-ring of properly fitted and adjusted FBH. All uses and applications of a FBH with this equipment requires the FBH to be properly fitted and adjusted to the user. Failure to properly fit the FBH to the user could result in serious injury or death.

NOTE: PFAS components used in conjunction with this FBH should comply with ANSI Z359/CSA Z259 and applicable OSHA regulations.

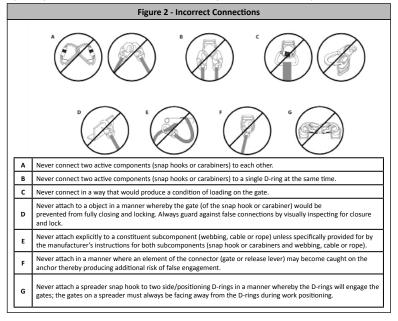
- **3.3 Application Limits:** Take action to avoid moving machinery, sharp edges, abrasive surfaces, and thermal, electrical and chemical hazards as contact may cause damage to fall protection equipment, or serious injury, or death.
- **3.4 Approved Applications:** Figure 1 is a summary of the approved applications for each D-ring location on the FBH. This list is not all-inclusive, but is intended to anticipate the most common applications in which this product may be used. If you have questions about whether this product is suitable for your particular application, please consult a competent person or contact FallTech®.

- **3.5 Restricted Applications:** Not all Full Body Harnesses are built alike, and each product has different features. There are some applications for which our products may not be ideally suited. Below are a few restrictions to consider before using your FallTech® Full Body Harness:
- **3.5.1 Harsh Chemical Environments:** Acids and other caustic chemicals may cause damage to this FBH, its components and other elements for your Personal Fall Arrest System (PFAS). Damage from chemical exposure can be difficult to detect and FallTech® recommends inspection before each use and frequent replacement. FallTech® does manufacture products which are suited to harsh environments. For additional details, please contact Customer Service or your local FallTech® sales representative.
- **3.5.2 Arborist Applications:** This product should never be used in arborist applications or tree trimming applications.
- **3.5.3 Welding:** FallTech® recommends the use of Aramid webbing FBH's (Kevlar® or Nomex®) for welding and other applications where the harness may be exposed to extremely high temperatures.
- **3.5.4 Heavyweight:** Most FallTech® FBH's are rated for a maximum capacity of 425 lbs (user, clothing, tools, and equipment), provided they are used in conjunction with other FallTech® EALs or FallTech® SRLs rated for a heavyweight user. Be sure to check the product label for the capacity of your specific FallTech® product.
- **3.5.5 Extended Free Falls:** FallTech® FBH's are rated for a maximum free fall of 6 feet. FallTech® FBH's may be used in applications where there may be exposure to free falls of up to 12 feet, provided that a properly rated FallTech® energy absorbing lanyard is used.

4.0 System Requirements

- **4.1 Capacity:** To maintain ANSI Z359 compliance, limit user weight to a range of 130-310 lbs. (59-140 kg), including clothing, tools, etc. To maintain CSA Z259 compliance, limit user weight to a range of 120-350 lbs. (54-160 kg), including clothing, tools, etc.
- **4.2 Compatibility of Connectors:** Connectors are considered to be compatible with connecting elements when they have been designed to work together in such a way that their sizes and shapes do not cause their gate mechanisms to open inadvertently regardless of how they become oriented. Connectors must be compatible with the anchorage or other system components. Do not use equipment that is not compatible. Non-compatible connectors may unintentionally disengage, see Figure 2 for some examples of incorrect connections.

Equipment is designed for use with approved components and subsystems only. Substitutions or replacements made with non-ANSI Z359 or CSA Z259 compliant components or subsystems may jeopardize compatibility of equipment and may affect the safety and reliability of the complete system. Ensure a competent persons assess the compatibility between the connectors if non-FallTech components are used for fall protection.



- 4.3 Making Connections: Only use self-locking connectors with this equipment. Only use connectors that are suitable to each application. Ensure all connections are compatible in size, shape, and strength. Do not use equipment that is not compatible. Visually ensure all connectors are fully closed and locked. Connectors (snap hooks, rebar hooks, and carabiners) are designed for use only as specified in each product's user instruction manual.
- **4.4 Personal Fall Arrest System Anchorage Strength:** An anchorage selected for PFAS application must have the strength to sustain a static load applied in the direction permitted by the PFAS of at least:
 - a. Two times the maximum arrest force permitted when the certification exists, or
 - b. 5,000 lbs (22 kN) in the absence of certification

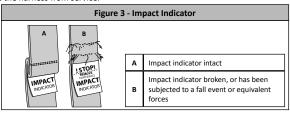
5.0 Installation and Use



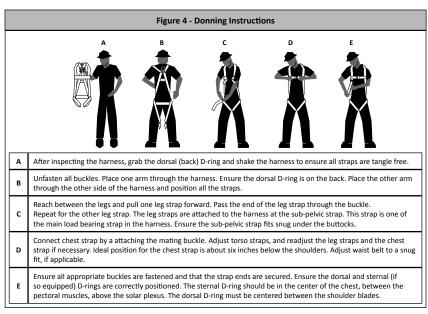
Do not alter or intentionally misuse this equipment. Consult FallTech when using this equipment in combination with components or subsystems other than those described in this manual. All components or subsystems used with the FBH discussed in this manual must be in compliance with ANSI Z359, CSA Z259, and/or OSHA.

Do not use rebar hooks, large carabiners, or large snap hooks to connect to the FBH dorsal D-rings or to any small diameter non-compatible anchor point as this may cause a roll-out condition and/or unintentional disengagement. Use caution. Take action to avoid sharp and/or abrasive surfaces and edges when possible.

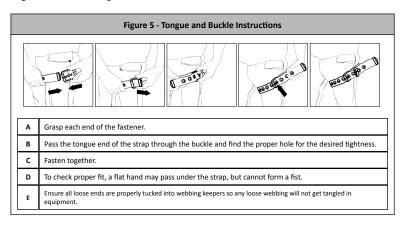
- **5.1. Plan the Personal Fall Arrest System (PFAS):** Examine the work area and take action to address hazards. Falls are a serious hazard when working at height. Training and equipment are the tools of fall hazard management. There are several closely related facets of fall hazard management with a PFAS;
 - Anchorage
 - Minimum Required Fall Clearance (MRFC)
 - Swing Fall and Expanded Work Zone
 - Overhead (above the FBH D-ring) Anchorage
 - Non-Overhead (below the FBH D-ring) Anchorage
 - Rescue Plan
- **5.2 Minimum Required Fall Clearance**: The MRFC is the minimum distance a user needs between himself and the nearest obstruction (or ground) below the walking/working surface to avoid serious injury or death in case of a fall event. The user of this equipment must determine the MRFC for units discussed in this manual to ensure adequate clearance exists. Connecting subsystems are Self-Retracting Lifelines (SRLs), Energy Absorbing Lanyards (EALs), and Fall Arresters. Refer to the user manuals to determine the specific MRFC for additional information. In addition to the fall clearance information of the connecting subsystem, the FBH will stretch during a fall event. FallTech® recommends using 1.5 ft (0.46m) to account for overall stretch and D-ring length added to the MFRC calculation. If a D-ring extension is being used, the length of the extender will need to be added to the overall fall clearance calculation.
- **5.3 Rescue Plan:** Rescue operations require specialized equipment that is beyond the scope of this manual. See ANSI Z359.4-2013 or CSA Z259.2.3-16.
- **5.4 Pre-Use Inspection:** FallTech requires that the following steps be taken during each inspection prior to use of this Full Body Harness.
 - Check the webbing for cuts, fraying, and signs of damage from excessive wear or abrasion. Also
 check for excessive dirt, grease, oil, paint, or other surface contamination or discoloring. If any
 of these conditions are discovered during the inspection, remove the FBH from service.
 - Check all stitch locations. Ensure that each stitch is intact with no loose, frayed, or torn threads. If any of the stitch locations shows signs of damage or excessive wear, remove the harness from service.
 - 3. Look for signs that the harness has been exposed to fall arrest forces. Every FallTech FBH has two load-indicating safety pleats with labels stitched on the back torso straps, below the back D-ring. If these stitched pleats are torn or if the warning is exposed on the safety tabs, remove the harness from service. See Figure 3.
 - Ensure that the labeling is present and legible. If the labels and warnings are missing or illegible, remove the harness from service.



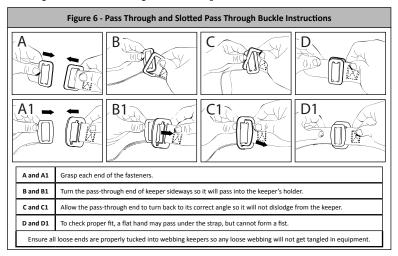
- 5. Inspect all metal hardware (D-rings, buckles, adjusters, grommets, etc.). Look for hardware that is bent, cracked, or deformed. Look for sharp edges and burrs. Also, check for signs of corrosion. Ensure that none of the metal hardware has an excessive build-up of dirt, grease, oil, paint, or any other substance or contaminant. If any of these conditions exist, remove the FBH from service.
- 6. Check the buckles and adjusters for proper function. Ensure that all buckles can be easily and securely fastened and that all adjusters can be operated allowing the webbing to pass through when loosened, and to be held tight when under tension. If the buckles and/or adjusters do not pass inspection, remove the FBH from service.
- 7. If the FBH fails to pass inspection on any of these points, or if there is any doubt as to whether it is in proper working order, remove the FBH from service.
- **5.5 Donning the Full Body Harness:** A Full Body Harness must be worn with all fasteners and adjusters connected and should be adjusted to fit the user snugly. Failure to properly don, wear, and adjust the FBH can result in severe injury or death in the event of a fall. To ensure proper donning and adjustment, follow the steps in Figure 4.



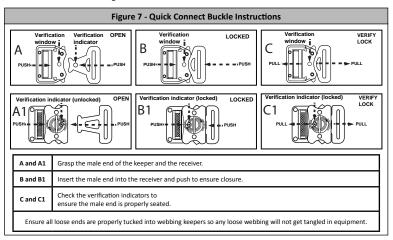
- 5.5.1 Buckles: FallTech® Full Body Harnesses uses different buckles for fastening different parts of the harness.
- 5.5.2 Tongue and Buckle: See Figure 5 for instructions.



5.5.3 Pass Through and Slotted Pass Through Buckles: See Figure 6 for instructions.



5.5.4 Quick Connect Buckles: See Figure 7 for instructions.



- **5.5.5 Confirmation of Proper Fit:** Confirm torso length adjustment so the shoulder straps are not applying unnecessary pressure on the shoulders. Worker should be able to move around freely without the harness causing restriction in movement.
 - Chest strap is six inches below the throat
 - Torso length adjustment does not apply unnecessary pressure on the shoulders or allows leg straps to sag
 - Dorsal D-ring is in between the shoulder blades
 - Leg straps tightened to allow no more than a flat hand to pass through

6.0 Maintenance, Service, and Storage

6.1 Maintenance: Clean the FBH with water and mild detergent if necessary. Do not allow excessive build-up of dirt, paint, or other agents that may cause damage or hardening of the web fibers on any webbing. Hardening of the fibers of the web from external elements may result in a loss of strength or alter the properties of the web in a manner that could cause the FBH to fail or to perform incorrectly.

6.2 Proper Care:

- Keeping the FBH clean and free of contaminants will greatly increase the service life.
- Mold and mildew due to damp storage will reduce the service life.
- Use a damp rag and a mild soap and water solution to clean the hardware on this FBH (D-rings, buckles, adjusters, etc.). Wipe the hardware dry with a clean soft cloth.
- DO NOT use heat to dry.
- DO NOT use any solvents or petroleum products to clean this FBH.
- DO NOT attempt to repair or modify this FBH or any of its components. Such attempts will void the
 warranty and may result in serious injury or death.
- **6.3 Storage:** Hang to store, out of direct sunlight. Avoid exposure to chemical agents and vapors, airborne debris, and water ingress. Store units tagged as "UNUSABLE" in a clearly marked area to prevent inadvertent use. Inspect any unit that has been stored for an extended time in accordance with the procedures detailed in Section 7.

7.0 Inspection

- **7.1 Pre-Use Inspection:** Please review the Pre-Use Inspection guidelines in Section 5.4 for inspection requirements.
- 7.2 Inspection Frequency: FallTech requires all fall protection equipment to be inspected by a competent person other than the user at least once each year or more frequently if the conditions exist. FallTech strongly recommends that a competent person conducts a hazard assessment of the environment and determines the length of the inspection intervals due to the site conditions. The competent person inspection shall be recorded on an inspection log, including all deficiencies. This inspection should also be used as an opportunity to train any authorized persons with respect to deficiencies that they have failed to observe on their daily inspections.

	Inspection and Revalidation						
Type of Use	Application Examples	Example Conditions of Use	Worker Inspection Frequency	Competent Person Inspection Frequency			
Infrequent to Light Use	Rescue and confined space, factory maintenance	Good storage conditions, indoor or infrequent outdoor use, room temperature, clean environments	Before each use	Annually			
Moderate to Heavy Use	Transportation, residential construction, utilities, warehouse	Fair storage conditions, indoor and extended outdoor use, all temperatures, clean or dusty environments	Before each use	Semi-annually to annually			
Severe to Continuous Use	Commercial construction, oil and gas, mining, foundry	Harsh storage conditions, prolonged or continuous outdoor use, all temperatures, dirty environments	Before each use	Quarterly to semi-annually			

- **7.3 Life Span:** The Service Life is determined through a thorough inspection. Whenever the FBH fails to pass the inspection as outlined in this manual it should be removed from service.
- **7.3.1 Service Life:** FallTech does not issue a fixed service life for its products. A product may be used indefinitely as long as it passes both the pre-use inspection and the competent person inspections described above. If the product fails inspection, it should be removed from service.
- **7.4 Inspection Results:** If an inspection reveals defects in or damage to the equipment, inadequate maintenance or activated fall force indicators, mark as "UNUSABLE" and remove the equipment from service.

7.5 Inspection Document: Record inspection results on the Inspection Record provided on the following page, or on a similar document.

Inspection Record							
Model #:		Serial #:		Date of Manufacture:			
INSPECTION DATE	INSPECTOR	COMMENTS	PASS/ FAIL	CORRECTIVE ACTION NEEDED	APPROVED BY		

8.0 Labels

The labels must be present and legible.



412-01613 Rev A

DO SO MAY RESULT IN SERIOUS INJURY OR DEATH DOSO MAY RESULT IN SERIOUS INJURY OR DEATH. INSPECT BEFORE EACH USE. SEE INSTRUCTIONS FOR INSPECTION PROCEDURES AND FOR RESTRICTIONS ON USE AND COMPATIBILITY. VEA EL MANUAL DE INSTRUCCIONES DE ADVERTENCIAS DE USO. VOIR LE MANUEL DE GARDE D'UTILISATION.

AVERTISSEMENT!

L'UTILISATEUR DOIT LIRE ET COMPRENDRE LES INSTRUCTIONS FOURNIES AVEC CE PRODUIT LORS DE L'EXPEDITION. NE PAS LE FAIRE PEUT CAUSER DES BLESSURES SERIEUSES OU LA MORT. VOIR LES INSTRUCTIONS POUR LA COMPATIBILITÉ ET LITILISER LES RESTRICTIONS ET LES PROCEDURES D'INSPECTION.

> ANSI Z359.11-2014 ANSI Z359 Recognizes the use of this harness only within the capacity range of: 130-310 lbs.



MARK OR PUNCH ON DATE GRID: A) INITIAL IN-SERVICE DATE B) DATE OF PASSED INSPECTION Initials: MARQUER OU POINCONNER SUR LA GRILLE DES DATES: Date: A) DATE DE MISE EN SERVICE INITIALE B) DATE D'INSPECTION REUSSIE

> INSPECTIONI INSPECT THIS PRODUCT BEFORE EACH USE. SEMI-ANNUAL INSPECTION BY A COMPETENT PERSON IS REQUIRED. DO NOT USE IF INSPECTION REVEALS UNSAFE OR DEFECTIVE CONDITIONS. REMOVE THE PRODUCT FROM SERVICE IMMEDIATELY IF IT HAS BEEN SUBJECTED TO FALL ARREST FORCES. SEE THE USER INSTRUCTION MANUAL FOR COMPLETE INSPECTION PROCEDURES.

> > 412-00409 Rev A

INSPECTION! - INSPECTER CE PRODUIT AVANT CHAQUE UTILISATION. UNE INSPECTION SEMI-ANNUELLE PAR UNE PERSONNE COMPETENTE EST REQUISE. NE PAS UTILISER SI L'INSPECTION REVELE UNE CONDITION NON SECURITAIRE OU DEFECTUEUSE. METTRE IMMEDIATEMENT LE PRODUIT HORS SERVICE SIL A ETE SOUMIS AUS FORCES D'UN ARRET DE CHUTE. VOIR LE MANUEL D'INSTRUCTIONS DE L'UTILISATEUR POUR L'INTEGRALITE DES PROCEDURES D'INSPECTION.

9.0 Definitions

The following are general definitions of fall protection terms as defined by ANSI Z359.0-2012.

Anchorage -A secure connecting point or a terminating component of a fall protection system or rescue system capable of safely supporting the impact forces applied by a fall protection system or anchorage subsystem.

Anchorage Connector - A component or subsystem that functions as an interface between the anchorage and a fall protection, work positioning, rope access or rescue system for the purpose of coupling the system to the anchorage.

Arrest Distance - The total vertical distance required to arrest a fall. The arrest distance includes the deceleration distance and activation distance

Authorized Person – A person assigned by the employer to perform duties at a location where the person will be exposed to a fall hazard.

Available Clearance - The distance from a reference point, such as the working platform, to the nearest obstruction that an authorized person might contact during a fall which, if struck, could cause injury.

Capacity - The maximum weight that a component, system or subsystem is designed to hold.

Certification - The act of attesting in writing that the criteria established by these standards or some other designated standard have been met.

Certified Anchorage - An anchorage for fall arrest, positioning, restraint or rescue systems that a qualified person certifies to be capable of supporting the potential fall forces that could be encountered during a fall.

Clearance - The distance from a specified reference point, such as the working platform or anchorage of a fall arrest system, to the lower level that a worker might encounter during a fall.

Clearance Requirement - The distance below an authorized person that must remain clear of obstructions in order to ensure that the authorized person does not make contact with any objects that would cause injury in the event of a fall.

Competent Person - An individual designated by the employer to be responsible for the immediate supervision, implementation and monitoring of the employer's managed fall protection program who, through training and knowledge, is capable of identifying, evaluating and addressing existing and potential fall hazards, and who has the employer's authority to take prompt corrective action with regard to such hazards.

Component - An element or integral assembly of interconnected elements intended to perform one function in the system.

Confined Space - OSHA defines a Confined Space as:

- Is large enough for an employee to enter fully and perform assigned work;
- Is not designed for continuous occupancy by the employee; and
- Has a limited or restricted means of entry or exit.

Connecting Subsystem - An assembly, including the necessary connectors, comprised of all components, subsystems, or both, between the anchorage or anchorage connector and the harness attachment point.

Connector - A component or element that is used to couple parts of the system together.

Deceleration Distance - The vertical distance between the user's fall arrest attachment at the onset of fall arrest forces during a fall, and after the fall arrest attachment comes to a complete stop.

Energy (Shock) Absorber - A component whose primary function is to dissipate energy and limit deceleration forces which the system imposes on the body during fall arrest.

Fall Arrest - The action or event of stopping a free fall or the instant where the downward free fall has been stopped.

Fall Hazard - Any location where a person is exposed to a potential free fall.

Free Fall -The act of falling before a fall protection system begins to apply forces to arrest the fall.

Free Fall Distance - The vertical distance traveled during a fall, measured from the onset of a fall from a walking working surface to the point at which the fall protection system begins to arrest the fall.

Harness, Full Body - A body support designed to contain the torso and distribute the fall arrest forces over at least the upper thighs, pelvis, chest and shoulders.

Horizontal Lifeline – A component of a horizontal lifeline subsystem, consisting of a flexible line with connectors or other coupling means at both ends for securing it horizontally between two anchorages or anchorage connectors.

Horizontal Lifeline Subsystem – An assembly, including the necessary connectors, comprised of a horizontal lifeline component and, optionally, of: a) An energy absorbing component or, b) A lifeline tensioner component, or both. This subsystem is normally attached at each end to an anchorage or anchorage connector. The end anchorages have the same elevation.

Lanyard - A component consisting of a flexible rope, wire rope or strap, which typically has a connector at each end for connecting to the body support and to a fall arrester, energy absorber, anchorage connector or anchorage.

Lanyard Connecting Subsystem - An assembly, including the necessary connectors, comprised of a lanyard only, or a lanyard and energy absorber.

Personal Fall Arrest System (PFAS) - An assembly of components and subsystems used to arrest a person in a free fall

Positioning - The act of supporting the body with a positioning system for the purpose of working with hands free.

Positioning Lanyard - A lanyard used to transfer forces from a body support to an anchorage or anchorage connector in a positioning system.

Qualified Person - A person with a recognized degree or professional certificate and with extensive knowledge, training and experience in the fall protection and rescue field who is capable of designing, analyzing, evaluating and specifying fall protection and rescue systems.

Self-Retracting Device (SRD) - A device that contains a drum wound line that automatically locks at the onset of a fall to arrest the user, but that pays out from and automatically retracts onto the drum during normal movement of the person to whom the line is attached.

Snaphook - A connector comprised of a hook-shaped body with a normally closed gate or similar arrangement that may be opened to permit the hook to receive an object and, when released, automatically closes to retain the object.

Swing Fall - A pendulum-like motion that occurs during and/or after a vertical fall. A swing fall results when an authorized person begins a fall from a position that is located horizontally away from a fixed anchorage.

	Acronyms for Fall Protection and Fall Arrest						
ACTD Activation Distance		HLL	Horizontal Lifeline				
AD	Arrest Distance	MAF	Maximum Arrest Force				
css	Connecting Subsystem	mm	Millimeter				
DD	Deceleration Distance	PFAS	Personal Fall Arrest System				
DDV	Deceleration Device	PPE	Personal Protective Equipment				
FACSS	Fall Arrestor Connecting Subsystem	SRD	Self-Retracting Device				
FAS	Fall Arrest System	TFD	Total Fall Distance				
FBH	Full Body Harness	VLL	Vertical Lifeline				
FF	Free Fall	VLLSS	Vertical Lifeline Subsystem				
FFD Free Fall Distance		WPS	Work Positioning System				
	Other Acronyms for	Fall Protec	tion and Fall Arrest				
RGLS	Rope Grab Lanyard Set	ANSI	American National Standards Institute				
EAL	Energy Absorbing Lanyard	CSA	Canadian Standards Association				
SAL	Shock Absorbing Lanyard	OSHA	Occupational Safety and Health Administration				
cm	Centimeters	ASTM	American Society for Testing and Materials				
kN	Kilo-newtons	lbs	Pounds (Weight)				
RPA	Rebar Positioning Assembly	TPA	Tower Positioning Assembly				

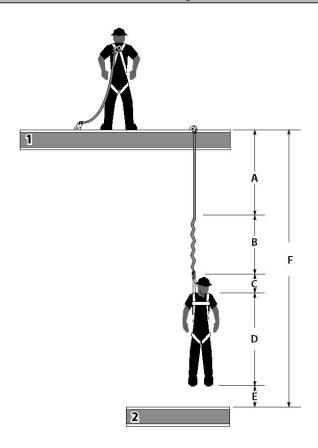
APPENDIX A

Table 1A: Specifications for FallTech Full Body Harnesses						
ltem#	Material Specifications	Capacity and Standards				
	Webbing:	Single User Capacity:				
	· ·	ANSI User Capacity:				
	Polyester Coated Polyester	ANSI Z359.11-2014				
	Nylon Nomex Kevlar 22.2 kN (5,000 lbs) Min	59 to 140.6 kg Max (130 to 310 lbs Max) (combined weight of user, tools, clothing, etc.)				
		OSHA User Capacity:				
See Annex B for all Full Body Harness	Connecting Elements: Plated Alloy Steel	OSHA 1926.502 OSHA 1910.66				
Part Numbers and Applicable Standards	Aluminum Alloy Insulated Alloy Steel Overmold 22.2 kN (5,000 lbs) Min	icable Standards Insulated Alloy Steel Overmold	59 to 192.8 kg Max (130 to 425 lbs Max) (combined weight of user, tools, clothing, etc.)			
	Adjusters/Buckles:	CSA User Capacity:				
	Plated Alloy Steel	CSA Z259.10-2012				
	Aluminum Alloy Insulated Alloy Steel Overmold 15 kN (3,375 lbs) Min	54.4 to 158.8 kg Max (120 to 350 lbs Max) (combined weight of user, tools, clothing, etc.)				

Figure 1 - Minimum Clear Fall Requirement: 6 ft Energy Absorbing Lanyard Measured from Overhead Anchorage Connector

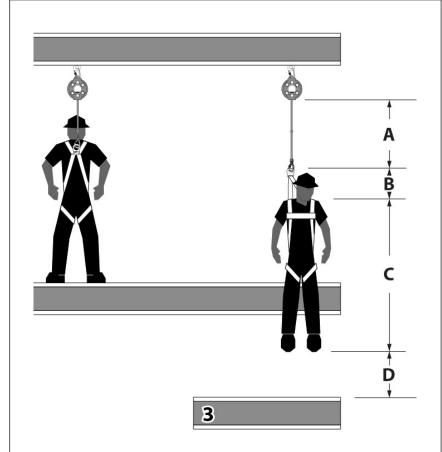
А	A 6 ft (1.8 m) Criginal working length before a fall event occurs/before activation of energy absort				
В	4 ft (1.2 m)	Elongation/Deceleration Distance Maximum allowable amount of elongation that may payout from the energy absorber upon activation during a fall event			
		Harness Stretch and Dorsal D-Ring Shift Combined amount of harness webbing elongation and dorsal back D-ring up-shift during entire fall event			
D	5 ft (1.5 m)	Height of Dorsal D-ring Typical average height of the dorsal D-Ring on a user's full body harness measured from the walking/working surface up			
E	1½ ft (0.5 m)	Safety Factor Added length to account for other factors such as an improperly adjusted harness, actual worker height or worker weight			
F 18 ft (5.5 m) Total Minimum Clear Fall Distance Required					
	Overhead Anchorage 2. Walking/Working Surface Nearest Lower Level or Obstruction				

Figure 2 - Minimum Clear Fall Requirement: 12 ft Energy Absorbing Lanyard Measured from Foot Level Anchorage Connector



А	6 ft (1.8 m)	Length of Energy Absorbing Lanyard Original working length before a fall event occurs/before activation of energy absorber			
В	5 ft (1.5 m)	Elongation/Deceleration Distance Maximum allowable amount of elongation that may payout from the energy absorber upon activation during a fall event			
С	1 ½ ft (0.5 m)	Harness Stretch and Dorsal D-Ring Shift Combined amount of harness webbing elongation and dorsal back D-ring up-shift during entire fall event			
D	5 ft (1.5 m)	Height of Dorsal D-ring Typical average height of the dorsal D-Ring on a user's full body harness measured from the walking/working surface up			
E	1 ½ ft (0.5 m)	Safety Factor Added length to account for other factors such as an improperly adjusted harness, actual worker height or worker weight			
F 19 ft (5.8 m) Total Minimum Clear Fall Distance Required					
	Walking/Working Surface 2. Nearest Lower Level or Obstruction				

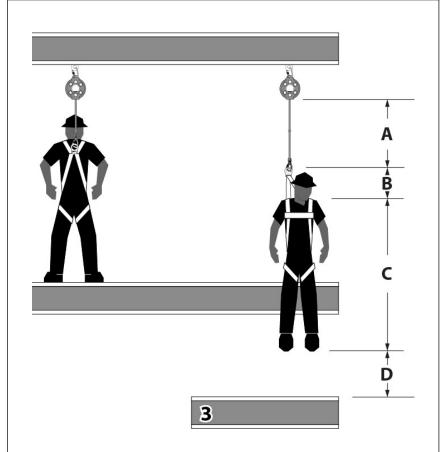
Figure 3 - Minimum Clear Fall Requirement: ANSI Class A Self Retracting Lanyard



A	2 ft (0.6 m)	Activation/Deceleration Distance Maximum allowable length of cable or web that may payout from the SRD once deceleration of the user has begun and after a fall event occurs
B 1½ ft (0.5 m) Combined amount of harness we entire fall event C 5 ft Height of Dorsal D-Ring Typical average height of the dors		Harness Stretch and Dorsal D-Ring Shift Combined amount of harness webbing elongation and dorsal D-ring up-shift during entire fall event
		Height of Dorsal D-Ring Typical average height of the dorsal D-ring on a user's full body harness measured from the walking/working surface up
D	1 ½ ft (0.5 m)	Safety Factor Added length to account for other factors such as an improperly adjusted harness, actual worker height or worker weight
E	10 ft (3.1 m)	Total Minimum Clear Fall Distance Required

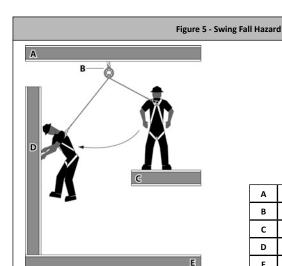
1. Overhead Anchorage 2. Walking/Working Surface 3. Nearest Lower Level or Obstruction

Figure 4 - Minimum Clear Fall Requirement: ANSI Class B Self Retracting Lanyard

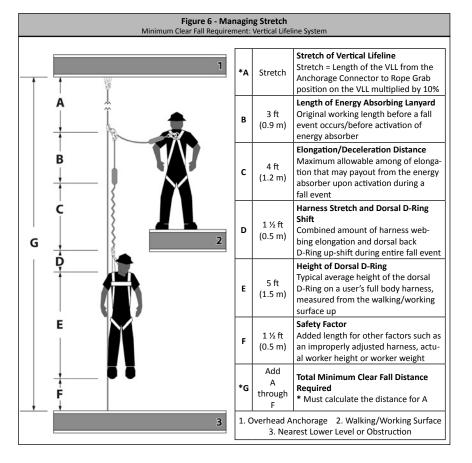


	Α	4 ½ ft (1.4 m)	Activation/Deceleration Distance Maximum allowable length of cable or web that may payout from the SRD once deceleration of the user has begun and after a fall event occurs
С		1 ½ ft (0.5 m)	Harness Stretch and Dorsal D-Ring Shift Combined amount of harness webbing elongation and dorsal D-ring up-shift during entire fall event
		5 ft (1.5 m)	Height of Dorsal D-Ring Typical average height of the dorsal D-ring on a user's full body harness measured from the walking/working surface up
	D	1½ ft (0.5 m)	Safety Factor Added length to account for other factors such as an improperly adjusted harness, actual worker height or worker weight
E 12 ½ ft (3.9 m) Total Minimum Clear Fall Distance Required			Total Minimum Clear Fall Distance Required
1			

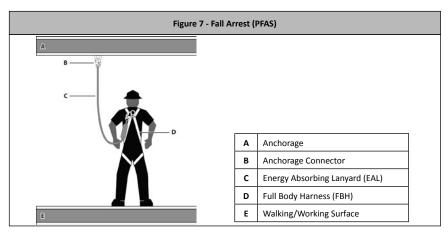
1. Overhead Anchorage 2. Walking/Working Surface 3. Nearest Lower Level or Obstruction

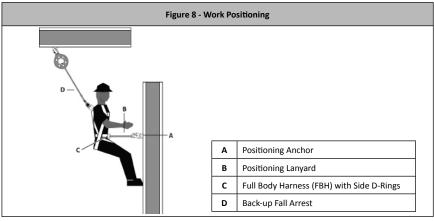


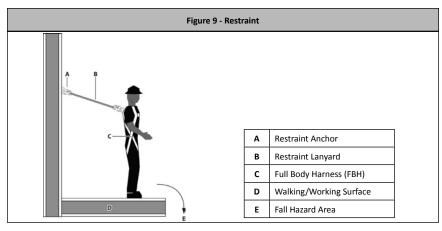
Α	Anchorage		
B 6' Single-leg Self-Retracting Device			
С	Walking/Working Surface		
D Swing Fall Impact After Fall Event			
E	Next Lower Level or Obstruction		

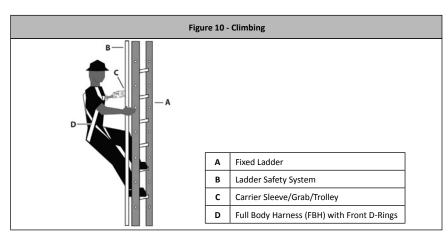


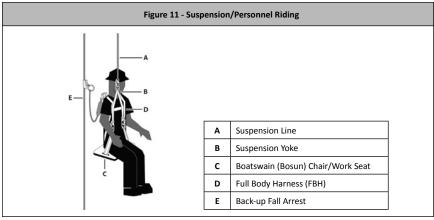
Common Fall Protection Applications

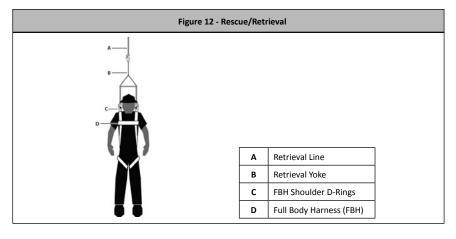












Annex A

ANSI/ASSE Z359 Requirements for Proper Use and Maintenance of Full Body Harnesses

Note: These are general requirements and information provided by ANSI/ASSE Z359, the manufacturer of this equipment may impose more stringent restrictions on the use of the products they manufacture, see the manufacturer's instructions.

- It is essential that the users of this type of equipment receive proper training and instruction, including detailed
 procedures for the safe use of such equipment in their work application. ANSI/ASSE 2359.2, Minimum Requirements
 for a Comprehensive Managed Fall Protection Program, establishes guidelines and requirements for an employer's
 managed fall protection program, including policies, duties and training; fall protection procedures; eliminating and
 controlling fall hazards; rescue procedures; incident investigations; and evaluating program effectiveness.
- Correct fit of a Full Body Harness is essential to proper performance. Users must be trained to select the size and maintain the fit of their Full Body Harness.
- 3. Users must follow manufacturer's instructions for proper fit and sizing, paying particular attention to ensure that buckles are connected and aligned correctly, leg straps and shoulder straps are kept snug at all times, chest straps are located in the middle chest area and leg straps are positioned and snug to avoid contact with the genitalia should a fall occur.
- Full Body Harnesses which meet ANSI/ASSE Z359.11 are intended to be used with other components of a Personal Fall Arrest system that limit maximum arrest forces to 1800 pounds (8 kn) or less.
- 5. Suspension intolerance, also called suspension trauma or orthostatic intolerance, is a serious condition that can be controlled with good harness design, prompt rescue and post fall suspension relief devices. A conscious user may deploy a suspension relief device allowing the user to remove tension from around the legs, freeing blood flow, which can delay the onset of suspension intolerance. An attachment element extender is not intended to be attached directly to an anchorage or anchorage connector for fall arrest. An energy absorber must be used to limit maximum arrest forces to 1800 pounds (8kn). The length of the attachment element extender may affect free fall distances and free fall clearance calculations.
- 6. Full Body Harness (FBH) Stretch, the amount the FBH component of a personal fall arrest system will stretch and deform during a fall, can contribute to the overall elongation of the system in stopping a fall. It is important to include the increase in fall distance created by FBH Stretch, as well as the FBH connector length, the settling of the user's body in the FBH and all other contributing factors when calculating total clearance required for a particular fall arrest system.
- 7. When not in use, unused lanyard legs that are still attached to a Full Body Harness D-ring should not be attached to a work positioning element or any other structural element on the Full Body Harness unless deemed acceptable by the competent person and manufacturer of the lanyard. This is especially important when using some types of "Y" style lanyards, as some load may be transmitted to the user through the unused lanyard leg if it is not able to release from the harness. The lanyard parking attachment is generally located in the sternal area to help reduce tripping and entanglement hazards.
- Loose ends of straps can get caught in machinery or cause accidental disengagement of an adjuster. All Full Body
 Harnesses shall include keepers or other components which serve to control the loose ends of straps.
- Due to the nature of soft loop connections, it is recommended that soft loop attachments only be used to connect with other soft loops or carabiners. Snaphooks should not be used unless approved for the application by the manufacturer.

Sections 10-16 provide additional information concerning the location and use of various attachments that may be provided on this FBH.

- 10. Dorsal The dorsal attachment element shall be used as the primary fall arrest attachment, unless the application allows the use of an alternate attachment. The dorsal attachment may also be used for travel restraint or rescue. When supported by the dorsal attachment during a fall, the design of the Full Body Harness shall direct load through the shoulder straps supporting the user, and around the thighs. Supporting the user, post fall, by the dorsal attachment will result in an upright body position with a slight lean to the front with some slight pressure to the lower chest. Considerations should be made when choosing a sliding versus fixed dorsal attachment element. Sliding dorsal attachments are generally easier to adjust to different user sizes, and allow a more vertical rest position post fall, but can increase FBH Stretch.
- 11. Sternal – The sternal attachment may be used as an alternative fall arrest attachment in applications where the dorsal attachment is determined to be inappropriate by a competent person, and where there is no chance to fall in a direction other than feet first. Accepted practical uses for a sternal attachment include, but are not limited to, ladder climbing with a guided type fall arrester, ladder climbing with an overhead self-retracting lifeline for fall arrest, work positioning and rope access. The sternal attachment may also be used for travel restraint or rescue. When supported by the sternal attachment during a fall, the design of the Full Body Harness shall direct load through the shoulder straps supporting the user, and around the thighs. Supporting the user, post fall, by the sternal attachment will result in roughly a sitting or cradled body position with weight concentrated on the thighs, buttocks and lower back. Supporting the user during work positioning by this sternal attachment will result in an approximate upright body position. If the sternal attachment is used for fall arrest, the competent person evaluating the application should take measures to ensure that a fall can only occur feet first. This may include limiting the allowable free fall distance. It may be possible for a sternal attachment incorporated into an adjustable style chest strap to cause the chest strap to slide up and possibly choke the user during a fall, extraction, suspension, etc. The competent person should consider Full Body Harness models with a fixed sternal attachment for these applications. This may include limiting the allowable free fall distance. It may be possible for a sternal attachment incorporated

into an adjustable style chest strap to cause the chest strap to slide up and possibly choke the user during a fall, ex traction, suspension, etc. The competent person should consider Full Body Harness models with a fixed sternal attachment for these applications.

- 12. Frontal The frontal attachment serves as a ladder climbing connection for guided type fall arresters where there is no chance to fall in a direction other than feet first, or may be used for work positioning. Supporting the user, post fall or during work positioning, by the frontal attachment will result in a sitting body position, with the upper torso upright, with weight concentrated on the thighs and buttocks. When supported by the frontal attachment the design of the Full Body Harness shall direct load directly around the thighs and under the buttocks by means of the sub-pelvic strap. If the frontal attachment is used for fall arrest, the competent person evaluating the application should take measures to ensure that a fall can only occur feet first. This may include limiting the allowable free fall distance.
- 13. Shoulder The shoulder attachment elements shall be used as a pair, and are an acceptable attachment for rescue and entry/retrieval. The shoulder attachment elements shall not be used for fall arrest. It is recommended that the shoulder attachment elements be used in conjunction with a yoke which incorporates a spreader element to keep the Full Body Harness shoulder straps separate.
- 14. Waist, Rear The waist, rear attachment shall be used solely for travel restraint. The waist, rear attachment element shall not be used for fall arrest. Under no circumstances is it acceptable to use the waist, rear attachment for purposes other than travel restraint. The waist, rear attachment shall only be subjected to minimal loading through the waist of the user, and shall never be used to support the full weight of the user.
- 15. Hip The hip attachment elements shall be used as a pair, and shall be used solely for work positioning. The hip attachment elements shall not be used for fall arrest. Hip attachments are often used for work positioning by arborists, utility workers climbing poles and construction workers tying rebar and climbing on form walls. Users are cautioned against using the hip attachment elements (or any other rigid point on the Full Body Harness) to store the unused end of a fall arrest lanyard, as this may cause a tripping hazard, or, in the case multiple leg lanyards, could cause adverse loading to the Full Body Harness and the wearer through the unused portion of the lanyard.
- 16. Suspension Seat The suspension seat attachment elements shall be used as a pair, and shall be used solely for work positioning. The suspension seat attachment elements shall not be used for fall arrest. Suspension seat attachments are often used for prolonged work activities where the user is suspended, allowing the user to sit on the suspension seat formed between the two attachment elements. An example of this use would be window washers on large buildings.

User Inspection, Maintenance, and Storage of Equipment

Users of personal fall arrest systems shall, at a minimum, comply with all manufacturer instructions regarding the inspection, maintenance and storage of the equipment. The user's organization shall retain the manufacturer's instructions and make them readily available to all users. See ANSI/ASSE Z359.2, Minimum Requirements for a Comprehensive Managed Fall Protection Program, regarding user inspection, maintenance and storage of equipment.

- In addition to the inspection requirements set forth in the manufacturer's instructions, the equipment shall be
 inspected by the user before each use and, additionally, by a competent person, other than the user, at interval of
 no more than one year for:
 - · Absence or illegibility of markings.
 - Absence of any elements affecting the equipment form, fit or function.
 - Evidence of defects in, or damage to, hardware elements including cracks, sharp edges, deformation, corrosion, chemical attack, excessive heating, alteration and excessive wear.
 - Evidence of defects in or damage to strap or ropes including fraying, unsplicing, unlaying, kinking, knotting, roping, broken or pulled stitches, excessive elongation, chemical attack, excessive soiling, abrasion, alteration, needed or excessive lubrication, excessive aging and excessive wear.
- Inspection criteria for the equipment shall be set by the user's organization. Such criteria for the equipment shall equal or exceed the criteria established by this standard or the manufacturer's instructions, whichever is greater.
- When inspection reveals defects in, damage to, or inadequate maintenance of equipment, the equipment shall be
 permanently removed from service or undergo adequate corrective maintenance, by the original equipment
 manufacturer or their designate, before return to service.

Maintenance and Storage

- Maintenance and storage of equipment shall be conducted by the user's organization in accordance with the manufacturer's instructions. Unique issues, which may arise due to conditions of use, shall be addressed with the manufacturer.
- Equipment which is in need of, or scheduled for, maintenance shall be tagged as unusable and removed from service.
- Equipment shall be stored in a manner as to preclude damage from environmental factors such as temperature, light, UV, excessive moisture, oil, chemicals and their vapors or other degrading elements.

Annex B

Itama Number	ANCI Camalianas	CCA Commission	IAaaa Naaabaa	ANCI Camadianas	CCA Camadianas
7006	ANSI Compliance ANSI Z359.11-2014	CSA Compliance CSA Z259.10-2018	7010T	OSHA 1926.502	CSA Compliance
					CCA 7250 10 2010
7007	ANSI Z359.11-2014	CSA Z259.10-2018	7010XL	ANSI Z359.11-2014	
7008	ANSI Z359.11-2014	CSA 7259.10-2018	7010XXL	ANSI Z359.11-2014	CSA Z259.10-2018
7009	ANSI Z359.11-2014	CSA Z259.10-2018	70152X	ANSI Z359.11-2014	
7010	ANSI Z359.11-2014	CSA Z259.10-2018	70152X3XL	ANSI Z359.11-2014	001 7050 10 0010
7015	ANSI Z359.11-2014	CSA Z259.10-2018	70152X3XO	ANSI Z359.11-2014	
7016	ANSI Z359.11-2014	CSA Z259.10-2018	70153X	ANSI Z359.11-2014	
7017	ANSI Z359.11-2014	CSA Z259.10-2018	7015B	ANSI Z359.11-2014	
7018	ANSI Z359.11-2014	CSA Z259.10-2018	7015BX/2X	ANSI Z359.11-2014	
7021	ANSI Z359.11-2014	CSA Z259.10-2018	7015LXL	ANSI Z359.11-2014	
7023	ANSI Z359.11-2014	CSA Z259.10-2018	7015LXO	ANSI Z359.11-2014	
7027	ANSI Z359.11-2014	CSA Z259.10-2018	7015SML	ANSI Z359.11-2014	
7028	ANSI Z359.11-2014	CSA Z259.10-2018	7015SMO	ANSI Z359.11-2014	CSA Z259.10-2018
7029	ANSI Z359.11-2014	CSA Z259.10-2018	7015XL	ANSI Z359.11-2014	CSA Z259.10-2018
7037	ANSI Z359.11-2014	CSA Z259.10-2018	7015XS	ANSI Z359.11-2014	CSA Z259.10-2018
7039	ANSI Z359.11-2014	CSA Z259.10-2018	70162X3XL	ANSI Z359.11-2014	
7047	ANSI Z359.11-2014		70163X	ANSI Z359.11-2014	CSA Z259.10-2018
7049	OSHA 1926.502		7016B	ANSI Z359.11-2014	CSA Z259.10-2018
7051	OSHA 1926.502		7016B3X	ANSI Z359.11-2014	
8026	OSHA 1926.502		7016BDL/X	ANSI Z359.11-2014	
8076	ANSI Z359.11-2014		7016BDQ2X	ANSI Z359.11-2014	
8087	ANSI Z359.11-2014		7016BDQL/X	ANSI Z359.11-2014	
7006B	ANSI Z359.11-2014	CSA Z259.10-2018	7016BDQS/M	ANSI Z359.11-2014	
7006BQCS	ANSI Z359.11-2014		7016BDS/M	ANSI Z359.11-2014	
7006BX/2X	ANSI Z359.11-2014	CSA Z259.10-2018	7016BE2X	ANSI Z359.11-2014	
7006XL	ANSI Z359.11-2014	CSA Z259.10-2018	7016BEL/X	ANSI Z359.11-2014	
7006XXL	ANSI Z359.11-2014	CSA Z259.10-2018	7016BEQ2X	ANSI Z359.11-2014	
70073X	ANSI Z359.11-2014	CSA Z259.10-2018	7016BEQL/X	ANSI Z359.11-2014	
7007XL	ANSI Z359.11-2014	CSA Z259.10-2018	7016BEQS/M	ANSI Z359.11-2014	
7007XX	ANSI Z359.11-2014	CSA Z259.10-2018	7016BES/M	ANSI Z359.11-2014	
70083X	ANSI Z359.11-2014	CSA Z259.10-2018	7016BX/2X	ANSI Z359.11-2014	CSA Z259.10-2018
7008B	ANSI Z359.11-2014	CSA Z259.10-2018	7016BXS	ANSI Z359.11-2014	
7008B3X	ANSI Z359.11-2014	CSA Z259.10-2018	7016L	ANSI Z359.11-2014	
7008BHVD	ANSI Z359.11-2014		7016LX/2X	ANSI Z359.11-2014	
7008BHVD3X	ANSI Z359.11-2014		7016LXL	ANSI Z359.11-2014	CSA Z259.10-2018
7008BHVDX/2X	ANSI Z359.11-2014		7016PC	ANSI Z359.11-2014	
7008BHVDXS	ANSI Z359.11-2014		7016QC	ANSI Z359.11-2014	CSA Z259.10-2018
7008BX/2X	ANSI Z359.11-2014	CSA Z259.10-2018	7016QC3X	ANSI Z359.11-2014	CSA Z259.10-2018
7008BXS	ANSI Z359.11-2014	CSA Z259.10-2018	7016QCX/2X	ANSI Z359.11-2014	CSA Z259.10-2018
7008PC	ANSI Z359.11-2014		7016QCXS	ANSI Z359.11-2014	CSA Z259.10-2018
7008T	OSHA 1926.502		7016X/2X	ANSI Z359.11-2014	CSA Z259.10-2018
7008XL	ANSI Z359.11-2014	CSA Z259.10-2018	7016XLPC	ANSI Z359.11-2014	
7008XX	ANSI Z359.11-2014		7016XS	ANSI Z359.11-2014	CSA Z259.10-2018
70092X	ANSI Z359.11-2014		70172X	ANSI Z359.11-2014	
7009B	ANSI Z359.11-2014	CSA Z259.10-2018	70173X	ANSI Z359.11-2014	
7009BX/2X	ANSI Z359.11-2014	CSA Z259.10-2018	7017B	ANSI Z359.11-2014	
7009XL	ANSI Z359.11-2014	CSA Z259.10-2018	7017BX/2X	ANSI Z359.11-2014	
7010B	ANSI Z359.11-2014	CSA Z259.10-2018	7017SMFD	ANSI Z359.11-2014	CSA Z259 10-2018
7010BX/2X	ANSI Z359.11-2014	CSA Z259.10-2018	70173IVII B	ANSI Z359.11-2014	
7010BX/2X 7010E	ANSI Z359.11-2014	C3/(2233.10-2018	7017XL	ANSI Z359.11-2014	
\010E	AINSI 2359.11-2014		/01027	MINOI 2009.11-2014	WA 2239.10-2018

Item Number	ANSI Compliance	CSA Compliance		Item Number	ANSI Compliance	CSA Compliance
70182X3XL	ANSI Z359.11-2014	CSA Z259.10-2018		70232X	ANSI Z359.11-2014	CSA Z259.10-2018
70182X3XO	ANSI Z359.11-2014	CSA Z259.10-2018		70233X	ANSI Z359.11-2014	CSA Z259.10-2018
70183X	ANSI Z359.11-2014	CSA Z259.10-2018		70234X	ANSI Z359.11-2014	CSA Z259.10-2018
7018B	ANSI Z359.11-2014	CSA Z259.10-2018	ΙL	7023B	ANSI Z359.11-2014	CSA Z259.10-2018
7018BX/2X	ANSI Z359.11-2014	CSA Z259.10-2018	lL	7023B2X	ANSI Z359.11-2014	
7018LXL	ANSI Z359.11-2014	CSA Z259.10-2018		7023B3X	ANSI Z359.11-2014	
7018LXO	ANSI Z359.11-2014	CSA Z259.10-2018	ΙL	7023BFD2X	OSHA 1926.502	
7018SML	ANSI Z359.11-2014	CSA Z259.10-2018	IL	7023BFDL	OSHA 1926.502	
7018SMO	ANSI Z359.11-2014	CSA Z259.10-2018		7023BFDM	OSHA 1926.502	
7018XL	ANSI Z359.11-2014	CSA Z259.10-2018		7023BFDS	OSHA 1926.502	
7018XS	ANSI Z359.11-2014	CSA Z259.10-2018		7023BFDXL	OSHA 1926.502	
7019A	ANSI Z359.11-2014	CSA Z259.10-2018	lΓ	7023BL/X	ANSI Z359.11-2014	
7019AX/2X	ANSI Z359.11-2014	CSA Z259.10-2018	lГ	7023BQC	ANSI Z359.11-2014	CSA Z259.10-2018
7019B	ANSI Z359.11-2014	CSA Z259.10-2018	1 [7023BQCLXL	ANSI Z359.11-2014	CSA Z259.10-2018
7019BX/2X	ANSI Z359.11-2014	CSA Z259.10-2018		7023BQCSM	ANSI Z359.11-2014	CSA Z259.10-2018
70212XL	ANSI Z359.11-2014	CSA Z259.10-2018		7023BQCXL	ANSI Z359.11-2014	CSA Z259.10-2018
70213X	ANSI Z359.11-2014	CSA Z259.10-2018	1	7023BS/M	ANSI Z359.11-2014	
70214X	ANSI Z359.11-2014	CSA Z259.10-2018	1 [7023BXL	ANSI Z359.11-2014	CSA Z259.10-2018
7021B	ANSI Z359.11-2014	CSA Z259.10-2018		7023FD2X	ANSI Z359.11-2014	
7021B2X	ANSI Z359.11-2014	CSA Z259.10-2018		7023FDL	ANSI Z359.11-2014	
7021BCS	ANSI Z359.11-2014			7023FDM	ANSI Z359.11-2014	
7021BCS2X	ANSI Z359.11-2014		İŀ	7023FDS	ANSI Z359.11-2014	
7021BCSXL	ANSI Z359.11-2014		ĺľ	7023FDXL	ANSI Z359.11-2014	
7021BFD2X	OSHA 1926.502			7023QC	ANSI Z359.11-2014	CSA Z259.10-2018
7021BFDL	OSHA 1926.502			7023XL	ANSI Z359.11-2014	CSA Z259.10-2018
7021BFDM	OSHA 1926.502	CSA Z259.10-2018		7026B2L	ANSI Z359.11-2014	
7021BFDS	OSHA 1926.502		İŀ	7026B2M	ANSI Z359.11-2014	
7021BFDXL	OSHA 1926.502		1 [7026B2S	ANSI Z359.11-2014	
7021BFQC	ANSI Z359.11-2014			7026B2XL	ANSI Z359.11-2014	
7021BFQC2X	ANSI Z359.11-2014			7026BL	ANSI Z359.11-2014	CSA Z259.10-2018
7021BFQC3X	ANSI Z359.11-2014		İŀ	7026BM	ANSI Z359.11-2014	CSA Z259.10-2018
7021BFQCXL	ANSI Z359.11-2014		İŀ	7026BS	ANSI Z359.11-2014	CSA Z259.10-2018
7021BQC	ANSI Z359.11-2014	CSA Z259.10-2018	ĺľ	7026BXL	ANSI Z359.11-2014	CSA Z259.10-2018
7021BQC2X	ANSI Z359.11-2014	CSA Z259.10-2018		70272XL	ANSI Z359.11-2014	CSA Z259.10-2018
7021BQCXL	ANSI Z359.11-2014	CSA Z259.10-2018		70273X	ANSI Z359.11-2014	CSA Z259.10-2018
7021BXL	ANSI Z359.11-2014	CSA Z259.10-2018	ll	7027B	ANSI Z359.11-2014	CSA Z259.10-2018
7021FD2X	ANSI Z359.11-2014	CSA Z259.10-2018	İŀ	7027BXL	ANSI Z359.11-2014	CSA Z259.10-2018
7021FD3X	ANSI Z359.11-2014	CSA Z259.10-2018	1	7027XL	ANSI Z359.11-2014	CSA Z259.10-2018
7021FDL	ANSI Z359.11-2014	CSA Z259.10-2018	1	7028X/2X	ANSI Z359.11-2014	CSA Z259.10-2018
7021FDM	ANSI Z359.11-2014	CSA Z259.10-2018	1	70292X	ANSI Z359.11-2014	CSA Z259.10-2018
7021FDS	ANSI Z359.11-2014	CSA Z259.10-2018	İŀ	70293X	ANSI Z359.11-2014	CSA Z259.10-2018
7021FDXL	ANSI Z359.11-2014	CSA Z259.10-2018	1	7029B	ANSI Z359.11-2014	CSA Z259.10-2018
7021LX	ANSI Z359.11-2014		1	7029BXL	ANSI Z359.11-2014	CSA Z259.10-2018
7021QC	ANSI Z359.11-2014	CSA Z259.10-2018	1	7029XL	ANSI Z359.11-2014	CSA Z259.10-2018
7021QC2X3X	ANSI Z359.11-2014	CSA Z259.10-2018		7029XS	ANSI Z359.11-2014	CSA Z259.10-2018
7021QCFDM	ANSI Z359.11-2014	CSA Z259.10-2018		70343X	ANSI Z359.11-2014	CSA Z259.10-2018
7021QCXL	ANSI Z359.11-2014	CSA Z259.10-2018	1	7034L	ANSI Z359.11-2014	CSA Z259.10-2018
7021SM	ANSI Z359.11-2014		1	7034M	ANSI Z359.11-2014	CSA Z259.10-2018
70041//	44101 7050 44 0044	001 7050 10 0010	1 Ի	700.46	44101 7070 44 0044	001 7050 10 0010

7034S

7034XL

ANSI Z359.11-2014 CSA Z259.10-2018

ANSI Z359.11-2014 | CSA Z259.10-2018

ANSI Z359.11-2014 CSA Z259.10-2018

ANSI Z359.11-2014 CSA Z259.10-2018

7021XL

7021XS

Item Number	ANSI Compliance	CSA Compliance	Item Number	ANSI Compliance	CSA Compliance
7034XX	ANSI Z359.11-2014	CSA Z259.10-2018	70473X	ANSI Z359.11-2014	
70353XL	ANSI Z359.11-2014	CSA Z259.10-2018	7047BFDL	ANSI Z359.11-2014	
70354XL	ANSI Z359.11-2014	CSA Z259.10-2018	7047BFDM	ANSI Z359.11-2014	
7035B2X	ANSI Z359.11-2014	CSA Z259.10-2018	7047BFDS	ANSI Z359.11-2014	
7035B3X	ANSI Z359.11-2014	CSA Z259.10-2018	7047BFDXL	ANSI Z359.11-2014	
7035BL	ANSI Z359.11-2014	CSA Z259.10-2018	7047CQC	ANSI Z359.11-2014	
7035BM	ANSI Z359.11-2014	CSA Z259.10-2018	7047CQC2X	ANSI Z359.11-2014	
7035BQCL	ANSI Z359.11-2014	CSA Z259.10-2018	7047CQC3X	ANSI Z359.11-2014	
7035BQCM	ANSI Z359.11-2014	CSA Z259.10-2018	7047CQCFD2X	ANSI Z359.11-2014	
7035BQCS	ANSI Z359.11-2014	CSA Z259.10-2018	7047CQCFDL	ANSI Z359.11-2014	
7035BQCXL	ANSI Z359.11-2014	CSA Z259.10-2018	7047CQCFDM	ANSI Z359.11-2014	
7035BS	ANSI Z359.11-2014	CSA Z259.10-2018	7047CQCFDS	ANSI Z359.11-2014	
7035BXL	ANSI Z359.11-2014	CSA Z259.10-2018	7047CQCFDXL	ANSI Z359.11-2014	
7035FD2X	ANSI Z359.11-2014		7047CQCXL	ANSI Z359.11-2014	
7035FD3X	ANSI Z359.11-2014		7047FDL	ANSI Z359.11-2014	
7035FDL	ANSI Z359.11-2014	CSA Z259.10-2018	7047FDM	ANSI Z359.11-2014	
7035FDM	ANSI Z359.11-2014	CSA Z259.10-2018	7047FDS	ANSI Z359.11-2014	
7035FDS	ANSI Z359.11-2014	CSA Z259.10-2018	7047FDXL	ANSI Z359.11-2014	
7035FDXL	ANSI Z359.11-2014	CSA Z259.10-2018	7047QC2X	ANSI Z359.11-2014	
7035L	ANSI Z359.11-2014	CSA Z259.10-2018	7047QC3X	ANSI Z359.11-2014	
7035M	ANSI Z359.11-2014	CSA Z259.10-2018	7047QCL	ANSI Z359.11-2014	
7035QC2X	ANSI Z359.11-2014	CSA Z259.10-2018	7047QCM	ANSI Z359.11-2014	
7035QC3X4X	ANSI Z359.11-2014	CSA Z259.10-2018	7047QCS	ANSI Z359.11-2014	
7035QCFDL	ANSI Z359.11-2014	CSA Z259.10-2018	7047QCXL	ANSI Z359.11-2014	
7035QCL	ANSI Z359.11-2014	CSA Z259.10-2018	7047R2X	ANSI Z359.11-2014	
7035QCM	ANSI Z359.11-2014	CSA Z259.10-2018	7047R3X	ANSI Z359.11-2014	
7035QCS	ANSI Z359.11-2014	CSA Z259.10-2018	7047RL	ANSI Z359.11-2014	
7035QCXL	ANSI Z359.11-2014	CSA Z259.10-2018	7047RLL	OSHA 1926.502	
7035S	ANSI Z359.11-2014	CSA Z259.10-2018	7047RLM	OSHA 1926.502	
7035XL	ANSI Z359.11-2014	CSA Z259.10-2018	7047RLXL	OSHA 1926.502	
7035XS	ANSI Z359.11-2014	CSA Z259.10-2018	7047RM	ANSI Z359.11-2014	
7035XXL	ANSI Z359.11-2014	CSA Z259.10-2018	7047RS	ANSI Z359.11-2014	
7036A	ANSI Z359.11-2014	CSA Z259.10-2018	7047RXL	ANSI Z359.11-2014	
7036A2X	ANSI Z359.11-2014		7047XL	ANSI Z359.11-2014	
7036AXL	ANSI Z359.11-2014		7048L	ANSI Z359.11-2014	CSA Z259.10-2018
70372X	ANSI Z359.11-2014	CSA Z259.10-2018	7048M	ANSI Z359.11-2014	CSA Z259.10-2018
70373X	ANSI Z359.11-2014	CSA Z259.10-2018	7048\$	ANSI Z359.11-2014	CSA Z259.10-2018
7037XL	ANSI Z359.11-2014	CSA Z259.10-2018	7048XL	ANSI Z359.11-2014	CSA Z259.10-2018
7038QC2X	ANSI Z359.11-2014		7049XL	OSHA 1926.502	
7038QCL	ANSI Z359.11-2014		70512X	OSHA 1926.502	
7038QCM	ANSI Z359.11-2014		7051XL	OSHA 1926.502	
7038QCS	ANSI Z359.11-2014		7052B	OSHA 1926.502	
7038QCXL	ANSI Z359.11-2014		7052C	OSHA 1926.502	
70392X	ANSI Z359.11-2014	CSA Z259.10-2018	7053BL	ANSI Z359.11-2014	CSA Z259.10-2018
7039XL	ANSI Z359.11-2014	CSA Z259.10-2018	7053BM	ANSI Z359.11-2014	CSA Z259.10-2018
7042L	ANSI Z359.11-2014	CSA Z259.10-2018	7053BS	ANSI Z359.11-2014	CSA Z259.10-2018
7042M	ANSI Z359.11-2014	CSA Z259.10-2018	7053BXL	ANSI Z359.11-2014	CSA Z259.10-2018
7042S	ANSI Z359.11-2014		7066BL	ANSI Z359.11-2014	CSA Z259.10-2018
7042XL	ANSI Z359.11-2014	CSA Z259.10-2018	7066BM	ANSI Z359.11-2014	CSA Z259.10-2018
70472X	ANSI Z359.11-2014		7066BS	ANSI Z359.11-2014	CSA Z259.10-2018
, , , , , , , ,					

Item Number	ANSI Compliance	CSA Compliance	Item Number	ANSI Compliance	CSA Compliance
7066BXL	ANSI Z359.11-2014	CSA Z259.10-2018	7080B3X	ANSI Z359.11-2014	CSA Z259.10-2018
70672D	ANSI Z359.11-2014		7080BFDL	OSHA 1926.502	
70672DX/2X	ANSI Z359.11-2014		7080BFDM	OSHA 1926.502	
70674D	ANSI Z359.11-2014		7080BFDS	OSHA 1926.502	
70674DX/2X	ANSI Z359.11-2014		7080BFDXL	OSHA 1926.502	
70732X	ANSI Z359.11-2014	CSA Z259.10-2018	7080BL	ANSI Z359.11-2014	CSA Z259.10-2018
70733X	ANSI Z359.11-2014	CSA Z259.10-2018	7080BM	ANSI Z359.11-2014	CSA Z259.10-2018
7073B2X	ANSI Z359.11-2014	CSA Z259.10-2018	7080BRL	ANSI Z359.11-2014	CSA Z259.10-2018
7073BD2X	ANSI Z359.11-2014		7080BRM	ANSI Z359.11-2014	CSA Z259.10-2018
7073BDL/X	ANSI Z359.11-2014		7080BRS	ANSI Z359.11-2014	CSA Z259.10-2018
7073BDS/M	ANSI Z359.11-2014		7080BRXL	ANSI Z359.11-2014	CSA Z259.10-2018
7073BLX	ANSI Z359.11-2014	CSA Z259.10-2018	7080BS	ANSI Z359.11-2014	CSA Z259.10-2018
7073BSM	ANSI Z359.11-2014	CSA Z259.10-2018	7080BXL	ANSI Z359.11-2014	CSA Z259.10-2018
7073BX2X	ANSI Z359.11-2014		7080LFD	OSHA 1926.502	
7073BXSM	ANSI Z359.11-2014		7080LX	ANSI Z359.11-2014	CSA Z259.10-2018
7073LX	ANSI Z359.11-2014	CSA Z259.10-2018	7080MFD	OSHA 1926.502	
7073SM	ANSI Z359.11-2014	CSA Z259.10-2018	7080SFD	OSHA 1926.502	
7074B2X	ANSI Z359.11-2014		7080SM	ANSI Z359.11-2014	CSA Z259.10-2018
7074BLX	ANSI Z359.11-2014		7080SM3D	ANSI Z359.11-2014	CSA Z259.10-2018
7074BSM	ANSI Z359.11-2014		7080XLFD	OSHA 1926.502	
70782X	ANSI Z359.11-2014	CSA Z259.10-2018	70812X	ANSI Z359.11-2014	CSA Z259.10-2018
7078B2X	ANSI Z359.11-2014	CSA Z259.10-2018	70812XFD	ANSI Z359.11-2014	CSA Z259.10-2018
7078BHVD2X	ANSI Z359.11-2014		70812XRD	ANSI Z359.11-2014	
7078BHVDLX	ANSI Z359.11-2014		70813X	ANSI Z359.11-2014	CSA Z259.10-2018
7078BHVDSM	ANSI Z359.11-2014		7081B2X	ANSI Z359.11-2014	CSA Z259.10-2018
7078BLX	ANSI Z359.11-2014	CSA 7259.10-2018	7081B3X	ANSI Z359.11-2014	CSA Z259.10-2018
7078BSM	ANSI Z359.11-2014	CSA Z259.10-2018	7081BFDL	OSHA 1926.502	
7078LX	ANSI Z359.11-2014		7081BFDM	OSHA 1926.502	
7078LXT	ANSI Z359.11-2014		7081BFDR2X	OSHA 1926.502	
7078SM	ANSI Z359.11-2014	CSA 7259.10-2018	7081BFDR3X	OSHA 1926.502	
7078SMT	ANSI Z359.11-2014		7081BFDRL	OSHA 1926.502	
7079B2X	ANSI Z359.11-2014	CSA 7259.10-2018	7081BFDRM	OSHA 1926.502	
7079BLX	ANSI Z359.11-2014		7081BFDRS	OSHA 1926.502	
7079BSM	ANSI Z359.11-2014	CSA Z259.10-2018	7081BFDRXL	OSHA 1926.502	
70802X	ANSI Z359.11-2014	CSA Z259.10-2018	7081BFDRXS	OSHA 1926.502	
70802XFD	OSHA 1926.502	C5/(2255.10 2010	7081BFDS	OSHA 1926.502	
70803X	ANSI Z359.11-2014	CSA 7259 10-2018	7081BFDXL	OSHA 1926.502	
70803XFD	OSHA 1926.502	C5/(2255.10 2010	7081BL	ANSI Z359.11-2014	CSA Z259.10-2018
7080B2X	ANSI Z359.11-2014	CSA Z259.10-2018	7081BM	ANSI Z359.11-2014	CSA Z259.10-2018
7080B3DL	ANSI Z359.11-2014	CSA Z259.10-2018	7081BN	ANSI Z359.11-2014	CSA Z259.10-2018
7080B3DM	ANSI Z359.11-2014		7081BRM	ANSI Z359.11-2014	
7080B3DW	ANSI Z359.11-2014	CSA Z259.10-2018	7081BRS	ANSI Z359.11-2014	CSA Z259.10-2018
7080B3DXL	ANSI Z359.11-2014		7081BRXL	ANSI Z359.11-2014	
7080B3DXL	OSHA 1926.502	C3A 2239.10-2018	7081BKXL	ANSI Z359.11-2014	CSA Z259.10-2018
	·				
7080B3FDR3X	OSHA 1926.502		7081BXL	ANSI Z359.11-2014	CSA Z259.10-2018
7080B3FDRL	OSHA 1926.502		7081BXS	ANSI Z359.11-2014	CSA 73E0 40 3040
7080B3FDRM	OSHA 1926.502		7081LFD	ANSI Z359.11-2014	CSA Z259.10-2018
7080B3FDRS	OSHA 1926.502		7081LX	ANSI Z359.11-2014	CSA Z259.10-2018
7080B3FDRXL	OSHA 1926.502		7081LXRD	ANSI Z359.11-2014	004 7050 40 07:-
7080B3FDRXS	OSHA 1926.502		7081MFD	ANSI Z359.11-2014	CSA Z259.10-2018

Item Number	ANSI Compliance	CSA Compliance		Item Number	ANSI Compliance	CSA Compliance
7081SFD	ANSI Z359.11-2014	CSA Z259.10-2018		7084M	ANSI Z359.11-2014	
7081SM	ANSI Z359.11-2014	CSA Z259.10-2018		7084S	ANSI Z359.11-2014	
7081SMRD	ANSI Z359.11-2014			7084XL	ANSI Z359.11-2014	
7081XLFD	ANSI Z359.11-2014	CSA Z259.10-2018		7085S	ANSI Z359.11-2014	
7081XS	ANSI Z359.11-2014	CSA Z259.10-2018		7086B2X	ANSI Z359.11-2014	
7081XSFD	ANSI Z359.11-2014	CSA Z259.10-2018		7086BFD2X	OSHA 1926.502	
70822X	ANSI Z359.11-2014	CSA Z259.10-2018		7086BFDL	OSHA 1926.502	
70823X	ANSI Z359.11-2014	CSA Z259.10-2018		7086BFDM	OSHA 1926.502	
7082B2X	ANSI Z359.11-2014	CSA Z259.10-2018		7086BFDS	OSHA 1926.502	
7082B3DL	ANSI Z359.11-2014	CSA Z259.10-2018		7086BFDXL	OSHA 1926.502	
7082B3DM	ANSI Z359.11-2014	CSA Z259.10-2018		7086BL	ANSI Z359.11-2014	
7082B3DS	ANSI Z359.11-2014	CSA Z259.10-2018		7086BM	ANSI Z359.11-2014	
7082B3DXL	ANSI Z359.11-2014	CSA Z259.10-2018		7086BRL	ANSI Z359.11-2014	
7082B3X	ANSI Z359.11-2014	CSA Z259.10-2018		7086BRM	ANSI Z359.11-2014	
7082BFDL	OSHA 1926.502			7086BRS	ANSI Z359.11-2014	
7082BFDM	OSHA 1926.502			7086BRXL	ANSI Z359.11-2014	
7082BFDS	OSHA 1926.502			7086BS	ANSI Z359.11-2014	
7082BFDXL	OSHA 1926.502			7086BXL	ANSI Z359.11-2014	
7082BL	ANSI Z359.11-2014	CSA Z259.10-2018		7086L	ANSI Z359.11-2014	
7082BM	ANSI Z359.11-2014	CSA Z259.10-2018		7086M	ANSI Z359.11-2014	
7082BS	ANSI Z359.11-2014	CSA Z259.10-2018		7086MFD	OSHA 1926.502	
7082BXL	ANSI Z359.11-2014	CSA Z259.10-2018		7086S	ANSI Z359.11-2014	
7082LFD	OSHA 1926.502			7086XL	ANSI Z359.11-2014	
7082LX	ANSI Z359.11-2014	CSA Z259.10-2018		7087B2X	ANSI Z359.11-2014	
7082LXRD	ANSI Z359.11-2014		ı	7087B3X	ANSI Z359.11-2014	
7082MFD	OSHA 1926.502			7087BFD2X	OSHA 1926.502	
7082S3DFD	OSHA 1926.502			7087BFDL	OSHA 1926.502	
7082SFD	OSHA 1926.502			7087BFDM	OSHA 1926.502	
7082SM	ANSI Z359.11-2014	CSA Z259.10-2018		7087BFDS	OSHA 1926.502	
7082SMRD	ANSI Z359.11-2014		ı	7087BFDXL	OSHA 1926.502	
7082XL3DFD	OSHA 1926.502			7087BL	ANSI Z359.11-2014	
7082XLFD	OSHA 1926.502			7087BM	ANSI Z359.11-2014	
7082XS	ANSI Z359.11-2014	CSA Z259.10-2018		7087BQ2X	ANSI Z359.11-2014	
7083B2X	ANSI Z359.11-2014	CSA Z259.10-2018		7087BQL	ANSI Z359.11-2014	
7083B3X	ANSI Z359.11-2014	CSA Z259.10-2018	ı	7087BQM	ANSI Z359.11-2014	
7083BFDL	OSHA 1926.502			7087BQS	ANSI Z359.11-2014	
7083BFDM	OSHA 1926.502			7087BQXL	ANSI Z359.11-2014	
7083BFDS	OSHA 1926.502			7087BS	ANSI Z359.11-2014	
7083BFDXL	OSHA 1926.502			7087BXL	ANSI Z359.11-2014	
7083BL	ANSI Z359.11-2014	CSA Z259.10-2018		7087L	ANSI Z359.11-2014	
7083BM	ANSI Z359.11-2014	CSA Z259.10-2018		7087M	ANSI Z359.11-2014	
7083BS	ANSI Z359.11-2014	CSA Z259.10-2018		7087S	ANSI Z359.11-2014	
7083BXL	ANSI Z359.11-2014	CSA Z259.10-2018		7087XL	ANSI Z359.11-2014	
7083BXS	ANSI Z359.11-2014			70882X	ANSI Z359.11-2014	
7083LFD	ANSI Z359.11-2014			7088B2X	ANSI Z359.11-2014	
7083LX	ANSI Z359.11-2014	CSA Z259.10-2018		7088B3X	ANSI Z359.11-2014	
7083MFD	ANSI Z359.11-2014			7088BFDL	OSHA 1926.502	
7083SFD	ANSI Z359.11-2014			7088BFDM	OSHA 1926.502	
7083XLFD	ANSI Z359.11-2014			7088BFDS	OSHA 1926.502	
7084L	ANSI Z359.11-2014			7088BFDXL	OSHA 1926.502	
,004L	, 451 2555.11-2014		ı	, 00001 DAL	3311/11320.302	

7088BM	Item Number	ANSI Compliance	CSA Compliance	Item Number	ANSI Compliance	CSA Compliance
7088BRL ANSI 2359.11-2014 7099BS ANSI 2359.11-2014 7088BRM ANSI 2359.11-2014 7099BXL ANSI 2359.11-2014 7088BRXL ANSI 2359.11-2014 8001BM OSHA 1926.502 7088BRXL ANSI 2359.11-2014 8001BM OSHA 1926.502 7088BX ANSI 2359.11-2014 8001BS OSHA 1926.502 708BM ANSI 2359.11-2014 8001BX OSHA 1926.502 708BM ANSI 2359.11-2014 8001X OSHA 1926.502 708BXL ANSI 2359.11-2014 8006L OSHA 1926.502 708BXL ANSI 2359.11-2014 8006L OSHA 1926.502 708B2X ANSI 2359.11-2014 8006M OSHA 1926.502 7089B2X ANSI 2359.11-2014 8006XL OSHA 1926.502 7089BFD OSHA 1926.502 8007BQCM OSHA 1926.502 7089BFD OSHA 1926.502 8007BQCM OSHA 1926.502 7089BFD OSHA 1926.502 8007BQCM OSHA 1926.502 7089BRD OSHA 1926.502 8007BQCM OSHA 1926.502 7089BRD <	7088BL	ANSI Z359.11-2014		7099BL	ANSI Z359.11-2014	
7088BRM ANSI 2359.11-2014 7099BXL ANSI 2359.11-2014 7088BRS ANSI 2359.11-2014 8001BL OSHA 1926.502 7088BS ANSI 2359.11-2014 8001BS OSHA 1926.502 7088BS ANSI 2359.11-2014 8001BS OSHA 1926.502 708BM ANSI 2359.11-2014 8001BS OSHA 1926.502 708BM ANSI 2359.11-2014 8001S OSHA 1926.502 708BM ANSI 2359.11-2014 8006L OSHA 1926.502 708BXL ANSI 2359.11-2014 8006M OSHA 1926.502 7089BZX ANSI 2359.11-2014 8006S OSHA 1926.502 7089BZX ANSI 2359.11-2014 8006S OSHA 1926.502 7089BZX ANSI 2359.11-2014 8007BQCL OSHA 1926.502 7089BZD OSHA 1926.502 8007BQCM OSHA 1926.502 7089BCD OSHA 1926.502 8007BQCL OSHA 1926.502 7089BCM ANSI 2359.11-2014 8007S OSHA 1926.502 7089BCM ANSI 2359.11-2014 8007E SOHA 1926.502 7089BCM A	7088BM	ANSI Z359.11-2014		7099BM	ANSI Z359.11-2014	
7088BRS ANSI 2359.11-2014 8001BL OSHA 1926.502 7088BRXL ANSI 2359.11-2014 8001BM OSHA 1926.502 708BSXL ANSI 2359.11-2014 8001BS OSHA 1926.502 708BX ANSI 2359.11-2014 8001BS OSHA 1926.502 708BM ANSI 2359.11-2014 8001XL OSHA 1926.502 708BX ANSI 2359.11-2014 8006L OSHA 1926.502 708BX ANSI 2359.11-2014 8006L OSHA 1926.502 7089XX ANSI 2359.11-2014 8006S OSHA 1926.502 7089BX ANSI 2359.11-2014 8006S OSHA 1926.502 7089BX ANSI 2359.11-2014 8006S OSHA 1926.502 7089BFDL OSHA 1926.502 8007BQCL OSHA 1926.502 7089BFDD OSHA 1926.502 8007BQCC OSHA 1926.502 7089BFDS OSHA 1926.502 8007BQCL OSHA 1926.502 7089BFDA ANSI 2359.11-2014 8007S OSHA 1926.502 7089BFDA ANSI 2359.11-2014 8007S OSHA 1926.502 7089BCA ANSI 2	7088BRL	ANSI Z359.11-2014		7099BS	ANSI Z359.11-2014	
7088BXL ANSI 2359.11-2014 8001BM OSHA 1926.502 7088BXL ANSI 2359.11-2014 8001BS OSHA 1926.502 7088L ANSI 2359.11-2014 8001BXL OSHA 1926.502 7088L ANSI 2359.11-2014 8001XL OSHA 1926.502 7088L ANSI 2359.11-2014 8006L OSHA 1926.502 7088XL ANSI 2359.11-2014 8006M OSHA 1926.502 7088XL ANSI 2359.11-2014 8006M OSHA 1926.502 7089BX ANSI 2359.11-2014 8006M OSHA 1926.502 7089BFDL OSHA 1926.502 8007BQCM OSHA 1926.502 7089BFDL OSHA 1926.502 8007BQCM OSHA 1926.502 7089BFDL OSHA 1926.502 8007BQCS OSHA 1926.502 7089BFDXL OSHA 1926.502 8007BQCS OSHA 1926.502 7089BFDXL OSHA 1926.502 8007BQCS OSHA 1926.502 7089BCM ANSI 2359.11-2014 8007XL OSHA 1926.502 7089BCM ANSI 2359.11-2014 8021BTX OSHA 1926.502 7089BCMX A	7088BRM	ANSI Z359.11-2014		7099BXL	ANSI Z359.11-2014	
7088BS ANSI 2359.11-2014 8001BS OSHA 1926.502 7088BXL ANSI 2359.11-2014 8001BSL OSHA 1926.502 7088M ANSI 2359.11-2014 8001XL OSHA 1926.502 7088M ANSI 2359.11-2014 8006L OSHA 1926.502 7088XL ANSI 2359.11-2014 8006M OSHA 1926.502 7089BZX ANSI 2359.11-2014 8006M OSHA 1926.502 7089BZX ANSI 2359.11-2014 8006M OSHA 1926.502 7089BZX ANSI 2359.11-2014 8006M OSHA 1926.502 7089BEX ANSI 2359.11-2014 8007BQCM OSHA 1926.502 7089BFDM OSHA 1926.502 8007BQCM OSHA 1926.502 7089BFDX OSHA 1926.502 8007BQCXL OSHA 1926.502 7089BFDX OSHA 1926.502 8007L OSHA 1926.502 7089BM ANSI 2359.11-2014 8007BQ OSHA 1926.502 7089BQ ANSI 2359.11-2014 8021BTX OSHA 1926.502 7089BQA ANSI 2359.11-2014 8021BTX OSHA 1926.502 7089BQA A	7088BRS	ANSI Z359.11-2014		8001BL	OSHA 1926.502	
T088BXL	7088BRXL	ANSI Z359.11-2014		8001BM	OSHA 1926.502	
7088L ANSI 2359.11-2014 8001S OSHA 1926.502 7088M ANSI 2359.11-2014 8001XL OSHA 1926.502 7088S ANSI 2359.11-2014 8006L OSHA 1926.502 7089X ANSI 2359.11-2014 8006M OSHA 1926.502 7089BX ANSI 2359.11-2014 8006S OSHA 1926.502 7089BCX ANSI 2359.11-2014 8006S OSHA 1926.502 7089BFDL OSHA 1926.502 8007BQCM OSHA 1926.502 7089BFDM OSHA 1926.502 8007BQCXL OSHA 1926.502 7089BFDS OSHA 1926.502 8007BQCXL OSHA 1926.502 7089BCM ANSI 2359.11-2014 8007S OSHA 1926.502 7089BCM ANSI 2359.11-2014 8007S OSHA 1926.502 7089BCM ANSI 2359.11-2014 8021BTX OSHA 1926.502 7089BCM A	7088BS	ANSI Z359.11-2014		8001BS	OSHA 1926.502	
7088M	7088BXL	ANSI Z359.11-2014		8001BXL	OSHA 1926.502	
7088S	7088L	ANSI Z359.11-2014		8001S	OSHA 1926.502	
7088XL ANSI 2359.11-2014 8006M OSHA 1926.502 7089BX ANSI 2359.11-2014 8006S OSHA 1926.502 7089BX ANSI 2359.11-2014 8006XL OSHA 1926.502 7089BFDL OSHA 1926.502 8007BQCM OSHA 1926.502 7089BFDM OSHA 1926.502 8007BQCS OSHA 1926.502 7089BFDX OSHA 1926.502 8007BQCX OSHA 1926.502 7089BFDX OSHA 1926.502 8007BQCX OSHA 1926.502 7089BL ANSI 2359.11-2014 8007S OSHA 1926.502 7089BM ANSI 2359.11-2014 8007XL OSHA 1926.502 7089BQ ANSI 2359.11-2014 8021BTX OSHA 1926.502 7089BQM ANSI 2359.11-2014 8021BTX OSHA 1926.502 7089BQM ANSI 2359.11-2014 8021BTXL OSHA 1926.502 7089BQM ANSI 2359.11-2014 8021BTXL OSHA 1926.502 7089BQA ANSI 2359.11-2014 8021BTXL OSHA 1926.502 7089BQXL ANSI 2359.11-2014 8021BTXL ANSI 2359.11-2014 7089BQX <td>7088M</td> <td>ANSI Z359.11-2014</td> <td></td> <td>8001XL</td> <td>OSHA 1926.502</td> <td></td>	7088M	ANSI Z359.11-2014		8001XL	OSHA 1926.502	
70892X ANSI 2359.11-2014 8006S OSHA 1926.502 7089B2X ANSI 2359.11-2014 8006KL OSHA 1926.502 7089B5DL OSHA 1926.502 8007BQCL OSHA 1926.502 7089BFDM OSHA 1926.502 8007BQCS OSHA 1926.502 7089BFDX OSHA 1926.502 8007BQCX OSHA 1926.502 7089BL ANSI 2359.11-2014 8007S OSHA 1926.502 7089BL ANSI 2359.11-2014 8007XL OSHA 1926.502 7089BL ANSI 2359.11-2014 8007XL OSHA 1926.502 7089BQ ANSI 2359.11-2014 8021BTX OSHA 1926.502 7089BQ ANSI 2359.11-2014 8021BTX OSHA 1926.502 7089BQM ANSI 2359.11-2014 8021BTX OSHA 1926.502 7089BQXL ANSI 2359.11-2014 8021BTX OSHA 1926.502 7089BQXL ANSI 2359.11-2014 8021BTX OSHA 1926.502 7089BS ANSI 2359.11-2014 8021FN3 ANSI 2359.11-2014 7089B ANSI 2359.11-2014 8021FN3 ANSI 2359.11-2014 7089B	7088S	ANSI Z359.11-2014		8006L	OSHA 1926.502	
T089B2X	7088XL	ANSI Z359.11-2014		8006M	OSHA 1926.502	
7089B3X	70892X	ANSI Z359.11-2014		8006S	OSHA 1926.502	
7089BFDL OSHA 1926.502 8007BQCM OSHA 1926.502 7089BFDM OSHA 1926.502 8007BQCS OSHA 1926.502 7089BFDXL OSHA 1926.502 8007BQCXL OSHA 1926.502 7089BL ANSI 2359.11-2014 8007S OSHA 1926.502 7089BM ANSI 2359.11-2014 8007XL OSHA 1926.502 7089BQM ANSI 2359.11-2014 8021BTXL OSHA 1926.502 7089BQM ANSI 2359.11-2014 8021BTXL OSHA 1926.502 7089BQM ANSI 2359.11-2014 8021BTXL OSHA 1926.502 7089BQXL ANSI 2359.11-2014 8021BTXL OSHA 1926.502 7089BX ANSI 2359.11-2014 8021FNX ANSI 2359.11-2014 7089BX ANSI 2359.11-2014 8021FNX ANSI 2359.11-2014 7089BX ANSI 2359.11-2014 8021FNX ANSI 2359.11-2014 7089SX ANSI 2359.11-2014 8021FNX ANSI 2359.11-2014 7091BFD OSHA 1926.502 8021M OSHA 1926.502 7091BFD OSHA 1926.502 8021M OSHA 1926.502 70	7089B2X	ANSI Z359.11-2014		8006XL	OSHA 1926.502	
7089BFDM OSHA 1926.502 8007BQCS OSHA 1926.502 7089BFDS OSHA 1926.502 8007BQCXL OSHA 1926.502 7089BL ANSI 2359.11-2014 8007S OSHA 1926.502 7089BL ANSI 2359.11-2014 8007XL OSHA 1926.502 7089BQL ANSI 2359.11-2014 8007XL OSHA 1926.502 7089BQM ANSI 2359.11-2014 8021BTZX OSHA 1926.502 7089BQM ANSI 2359.11-2014 8021BTXL OSHA 1926.502 7089BQXL ANSI 2359.11-2014 8021BTXL OSHA 1926.502 7089BX ANSI 2359.11-2014 8021FNX ANSI 2359.11-2014 7089BX ANSI 2359.11-2014 8021FNX ANSI 2359.11-2014 7089M ANSI 2359.11-2014 8021FNX ANSI 2359.11-2014 7089S ANSI 2359.11-2014 8021FNX ANSI 2359.11-2014 7089SA ANSI 2359.11-2014 8021FNX ANSI 2359.11-2014 7091FDL OSHA 1926.502 8021M OSHA 1926.502 7091FDL OSHA 1926.502 8021M OSHA 1926.502 70	7089B3X	ANSI Z359.11-2014		8007BQCL	OSHA 1926.502	
7089BFDS OSHA 1926.502 8007BQCXL OSHA 1926.502 7089BFDXL OSHA 1926.502 8007L OSHA 1926.502 7089BM ANSI 2359.11-2014 8007S OSHA 1926.502 7089BM ANSI 2359.11-2014 8007XL OSHA 1926.502 7089BQM ANSI 2359.11-2014 8021BTXL OSHA 1926.502 7089BQS ANSI 2359.11-2014 8021BTML OSHA 1926.502 7089BQXL ANSI 2359.11-2014 8021BTML OSHA 1926.502 7089BX ANSI 2359.11-2014 8021FNIX ANSI 2359.11-2014 7089BX ANSI 2359.11-2014 8021FNIX ANSI 2359.11-2014 7089B ANSI 2359.11-2014 8021FNIX ANSI 2359.11-2014 7089S ANSI 2359.11-2014 8021FNIX ANSI 2359.11-2014 7091FD OSHA 1926.502 8021 8021M OSHA 1926.502 <td>7089BFDL</td> <td>OSHA 1926.502</td> <td></td> <td>8007BQCM</td> <td>OSHA 1926.502</td> <td></td>	7089BFDL	OSHA 1926.502		8007BQCM	OSHA 1926.502	
7089BFDXL OSHA 1926.502 8007L OSHA 1926.502 7089BL ANSI 2359.11-2014 8007S OSHA 1926.502 7089BM ANSI 2359.11-2014 8007XL OSHA 1926.502 7089BQL ANSI 2359.11-2014 8021BTZX OSHA 1926.502 7089BQM ANSI 2359.11-2014 8021BTML OSHA 1926.502 7089BQS ANSI 2359.11-2014 8021BTML OSHA 1926.502 7089BXL ANSI 2359.11-2014 8021FNZ ANSI 2359.11-2014 7089BX ANSI 2359.11-2014 8021FNL ANSI 2359.11-2014 7089M ANSI 2359.11-2014 8021FNL ANSI 2359.11-2014 7089M ANSI 2359.11-2014 8021FNX ANSI 2359.11-2014 7089L ANSI 2359.11-2014 8021FNX ANSI 2359.11-2014 7089L ANSI 2359.11-2014 8021FNX ANSI 2359.11-2014 7089BX ANSI 2359.11-2014 8021FNX ANSI 2359.11-2014 7089BCD OSHA 1926.502 8021M OSHA 1926.502 7091BFD OSHA 1926.502 8021M OSHA 1926.502 <t< td=""><td>7089BFDM</td><td>OSHA 1926.502</td><td></td><td>8007BQCS</td><td>OSHA 1926.502</td><td></td></t<>	7089BFDM	OSHA 1926.502		8007BQCS	OSHA 1926.502	
7089BL ANSI 2359.11-2014 8007S OSHA 1926.502 7089BM ANSI 2359.11-2014 8007XL OSHA 1926.502 7089BQL ANSI 2359.11-2014 8021BTZX OSHA 1926.502 7089BQM ANSI 2359.11-2014 8021BTM OSHA 1926.502 7089BQX ANSI 2359.11-2014 8021BTXL OSHA 1926.502 7089BS ANSI 2359.11-2014 8021FNZ ANSI 2359.11-2014 7089BX ANSI 2359.11-2014 8021FNX ANSI 2359.11-2014 7089B ANSI 2359.11-2014 8021FNX ANSI 2359.11-2014 7089M ANSI 2359.11-2014 8021FNX ANSI 2359.11-2014 7089S ANSI 2359.11-2014 8021FNX ANSI 2359.11-2014 7089S ANSI 2359.11-2014 8021FNX ANSI 2359.11-2014 7089L ANSI 2359.11-2014 8021FNX ANSI 2359.11-2014 7091BFDL OSHA 1926.502 8021M OSHA 1926.502 7091SFD OSHA 1926.502 8021X OSHA 1926.502 7092BFDRX OSHA 1926.502 8060B OSHA 1926.502	7089BFDS	OSHA 1926.502		8007BQCXL	OSHA 1926.502	
7089BM ANSI 2359.11-2014 8007XL OSHA 1926.502 7089BQL ANSI 2359.11-2014 8021BTZX OSHA 1926.502 7089BQM ANSI 2359.11-2014 8021BTM OSHA 1926.502 7089BQS ANSI 2359.11-2014 8021BTML OSHA 1926.502 7089BCX ANSI 2359.11-2014 8021FNZX ANSI 2359.11-2014 7089BS ANSI 2359.11-2014 8021FNX ANSI 2359.11-2014 7089L ANSI 2359.11-2014 8021FNM ANSI 2359.11-2014 7089M ANSI 2359.11-2014 8021FNX ANSI 2359.11-2014 7089S ANSI 2359.11-2014 8021FNX ANSI 2359.11-2014 7089K1 ANSI 2359.11-2014 8021FNX ANSI 2359.11-2014 7091BFDL OSHA 1926.502 8021M OSHA 1926.502 7091BFDXL OSHA 1926.502 8021M OSHA 1926.502 7092BFDRXL OSHA 1926.502 8021XL OSHA 1926.502 7092BFDRX OSHA 1926.502 8060B OSHA 1926.502 7092BFDRX OSHA 1926.502 8063B OSHA 1926.502	7089BFDXL	OSHA 1926.502		8007L	OSHA 1926.502	
7089BQL ANSI Z359.11-2014 8021BTZX OSHA 1926.502 7089BQM ANSI Z359.11-2014 8021BTM OSHA 1926.502 7089BQS ANSI Z359.11-2014 8021BTXL OSHA 1926.502 7089BQXL ANSI Z359.11-2014 8021FNZX ANSI Z359.11-2014 7089BX ANSI Z359.11-2014 8021FNIX ANSI Z359.11-2014 7089L ANSI Z359.11-2014 8021FNIX ANSI Z359.11-2014 7089M ANSI Z359.11-2014 8021FNIX ANSI Z359.11-2014 7089KL ANSI Z359.11-2014 8021FNIX ANSI Z359.11-2014 7089S ANSI Z359.11-2014 8021FNIX ANSI Z359.11-2014 7089KL ANSI Z359.11-2014 8021L OSHA 1926.502 7091BFDL OSHA 1926.502 8021M OSHA 1926.502 7091BFDX OSHA 1926.502 8021X OSHA 1926.502 7092BFDRZ OSHA 1926.502 8060B OSHA 1926.502 7092BFDRM OSHA 1926.502 8060B OSHA 1926.502 7092BFDRXL OSHA 1926.502 8070M ANSI Z359.11-2014	7089BL	ANSI Z359.11-2014		8007S	OSHA 1926.502	
7089BQM ANSI Z359.11-2014 8021BTM OSHA 1926.502 7089BQS ANSI Z359.11-2014 8021BTXL OSHA 1926.502 7089BQXL ANSI Z359.11-2014 8021FN2X ANSI Z359.11-2014 7089BS ANSI Z359.11-2014 8021FN3X ANSI Z359.11-2014 7089BXL ANSI Z359.11-2014 8021FNM ANSI Z359.11-2014 7089M ANSI Z359.11-2014 8021FNS ANSI Z359.11-2014 7089KL ANSI Z359.11-2014 8021FNX ANSI Z359.11-2014 7089KL ANSI Z359.11-2014 8021FNX ANSI Z359.11-2014 7091BFDL OSHA 1926.502 8021M OSHA 1926.502 7091BFDL OSHA 1926.502 8021M OSHA 1926.502 7091SFD OSHA 1926.502 8021X OSHA 1926.502 7092BFDRX OSHA 1926.502 8060B OSHA 1926.502 7092BFDRX OSHA 1926.502 8060B OSHA 1926.502 7092BFDRX OSHA 1926.502 8063B OSHA 1926.502 7092BFDRX OSHA 1926.502 8070M ANSI Z359.11-2014 709	7089BM	ANSI Z359.11-2014		8007XL	OSHA 1926.502	
7089BQS ANSI Z359.11-2014 8021BTXL OSHA 1926.502 7089BQXL ANSI Z359.11-2014 8021FN2X ANSI Z359.11-2014 7089BS ANSI Z359.11-2014 8021FN3X ANSI Z359.11-2014 7089BXL ANSI Z359.11-2014 8021FNL ANSI Z359.11-2014 7089M ANSI Z359.11-2014 8021FNS ANSI Z359.11-2014 7089S ANSI Z359.11-2014 8021FNXL ANSI Z359.11-2014 7089XL ANSI Z359.11-2014 8021FNXL ANSI Z359.11-2014 7089XL ANSI Z359.11-2014 8021FNXL ANSI Z359.11-2014 7089XL ANSI Z359.11-2014 8021FNXL ANSI Z359.11-2014 7091BFDL OSHA 1926.502 8021M OSHA 1926.502 7091BFDXL OSHA 1926.502 8021M OSHA 1926.502 7092BFDRX OSHA 1926.502 8026X/2X OSHA 1926.502 7092BFDRX OSHA 1926.502 8060B OSHA 1926.502 7092BFDRX OSHA 1926.502 8070L ANSI Z359.11-2014 7092BFDRX OSHA 1926.502 8070L ANSI Z359.11-2014	7089BQL	ANSI Z359.11-2014		8021BT2X	OSHA 1926.502	
7089BQXL ANSI 2359.11-2014 8021FN2X ANSI 2359.11-2014 7089BS ANSI 2359.11-2014 8021FN1X ANSI 2359.11-2014 7089EXL ANSI 2359.11-2014 8021FNL ANSI 2359.11-2014 7089L ANSI 2359.11-2014 8021FNM ANSI 2359.11-2014 7089M ANSI 2359.11-2014 8021FNXL ANSI 2359.11-2014 7089XL ANSI 2359.11-2014 8021L OSHA 1926.502 7091BFDL OSHA 1926.502 8021M OSHA 1926.502 7091BFDXL OSHA 1926.502 8021XL OSHA 1926.502 7092BFDR2X OSHA 1926.502 8021XL OSHA 1926.502 7092BFDRL OSHA 1926.502 8060B OSHA 1926.502 7092BFDRL OSHA 1926.502 8063B OSHA 1926.502 7092BFDRX OSHA 1926.502 8070L ANSI 2359.11-2014 7092BFDRX OSHA 1926.502 8070M ANSI 2359.11-2014 7092BFDRX OSHA 1926.502 8070M ANSI 2359.11-2014 7092BL ANSI 2359.11-2014 8070M ANSI 2359.11-2014 <td< td=""><td>7089BQM</td><td>ANSI Z359.11-2014</td><td></td><td>8021BTM</td><td>OSHA 1926.502</td><td></td></td<>	7089BQM	ANSI Z359.11-2014		8021BTM	OSHA 1926.502	
7089BS ANSI 2359.11-2014 8021FN1X ANSI 2359.11-2014 7089BXL ANSI 2359.11-2014 8021FNL ANSI 2359.11-2014 7089L ANSI 2359.11-2014 8021FNM ANSI 2359.11-2014 7089M ANSI 2359.11-2014 8021FNXL ANSI 2359.11-2014 7089S ANSI 2359.11-2014 8021FNXL ANSI 2359.11-2014 7089XL ANSI 2359.11-2014 8021L OSHA 1926.502 7091BFDL OSHA 1926.502 8021M OSHA 1926.502 7091BFDXL OSHA 1926.502 8021XL OSHA 1926.502 7091SFD OSHA 1926.502 8021XL OSHA 1926.502 7092BFDRXL OSHA 1926.502 8026X/2X OSHA 1926.502 7092BFDRXL OSHA 1926.502 8060B OSHA 1926.502 7092BFDRX OSHA 1926.502 8070B ANSI 2359.11-2014 7092BFDRXL OSHA 1926.502 8070M ANSI 2359.11-2014 7092BFDRXL OSHA 1926.502 8070M ANSI 2359.11-2014 7092BL ANSI 2359.11-2014 8070R ANSI 2359.11-2014 <t< td=""><td>7089BQS</td><td>ANSI Z359.11-2014</td><td></td><td>8021BTXL</td><td>OSHA 1926.502</td><td></td></t<>	7089BQS	ANSI Z359.11-2014		8021BTXL	OSHA 1926.502	
7089BXL ANSI Z359.11-2014 8021FNL ANSI Z359.11-2014 7089L ANSI Z359.11-2014 8021FNM ANSI Z359.11-2014 7089M ANSI Z359.11-2014 8021FNXL ANSI Z359.11-2014 7089S ANSI Z359.11-2014 8021FNXL ANSI Z359.11-2014 7089XL ANSI Z359.11-2014 8021L OSHA 1926.502 7091BFDL OSHA 1926.502 8021M OSHA 1926.502 7091BFDXL OSHA 1926.502 8021XL OSHA 1926.502 7091SFD OSHA 1926.502 8021XL OSHA 1926.502 7092BFDRZX OSHA 1926.502 8026K/ZX OSHA 1926.502 7092BFDRL OSHA 1926.502 8060B OSHA 1926.502 7092BFDRN OSHA 1926.502 8063B OSHA 1926.502 7092BFDRXL OSHA 1926.502 8070M ANSI Z359.11-2014 7092BFDRXL OSHA 1926.502 8070M ANSI Z359.11-2014 7092BL ANSI Z359.11-2014 8070M ANSI Z359.11-2014 7092BL ANSI Z359.11-2014 8070RL ANSI Z359.11-2014 7093B	7089BQXL	ANSI Z359.11-2014		8021FN2X	ANSI Z359.11-2014	
7089L ANSI Z359.11-2014 8021FNM ANSI Z359.11-2014 7089M ANSI Z359.11-2014 8021FNX ANSI Z359.11-2014 7089S ANSI Z359.11-2014 8021FNXL ANSI Z359.11-2014 7089XL ANSI Z359.11-2014 8021L OSHA 1926.502 7091BFDL OSHA 1926.502 8021M OSHA 1926.502 7091BFDXL OSHA 1926.502 8021XL OSHA 1926.502 7091SFD OSHA 1926.502 8021XL OSHA 1926.502 7092BFDRZX OSHA 1926.502 8026K/ZX OSHA 1926.502 7092BFDRL OSHA 1926.502 8060B OSHA 1926.502 7092BFDRS OSHA 1926.502 8070L ANSI Z359.11-2014 7092BFDRXL OSHA 1926.502 8070L ANSI Z359.11-2014 7092BL ANSI Z359.11-2014 8070RL ANSI Z359.11-2014 7092BM ANSI Z359.11-2014 8070RX ANSI Z359.11-2014 7092BXL ANSI Z359.11-2014 8070RXL ANSI Z359.11-2014 7093BX ANSI Z359.11-2014 8070XL ANSI Z359.11-2014	7089BS	ANSI Z359.11-2014		8021FN3X	ANSI Z359.11-2014	
7089M ANSI 2359.11-2014 8021FNS ANSI 2359.11-2014 7089S ANSI 2359.11-2014 8021FNXL ANSI 2359.11-2014 7089XL ANSI 2359.11-2014 8021L OSHA 1926.502 7091BFDL OSHA 1926.502 8021M OSHA 1926.502 7091BFDXL OSHA 1926.502 8021XL OSHA 1926.502 7092BFDRDX OSHA 1926.502 8026X/2X OSHA 1926.502 7092BFDRL OSHA 1926.502 8060B OSHA 1926.502 7092BFDRM OSHA 1926.502 8063B OSHA 1926.502 7092BFDRS OSHA 1926.502 8070L ANSI 2359.11-2014 7092BFDRXL OSHA 1926.502 8070M ANSI 2359.11-2014 7092BL ANSI 2359.11-2014 8070RL ANSI 2359.11-2014 7092BL ANSI 2359.11-2014 8070RM ANSI 2359.11-2014 7092BXL ANSI 2359.11-2014 8070RXL ANSI 2359.11-2014 7093B3X ANSI 2359.11-2014 8070XL ANSI 2359.11-2014 7093BM ANSI 2359.11-2014 8073FDL ANSI 2359.11-2014 <	7089BXL	ANSI Z359.11-2014		8021FNL	ANSI Z359.11-2014	
7089S ANSI Z359.11-2014 8021FNXL ANSI Z359.11-2014 7089XL ANSI Z359.11-2014 8021L OSHA 1926.502 7091BFDL OSHA 1926.502 8021M OSHA 1926.502 7091BFDXL OSHA 1926.502 8021S OSHA 1926.502 7091SFD OSHA 1926.502 8021XL OSHA 1926.502 7092BFDR2X OSHA 1926.502 8060B OSHA 1926.502 7092BFDRL OSHA 1926.502 8060B OSHA 1926.502 7092BFDRS OSHA 1926.502 8070L ANSI Z359.11-2014 7092BFDRXL OSHA 1926.502 8070L ANSI Z359.11-2014 7092BL ANSI Z359.11-2014 8070ML ANSI Z359.11-2014 7092BM ANSI Z359.11-2014 8070RM ANSI Z359.11-2014 7092BXL ANSI Z359.11-2014 8070RXL ANSI Z359.11-2014 7093B3X ANSI Z359.11-2014 8070XL ANSI Z359.11-2014 7093BM ANSI Z359.11-2014 8070XL ANSI Z359.11-2014 7093BS ANSI Z359.11-2014 8073FDX ANSI Z359.11-2014 70	7089L	ANSI Z359.11-2014		8021FNM	ANSI Z359.11-2014	
7089XL ANSI Z359.11-2014 8021L OSHA 1926.502 7091BFDL OSHA 1926.502 8021M OSHA 1926.502 7091BFDXL OSHA 1926.502 8021S OSHA 1926.502 7091SFD OSHA 1926.502 8021XL OSHA 1926.502 7092BFDR2X OSHA 1926.502 8026X/2X OSHA 1926.502 7092BFDRL OSHA 1926.502 8060B OSHA 1926.502 7092BFDRM OSHA 1926.502 8063B OSHA 1926.502 7092BFDRS OSHA 1926.502 8070L ANSI Z359.11-2014 7092BL ANSI Z359.11-2014 8070M ANSI Z359.11-2014 7092BL ANSI Z359.11-2014 8070RM ANSI Z359.11-2014 7092BS ANSI Z359.11-2014 8070RX ANSI Z359.11-2014 7093BSZ ANSI Z359.11-2014 8070RX ANSI Z359.11-2014 7093BL ANSI Z359.11-2014 8070XL ANSI Z359.11-2014 7093BM ANSI Z359.11-2014 8070XL ANSI Z359.11-2014 7093BS ANSI Z359.11-2014 8073FDX ANSI Z359.11-2014 7093BS </td <td>7089M</td> <td>ANSI Z359.11-2014</td> <td></td> <td>8021FNS</td> <td>ANSI Z359.11-2014</td> <td></td>	7089M	ANSI Z359.11-2014		8021FNS	ANSI Z359.11-2014	
7091BFDL OSHA 1926.502 8021M OSHA 1926.502 7091BFDXL OSHA 1926.502 8021S OSHA 1926.502 7091SFD OSHA 1926.502 8021XL OSHA 1926.502 7092BFDR2X OSHA 1926.502 8026X/2X OSHA 1926.502 7092BFDRL OSHA 1926.502 8060B OSHA 1926.502 7092BFDRS OSHA 1926.502 8070L ANSI Z359.11-2014 7092BFDRXL OSHA 1926.502 8070M ANSI Z359.11-2014 7092BL ANSI Z359.11-2014 8070RL ANSI Z359.11-2014 7092BS ANSI Z359.11-2014 8070RM ANSI Z359.11-2014 7092BXL ANSI Z359.11-2014 8070RXL ANSI Z359.11-2014 7093BX ANSI Z359.11-2014 8070XL ANSI Z359.11-2014 7093BL ANSI Z359.11-2014 8073FDL ANSI Z359.11-2014 7093BS ANSI Z359.11-2014 8073FDX ANSI Z359.11-2014 7093BS ANSI Z359.11-2014 8073FDX ANSI Z359.11-2014 7093BS ANSI Z359.11-2014 8073FDX ANSI Z359.11-2014	7089S	ANSI Z359.11-2014		8021FNXL	ANSI Z359.11-2014	
7091BFDXL OSHA 1926.502 8021S OSHA 1926.502 7091SFD OSHA 1926.502 8021XL OSHA 1926.502 7092BFDR2X OSHA 1926.502 8026X/2X OSHA 1926.502 7092BFDRL OSHA 1926.502 8060B OSHA 1926.502 7092BFDRS OSHA 1926.502 8070L ANSI Z359.11-2014 7092BFDRXL OSHA 1926.502 8070M ANSI Z359.11-2014 7092BL ANSI Z359.11-2014 8070RL ANSI Z359.11-2014 7092BS ANSI Z359.11-2014 8070RM ANSI Z359.11-2014 7092BXL ANSI Z359.11-2014 8070RXL ANSI Z359.11-2014 7093BX ANSI Z359.11-2014 8070RXL ANSI Z359.11-2014 7093BL ANSI Z359.11-2014 8070XL ANSI Z359.11-2014 7093BM ANSI Z359.11-2014 8073FDL ANSI Z359.11-2014 7093BS ANSI Z359.11-2014 8073FDX ANSI Z359.11-2014 7093BS ANSI Z359.11-2014 8073FDX ANSI Z359.11-2014 7093BS ANSI Z359.11-2014 8073FDX ANSI Z359.11-2014 <t< td=""><td>7089XL</td><td>ANSI Z359.11-2014</td><td></td><td>8021L</td><td>OSHA 1926.502</td><td></td></t<>	7089XL	ANSI Z359.11-2014		8021L	OSHA 1926.502	
7091SFD OSHA 1926.502 8021XL OSHA 1926.502 7092BFDR2X OSHA 1926.502 8026X/2X OSHA 1926.502 7092BFDRL OSHA 1926.502 8060B OSHA 1926.502 7092BFDRM OSHA 1926.502 8063B OSHA 1926.502 7092BFDRS OSHA 1926.502 8070L ANSI 2359.11-2014 7092BFDRXL OSHA 1926.502 8070M ANSI 2359.11-2014 7092BL ANSI 2359.11-2014 8070RL ANSI 2359.11-2014 7092BM ANSI 2359.11-2014 8070RM ANSI 2359.11-2014 7092BS ANSI 2359.11-2014 8070RXL ANSI 2359.11-2014 7093BXL ANSI 2359.11-2014 8070RXL ANSI 2359.11-2014 7093BL ANSI 2359.11-2014 8070XL ANSI 2359.11-2014 7093BM ANSI 2359.11-2014 8073FDL ANSI 2359.11-2014 7093BS ANSI 2359.11-2014 8073FDX ANSI 2359.11-2014 7093BX ANSI 2359.11-2014 8073FDX ANSI 2359.11-2014 7093BS ANSI 2359.11-2014 8073FDX ANSI 2359.11-2014 <t< td=""><td>7091BFDL</td><td>OSHA 1926.502</td><td></td><td>8021M</td><td>OSHA 1926.502</td><td></td></t<>	7091BFDL	OSHA 1926.502		8021M	OSHA 1926.502	
7092BFDR2X OSHA 1926.502 8026X/2X OSHA 1926.502 7092BFDRL OSHA 1926.502 8060B OSHA 1926.502 7092BFDRS OSHA 1926.502 8063B OSHA 1926.502 7092BFDRXL OSHA 1926.502 8070L ANSI Z359.11-2014 7092BL ANSI Z359.11-2014 8070RL ANSI Z359.11-2014 7092BM ANSI Z359.11-2014 8070RM ANSI Z359.11-2014 7092BS ANSI Z359.11-2014 8070RS ANSI Z359.11-2014 7092BXL ANSI Z359.11-2014 8070RXL ANSI Z359.11-2014 7093B2X ANSI Z359.11-2014 8070S ANSI Z359.11-2014 7093B1 ANSI Z359.11-2014 8073FDL ANSI Z359.11-2014 7093BM ANSI Z359.11-2014 8073FDL ANSI Z359.11-2014 7093BS ANSI Z359.11-2014 8073FDS ANSI Z359.11-2014 7093BXL ANSI Z359.11-2014 8073FDS ANSI Z359.11-2014 7093BS ANSI Z359.11-2014 8073FDS ANSI Z359.11-2014 7093BSL ANSI Z359.11-2014 8073FDS ANSI Z359.11-2014	7091BFDXL	OSHA 1926.502		8021S	OSHA 1926.502	
7092BFDRL OSHA 1926.502 8060B OSHA 1926.502 7092BFDRS OSHA 1926.502 8063B OSHA 1926.502 7092BFDRXL OSHA 1926.502 8070L ANSI Z359.11-2014 7092BL ANSI Z359.11-2014 8070RL ANSI Z359.11-2014 7092BM ANSI Z359.11-2014 8070RM ANSI Z359.11-2014 7092BS ANSI Z359.11-2014 8070RS ANSI Z359.11-2014 7092BXL ANSI Z359.11-2014 8070RXL ANSI Z359.11-2014 7093B2X ANSI Z359.11-2014 8070S ANSI Z359.11-2014 7093B1 ANSI Z359.11-2014 8070KL ANSI Z359.11-2014 7093BM ANSI Z359.11-2014 8073FDL ANSI Z359.11-2014 7093BS ANSI Z359.11-2014 8073FDS ANSI Z359.11-2014 7093BSL ANSI Z359.11-2014 8073FDS ANSI Z359.11-2014	7091SFD	OSHA 1926.502		8021XL	OSHA 1926.502	
7092BFDRM OSHA 1926.502 8063B OSHA 1926.502 7092BFDRS OSHA 1926.502 8070L ANSI Z359.11-2014 7092BFDRXL OSHA 1926.502 8070M ANSI Z359.11-2014 7092BL ANSI Z359.11-2014 8070RL ANSI Z359.11-2014 7092BM ANSI Z359.11-2014 8070RM ANSI Z359.11-2014 7092BS ANSI Z359.11-2014 8070RS ANSI Z359.11-2014 7092BXL ANSI Z359.11-2014 8070RXL ANSI Z359.11-2014 7093B2X ANSI Z359.11-2014 8070S ANSI Z359.11-2014 7093B1 ANSI Z359.11-2014 8073FDL ANSI Z359.11-2014 7093BM ANSI Z359.11-2014 8073FDM ANSI Z359.11-2014 7093BS ANSI Z359.11-2014 8073FDS ANSI Z359.11-2014 7093BXL ANSI Z359.11-2014 8073FDXL ANSI Z359.11-2014	7092BFDR2X	OSHA 1926.502		8026X/2X	OSHA 1926.502	
7092BFDRS OSHA 1926.502 8070L ANSI Z359.11-2014 7092BFDRXL OSHA 1926.502 8070M ANSI Z359.11-2014 7092BL ANSI Z359.11-2014 8070RL ANSI Z359.11-2014 7092BM ANSI Z359.11-2014 8070RM ANSI Z359.11-2014 7092BS ANSI Z359.11-2014 8070RS ANSI Z359.11-2014 7092BXL ANSI Z359.11-2014 8070RXL ANSI Z359.11-2014 7093B2X ANSI Z359.11-2014 8070S ANSI Z359.11-2014 7093B3X ANSI Z359.11-2014 8070KL ANSI Z359.11-2014 7093BL ANSI Z359.11-2014 8073FDL ANSI Z359.11-2014 7093BS ANSI Z359.11-2014 8073FDS ANSI Z359.11-2014 7093BXL ANSI Z359.11-2014 8073FDXL ANSI Z359.11-2014	7092BFDRL	OSHA 1926.502		8060B	OSHA 1926.502	
7092BFDRXL OSHA 1926.502 8070M ANSI Z359.11-2014 7092BL ANSI Z359.11-2014 8070RL ANSI Z359.11-2014 7092BM ANSI Z359.11-2014 8070RM ANSI Z359.11-2014 7092BS ANSI Z359.11-2014 8070RS ANSI Z359.11-2014 7092BXL ANSI Z359.11-2014 8070RXL ANSI Z359.11-2014 7093B2X ANSI Z359.11-2014 8070S ANSI Z359.11-2014 7093B3X ANSI Z359.11-2014 8070KL ANSI Z359.11-2014 7093BL ANSI Z359.11-2014 8073FDL ANSI Z359.11-2014 7093BS ANSI Z359.11-2014 8073FDS ANSI Z359.11-2014 7093BXL ANSI Z359.11-2014 8073FDS ANSI Z359.11-2014 8073FDXL ANSI Z359.11-2014 8073FDXL ANSI Z359.11-2014	7092BFDRM	OSHA 1926.502		8063B	OSHA 1926.502	
7092BL ANSI Z359.11-2014 8070RL ANSI Z359.11-2014 7092BM ANSI Z359.11-2014 8070RM ANSI Z359.11-2014 7092BS ANSI Z359.11-2014 8070RS ANSI Z359.11-2014 7092BXL ANSI Z359.11-2014 8070RXL ANSI Z359.11-2014 7093B2X ANSI Z359.11-2014 8070S ANSI Z359.11-2014 7093B3X ANSI Z359.11-2014 8070XL ANSI Z359.11-2014 7093BL ANSI Z359.11-2014 8073FDL ANSI Z359.11-2014 7093BM ANSI Z359.11-2014 8073FDM ANSI Z359.11-2014 7093BS ANSI Z359.11-2014 8073FDS ANSI Z359.11-2014 7093BXL ANSI Z359.11-2014 8073FDXL ANSI Z359.11-2014	7092BFDRS	OSHA 1926.502		8070L	ANSI Z359.11-2014	
7092BM ANSI Z359.11-2014 8070RM ANSI Z359.11-2014 7092BS ANSI Z359.11-2014 8070RS ANSI Z359.11-2014 7092BXL ANSI Z359.11-2014 8070RXL ANSI Z359.11-2014 7093B2X ANSI Z359.11-2014 8070S ANSI Z359.11-2014 7093B3X ANSI Z359.11-2014 8070XL ANSI Z359.11-2014 7093BL ANSI Z359.11-2014 8073FDL ANSI Z359.11-2014 7093BM ANSI Z359.11-2014 8073FDM ANSI Z359.11-2014 7093BS ANSI Z359.11-2014 8073FDS ANSI Z359.11-2014 7093BXL ANSI Z359.11-2014 8073FDXL ANSI Z359.11-2014	7092BFDRXL	OSHA 1926.502		8070M	ANSI Z359.11-2014	
7092BS ANSI Z359.11-2014 8070RS ANSI Z359.11-2014 7092BXL ANSI Z359.11-2014 8070RXL ANSI Z359.11-2014 7093B2X ANSI Z359.11-2014 8070S ANSI Z359.11-2014 7093B3X ANSI Z359.11-2014 8070XL ANSI Z359.11-2014 7093BL ANSI Z359.11-2014 8073FDL ANSI Z359.11-2014 7093BM ANSI Z359.11-2014 8073FDM ANSI Z359.11-2014 7093BS ANSI Z359.11-2014 8073FDS ANSI Z359.11-2014 7093BXL ANSI Z359.11-2014 8073FDXL ANSI Z359.11-2014	7092BL	ANSI Z359.11-2014		8070RL	ANSI Z359.11-2014	
7092BXL ANSI Z359.11-2014 8070RXL ANSI Z359.11-2014 7093B2X ANSI Z359.11-2014 8070S ANSI Z359.11-2014 7093B3X ANSI Z359.11-2014 8070XL ANSI Z359.11-2014 7093BL ANSI Z359.11-2014 8073FDL ANSI Z359.11-2014 7093BM ANSI Z359.11-2014 8073FDM ANSI Z359.11-2014 7093BS ANSI Z359.11-2014 8073FDS ANSI Z359.11-2014 7093BXL ANSI Z359.11-2014 8073FDXL ANSI Z359.11-2014	7092BM	ANSI Z359.11-2014		8070RM	ANSI Z359.11-2014	
7093B2X ANSI Z359.11-2014 8070S ANSI Z359.11-2014 7093B3X ANSI Z359.11-2014 8070XL ANSI Z359.11-2014 7093BL ANSI Z359.11-2014 8073FDL ANSI Z359.11-2014 7093BM ANSI Z359.11-2014 8073FDM ANSI Z359.11-2014 7093BS ANSI Z359.11-2014 8073FDS ANSI Z359.11-2014 7093BXL ANSI Z359.11-2014 8073FDXL ANSI Z359.11-2014	7092BS	ANSI Z359.11-2014		8070RS	ANSI Z359.11-2014	
7093B3X ANSI Z359.11-2014 8070XL ANSI Z359.11-2014 7093BL ANSI Z359.11-2014 8073FDL ANSI Z359.11-2014 7093BM ANSI Z359.11-2014 8073FDM ANSI Z359.11-2014 7093BS ANSI Z359.11-2014 8073FDS ANSI Z359.11-2014 7093BXL ANSI Z359.11-2014 8073FDXL ANSI Z359.11-2014	7092BXL	ANSI Z359.11-2014		8070RXL	ANSI Z359.11-2014	
7093BL ANSI Z359.11-2014 8073FDL ANSI Z359.11-2014 7093BM ANSI Z359.11-2014 8073FDM ANSI Z359.11-2014 7093BS ANSI Z359.11-2014 8073FDS ANSI Z359.11-2014 7093BXL ANSI Z359.11-2014 8073FDXL ANSI Z359.11-2014	7093B2X	ANSI Z359.11-2014		8070S	ANSI Z359.11-2014	
7093BM ANSI Z359.11-2014 8073FDM ANSI Z359.11-2014 7093BS ANSI Z359.11-2014 8073FDS ANSI Z359.11-2014 7093BXL ANSI Z359.11-2014 8073FDXL ANSI Z359.11-2014	7093B3X	ANSI Z359.11-2014		8070XL	ANSI Z359.11-2014	
7093BS ANSI Z359.11-2014 8073FDS ANSI Z359.11-2014 7093BXL ANSI Z359.11-2014 8073FDXL ANSI Z359.11-2014	7093BL	ANSI Z359.11-2014		8073FDL	ANSI Z359.11-2014	
7093BXL ANSI Z359.11-2014 8073FDXL ANSI Z359.11-2014	7093BM	ANSI Z359.11-2014		8073FDM	ANSI Z359.11-2014	
	7093BS	ANSI Z359.11-2014		8073FDS	ANSI Z359.11-2014	
7099B2X ANSI Z359.11-2014 8073L ANSI Z359.11-2014	7093BXL	ANSI Z359.11-2014		8073FDXL	ANSI Z359.11-2014	
	7099B2X	ANSI Z359.11-2014		8073L	ANSI Z359.11-2014	

Item Number	ANSI Compliance	CSA Compliance	Item Number	ANSI Compliance	CSA Compliance
8073M	ANSI Z359.11-2014		8092AS	ANSI Z359.11-2014	
8073QCL	ANSI Z359.11-2014		8092AXL	ANSI Z359.11-2014	
8073QCM	ANSI Z359.11-2014		8092BL	ANSI Z359.11-2014	
8073QCS	ANSI Z359.11-2014		8092BM	ANSI Z359.11-2014	
8073QCXL	ANSI Z359.11-2014		8092BS	ANSI Z359.11-2014	
8073R2X	ANSI Z359.11-2014		8092BXL	ANSI Z359.11-2014	
8073RFDL	ANSI Z359.11-2014		8097XL	ANSI Z359.11-2014	
8073RFDM	ANSI Z359.11-2014		8099BL	ANSI Z359.11-2014	
8073RFDS	ANSI Z359.11-2014		8099BM	ANSI Z359.11-2014	
8073RFDXL	ANSI Z359.11-2014		8099BS	ANSI Z359.11-2014	
8073RL	ANSI Z359.11-2014		8099BXL	ANSI Z359.11-2014	
8073RM	ANSI Z359.11-2014		A7016	ANSI Z359.11-2014	CSA Z259.10-2018
8073RS	ANSI Z359.11-2014		A7016X/2X	ANSI Z359.11-2014	CSA Z259.10-2018
8073RXL	ANSI Z359.11-2014		AG7023	ANSI Z359.11-2014	
8073S	ANSI Z359.11-2014		AG70232X	ANSI Z359.11-2014	
8073XL	ANSI Z359.11-2014		AG7023XL	ANSI Z359.11-2014	
8076B	ANSI Z359.11-2014		CC7021B	ANSI Z359.11-2014	
8076B2X	ANSI Z359.11-2014		CC7021B2X	ANSI Z359.11-2014	
8076CRL	ANSI Z359.11-2014		CC7021BXL	ANSI Z359.11-2014	
8076CRM	ANSI Z359.11-2014		CC7035B2X	ANSI Z359.11-2014	
8076CRS	ANSI Z359.11-2014		CC7035B3X	ANSI Z359.11-2014	
8076CRXL	ANSI Z359.11-2014		CC7035BL	ANSI Z359.11-2014	
8076DR2X	ANSI Z359.11-2014		CC7035BM	ANSI Z359.11-2014	
8076DRL	ANSI Z359.11-2014		CC7035BS	ANSI Z359.11-2014	
8076DRM	ANSI Z359.11-2014		CC7035BXL	ANSI Z359.11-2014	
8076DRS	ANSI Z359.11-2014		DS7007	ANSI Z359.11-2014	
8076DRXL	ANSI Z359.11-2014		DS7016	ANSI Z359.11-2014	
8076FR2X	ANSI Z359.11-2014		DS7078LX	ANSI Z359.11-2014	
8076FRL	ANSI Z359.11-2014		DS7078SM	ANSI Z359.11-2014	
8076FRM	ANSI Z359.11-2014		A7008	ANSI Z359.11-2014	CSA Z259.10-2018
8076FRS	ANSI Z359.11-2014		A7008XL	ANSI Z359.11-2014	CSA Z259.10-2018
8076FRXL	ANSI Z359.11-2014		70063X	ANSI Z359.11-2014	CSA Z259.10-2018
8076FRXS	ANSI Z359.11-2014		7016SML	ANSI Z359.11-2014	CSA Z259.10-2018
8076R2X	ANSI Z359.11-2014		7010BSM	ANSI Z359.11-2014	
8076R3X	ANSI Z359.11-2014		7047DQC2X	ANSI Z359.11-2014	
8076RL	ANSI Z359.11-2014		7047DQCL	ANSI Z359.11-2014	
8076RM	ANSI Z359.11-2014		7047DQCM	ANSI Z359.11-2014	
8076RS	ANSI Z359.11-2014		7047DQCS	ANSI Z359.11-2014	
8076RXL	ANSI Z359.11-2014		7047DQCXL	ANSI Z359.11-2014	
8076XL	ANSI Z359.11-2014		7008XS	ANSI Z359.11-2014	CSA Z259.10-2018
8081L	OSHA 1926.502		7006B2X	ANSI Z359.11-2014	
8081M	OSHA 1926.502		7006B3X	ANSI Z359.11-2014	
80815	OSHA 1926.502		7006BLX	ANSI Z359.11-2014	
8081XL	OSHA 1926.502		7006BSM	ANSI Z359.11-2014	
8084L	OSHA 1926.502		7006BXS	ANSI Z359.11-2014	
8084M	OSHA 1926.502		7008B2X	ANSI Z359.11-2014	
80845	OSHA 1926.502		7008BLX	ANSI Z359.11-2014	
8084XL	OSHA 1926.502		7008BSM	ANSI Z359.11-2014	
8092AL	ANSI Z359.11-2014		7009B2X	ANSI Z359.11-2014	
8092AM	ANSI Z359.11-2014		7009BLX	ANSI Z359.11-2014	
			-	-	

TOO9BXS	Item Number	ANSI Compliance	CSA Compliance	Item Number	ANSI Compliance	CSA Compliance
T01082X	7009BSM	ANSI Z359.11-2014		7047FQCXL	ANSI Z359.11-2014	
7010BIX ANSI 2359.11-2014 7010BIX ANSI 2359.11-2014 80730C3X ANSI 2359.11-2014 7070BB3X ANSI 2359.11-2014 80730C3X ANSI 2359.11-2014 80730C3X ANSI 2359.11-2014 8073R3X ANSI 2359.11-2014 8073R3X ANSI 2359.11-2014 8073R3X ANSI 2359.11-2014 8073R3X ANSI 2359.11-2014 8073R3X ANSI 2359.11-2014 8073R3X ANSI 2359.11-2014 8123BQCX ANSI 2359.11-2014 7016BFD2X ANSI 2359.11-2014 8123BQCX ANSI 2359.11-2014 8124BQCX ANSI 2359.11-2014 8124BQCX ANSI 2359.11-2014 8124BQCX ANSI 2359.11-2014 8124BQCX ANSI 2359.11-2014 8	7009BXS	ANSI Z359.11-2014		70482X	ANSI Z359.11-2014	
TO10BLX	7010B2X	ANSI Z359.11-2014		7086B3X	ANSI Z359.11-2014	
TO10BXS	7010B3X	ANSI Z359.11-2014		7092BFDR3X		
707883X ANSI 2359.11-2014 7008BE ANSI 2359.11-2014 7016BFDX ANSI 2359.11-2014 7016BFDX ANSI 2359.11-2014 7016BFDA ANSI 2359.11-2014 7016BFDA ANSI 2359.11-2014 7016BFDA ANSI 2359.11-2014 7016BFDM ANSI 2359.11-2014 7016BFDA ANSI 2359.11-2014 7016BFDA ANSI 2359.11-2014 7016BFDA ANSI 2359.11-2014 7016BFDA ANSI 2359.11-2014 7016BFDX ANSI 2359.11-2014 7016BFDX ANSI 2359.11-2014 7016BFDX ANSI 2359.11-2014 7016BFDX ANSI 2359.11-2014 7016BFDX ANSI 2359.11-2014 7016BFDX ANSI 2359.11-2014 7016BFDX ANSI 2359.11-2014 8123BQCX ANSI 2359.11-2014 8123BQCX ANSI 2359.11-2014 8123BQCX ANSI 2359.11-2014 7035BMA ANSI 2359.11-2014 7035DM ANSI 2359.11-2014 7035FDX ANSI 2359.11-2014 7035GDX ANSI 2359.11-2014 7035GCX ANSI 2359.11-2014 7035GCX ANSI 2359.11-2014 7035GCX ANSI 2359.11-2014 7035GCX ANSI 2359.11-2014 7035GCX ANSI 2359.11-2014 7035GCX ANSI 2359.11-2014 7035GCX ANSI 2359.11-2014 7035GCX ANSI 2359.11-2014 7035GCX ANSI 2359.11-2014 81243DQCX ANSI 2359.11-2014 7035GCX ANSI 2359.11-2014 81243DQCX ANSI 2359.11-2014 7035GCX ANSI 2359.11-2014 81243DQCX ANSI 2359.11-2014 70403DXA ANSI 2359.11-2014 81243DQCX ANSI 2359.11-2014 70403DXA ANSI 2359.11-2014 8124BDQCX ANSI 2359.11-2014 8124BDQCX ANSI 2359.11-2014 8124BDQCX ANSI 2359.11-2014 7047BFDQX ANSI 2359.11-2014 8124BDQCX ANSI 2359.11-2014 8124	7010BLX	ANSI Z359.11-2014		8073QC2X	ANSI Z359.11-2014	
7008BE ANSI 2359.11-2014 8073R4X ANSI 2359.11-2014 7016BFD3X ANSI 2359.11-2014 8123BQC3X ANSI 2359.11-2014 7016BFDL ANSI 2359.11-2014 8123BQC3X ANSI 2359.11-2014 7016BFDM ANSI 2359.11-2014 8123BQCX ANSI 2359.11-2014 7016BFDM ANSI 2359.11-2014 8123BQCX ANSI 2359.11-2014 7016BFDX ANSI 2359.11-2014 8123BQCX ANSI 2359.11-2014 7016BFDX ANSI 2359.11-2014 8123BQCX ANSI 2359.11-2014 7016BFDX ANSI 2359.11-2014 8123BQCX ANSI 2359.11-2014 7021BFDX ANSI 2359.11-2014 8123BQCX ANSI 2359.11-2014 7035DM ANSI 2359.11-2014 8123QCX ANSI 2359.11-2014 7035GX ANSI 2359.11-2014 81243DQCX ANSI 2359.11-2014 70403DXX ANSI 2359.11-2014 8	7010BXS	ANSI Z359.11-2014		8073QC3X	ANSI Z359.11-2014	
T016BFD2X	7078B3X	ANSI Z359.11-2014		8073R3X	ANSI Z359.11-2014	
T016BFD3X	7008BE	ANSI Z359.11-2014		8073R4X	ANSI Z359.11-2014	
7016BFDL ANSI 2359.11-2014 8123BQCL ANSI 2359.11-2014 7016BFDM ANSI 2359.11-2014 8123BQCM ANSI 2359.11-2014 7016BFDKI ANSI 2359.11-2014 8123BQCX ANSI 2359.11-2014 7016BFDX ANSI 2359.11-2014 8123BQCX ANSI 2359.11-2014 7035BFDX ANSI 2359.11-2014 8123BQCX ANSI 2359.11-2014 7035DXL ANSI 2359.11-2014 8123QCX ANSI 2359.11-2014 7035DXL ANSI 2359.11-2014 8123QCX ANSI 2359.11-2014 7035GX ANSI 2359.11-2014 81243DQCX ANSI 2359.11-2014 7035GX ANSI 2359.11-2014 81243DQCX ANSI 2359.11-2014 70403DX3 ANSI 2359.11-2014 81243DQCX ANSI 2359.11-2014 70403DX3 ANSI 2359.11-2014 8124	7016BFD2X	ANSI Z359.11-2014		8123BQC2X	ANSI Z359.11-2014	
To16BFDM	7016BFD3X	ANSI Z359.11-2014		8123BQC3X	ANSI Z359.11-2014	
To16BFDS	7016BFDL	ANSI Z359.11-2014		8123BQCL	ANSI Z359.11-2014	
To16BFDXL ANSI 2359.11-2014 S123BQCXL ANSI 2359.11-2014 S123BQCXS ANSI 2359.11-2014 S123BQCXS ANSI 2359.11-2014 S123BQCXS ANSI 2359.11-2014 S123BQCXS ANSI 2359.11-2014 S123BQCXS ANSI 2359.11-2014 S123BQCX ANSI 2359.11-2014 S123QCX ANSI 2359.11-2014 S1243DQCX ANSI 2359.11-2014 S12	7016BFDM	ANSI Z359.11-2014		8123BQCM	ANSI Z359.11-2014	
To16BFDXS	7016BFDS	ANSI Z359.11-2014		8123BQCS	ANSI Z359.11-2014	
7021BFD3X CSA 2259.10-2018 8123QCZX ANSI 2359.11-2014 7035DM ANSI 2359.11-2014 8123QCX ANSI 2359.11-2014 7035DXL ANSI 2359.11-2014 8123QCX ANSI 2359.11-2014 7035DXL ANSI 2359.11-2014 8123QCX ANSI 2359.11-2014 7035GXX ANSI 2359.11-2014 8123QCX ANSI 2359.11-2014 7035GX ANSI 2359.11-2014 8123QCX ANSI 2359.11-2014 7035GM ANSI 2359.11-2014 81243DQCX ANSI 2359.11-2014 7035GM ANSI 2359.11-2014 81243DQCX ANSI 2359.11-2014 7035GXL ANSI 2359.11-2014 81243DQCX ANSI 2359.11-2014 70403DXX ANSI 2359.11-2014 81243DQCX ANSI 2359.11-2014 70403DXX ANSI 2359.11-2014 81243DQCX ANSI 2359.11-2014 70403DXX ANSI 2359.11-2014 81243DQCX ANSI 2359.11-2014 70403DX ANSI 2359.11-2014 81248DQCX ANSI 2359.11-2014 70403DX ANSI 2359.11-2014 81248DQCX ANSI 2359.11-2014 70403DX ANSI 2359.11-2014	7016BFDXL	ANSI Z359.11-2014		8123BQCXL	ANSI Z359.11-2014	
7035B4X ANSI Z359.11-2014 8123QC3X ANSI Z359.11-2014 7035DM ANSI Z359.11-2014 8123QCL ANSI Z359.11-2014 7035DXL ANSI Z359.11-2014 8123QCM ANSI Z359.11-2014 7035DXS ANSI Z359.11-2014 8123QCX ANSI Z359.11-2014 7035G3X ANSI Z359.11-2014 8123QCX ANSI Z359.11-2014 7035GM ANSI Z359.11-2014 81243DQCX ANSI Z359.11-2014 7035GM ANSI Z359.11-2014 81243DQCX ANSI Z359.11-2014 7035GS ANSI Z359.11-2014 81243DQCX ANSI Z359.11-2014 7035GKL ANSI Z359.11-2014 81243DQCX ANSI Z359.11-2014 70403DX3 ANSI Z359.11-2014 81243DQCX ANSI Z359.11-2014 70403DX3 ANSI Z359.11-2014 81243DQCX ANSI Z359.11-2014 70403DX1 ANSI Z359.11-2014 81243DQCX ANSI Z359.11-2014 70403DX ANSI Z359.11-2014 812483DQCX ANSI Z359.11-2014 7040SM ANSI Z359.11-2014 812483DQCX ANSI Z359.11-2014 7040SA ANSI Z359.11-2014 <td< td=""><td>7016BFDXS</td><td>ANSI Z359.11-2014</td><td></td><td>8123BQCXS</td><td>ANSI Z359.11-2014</td><td></td></td<>	7016BFDXS	ANSI Z359.11-2014		8123BQCXS	ANSI Z359.11-2014	
7035DM ANSI 2359.11-2014 8123QCL ANSI 2359.11-2014 7035DXL ANSI 2359.11-2014 8123QCM ANSI 2359.11-2014 7035FDXS ANSI 2359.11-2014 8123QCX ANSI 2359.11-2014 7035G2X ANSI 2359.11-2014 8123QCX ANSI 2359.11-2014 7035GM ANSI 2359.11-2014 8123QCX ANSI 2359.11-2014 7035GM ANSI 2359.11-2014 81243DQCX ANSI 2359.11-2014 7035GXL ANSI 2359.11-2014 81243DQCX ANSI 2359.11-2014 7035GXL ANSI 2359.11-2014 81243DQCX ANSI 2359.11-2014 70403X3X ANSI 2359.11-2014 81243DQCX ANSI 2359.11-2014 70403DX3X ANSI 2359.11-2014 81243DQCX ANSI 2359.11-2014 70403DXA ANSI 2359.11-2014 81243DQCX ANSI 2359.11-2014 70403DX ANSI 2359.11-2014 812483DQCX ANSI 2359.11-2014 7040S ANSI 2359.11-2014 812483DQCX ANSI 2359.11-2014 7040SA ANSI 2359.11-2014 812483DQCX ANSI 2359.11-2014 7047BFDQX ANSI 2359.11-2014	7021BFD3X		CSA Z259.10-2018	8123QC2X	ANSI Z359.11-2014	
7035DXL ANSI 2359.11-2014 8123QCM ANSI 2359.11-2014 7035GXX ANSI 2359.11-2014 8123QCX ANSI 2359.11-2014 7035G3X ANSI 2359.11-2014 8123QCX ANSI 2359.11-2014 7035G3X ANSI 2359.11-2014 8123QCX ANSI 2359.11-2014 7035GM ANSI 2359.11-2014 81243DQCX ANSI 2359.11-2014 7035GS ANSI 2359.11-2014 81243DQCX ANSI 2359.11-2014 70402X3X ANSI 2359.11-2014 81243DQCX ANSI 2359.11-2014 70403DX3X ANSI 2359.11-2014 81248DQCX ANSI 2359.11-2014 70403DX3 ANSI 2359.11-2014 81248DQCX ANSI 2359.11-2014 70403DX3 ANSI 2359.11-2014 81248DQCX ANSI 2359.11-2014 70405WA ANSI 2359.11-2014 81248DQCX ANSI 2359.11-2014 70478FD2X ANSI 2359.11-2014 <td>7035B4X</td> <td>ANSI Z359.11-2014</td> <td></td> <td>8123QC3X</td> <td>ANSI Z359.11-2014</td> <td></td>	7035B4X	ANSI Z359.11-2014		8123QC3X	ANSI Z359.11-2014	
7035FDXS ANSI 2359.11-2014 8123QCS ANSI 2359.11-2014 7035G2X ANSI 2359.11-2014 8123QCX ANSI 2359.11-2014 7035G3X ANSI 2359.11-2014 8123QCX ANSI 2359.11-2014 7035GL ANSI 2359.11-2014 81243DQCX ANSI 2359.11-2014 7035GM ANSI 2359.11-2014 81243DQCX ANSI 2359.11-2014 7035GX ANSI 2359.11-2014 81243DQCX ANSI 2359.11-2014 70402X3X ANSI 2359.11-2014 81243DQCX ANSI 2359.11-2014 70403DXXI ANSI 2359.11-2014 81243DQCX ANSI 2359.11-2014 70403DXM ANSI 2359.11-2014 81243DQCX ANSI 2359.11-2014 70403DXS ANSI 2359.11-2014 81248DQCX ANSI 2359.11-2014 7040SM ANSI 2359.11-2014 81248DQCX ANSI 2359.11-2014 7040SM ANSI 2359.11-2014 81248DQCX ANSI 2359.11-2014 7047BFDQX ANSI 2359.11-2014 81248DQCX ANSI 2359.11-2014 7047BFDQX ANSI 2359.11-2014 81248DQCX ANSI 2359.11-2014 7047BFDQX ANSI 2359.11-2014	7035DM	ANSI Z359.11-2014		8123QCL	ANSI Z359.11-2014	
7035G2X ANSI 2359.11-2014 8123QCXL ANSI 2359.11-2014 7035G3X ANSI 2359.11-2014 8123QCXS ANSI 2359.11-2014 7035GL ANSI 2359.11-2014 81243DQC2X ANSI 2359.11-2014 7035GM ANSI 2359.11-2014 81243DQCX ANSI 2359.11-2014 7035GS ANSI 2359.11-2014 81243DQCM ANSI 2359.11-2014 70402X3X ANSI 2359.11-2014 81243DQCX ANSI 2359.11-2014 70403D2X3X ANSI 2359.11-2014 81243DQCX ANSI 2359.11-2014 70403DX1L ANSI 2359.11-2014 81248DQCX ANSI 2359.11-2014 70403DX3 ANSI 2359.11-2014 812483DQCX ANSI 2359.11-2014 70403DX1L ANSI 2359.11-2014 812483DQCX ANSI 2359.11-2014 70403DX5 ANSI 2359.11-2014 812483DQCX ANSI 2359.11-2014 70403DX6 ANSI 2359.11-2014 812483DQCX ANSI 2359.11-2014 7040XDX ANSI 2359.11-2014 812483DQCX ANSI 2359.11-2014 7040XDX ANSI 2359.11-2014 812483DQCX ANSI 2359.11-2014 70478FDQX ANSI 2359	7035DXL	ANSI Z359.11-2014		8123QCM	ANSI Z359.11-2014	
7035G3X ANSI 2359.11-2014 8123QCXS ANSI 2359.11-2014 7035GL ANSI 2359.11-2014 81243DQC2X ANSI 2359.11-2014 7035GM ANSI 2359.11-2014 81243DQC3X ANSI 2359.11-2014 7035GS ANSI 2359.11-2014 81243DQCM ANSI 2359.11-2014 70402X3X ANSI 2359.11-2014 81243DQCX ANSI 2359.11-2014 70403DX3X ANSI 2359.11-2014 81243DQCX ANSI 2359.11-2014 70403DX1X ANSI 2359.11-2014 81243DQCX ANSI 2359.11-2014 70403DXM ANSI 2359.11-2014 81243DQCX ANSI 2359.11-2014 70403DSM ANSI 2359.11-2014 812483DQCX ANSI 2359.11-2014 7040SM ANSI 2359.11-2014 812483DQCX ANSI 2359.11-2014 7040SM ANSI 2359.11-2014 812483DQCX ANSI 2359.11-2014 7047BFDX ANSI 2359.1	7035FDXS	ANSI Z359.11-2014		8123QCS	ANSI Z359.11-2014	
7035GL ANSI 2359.11-2014 81243DQC2X ANSI 2359.11-2014 7035GM ANSI 2359.11-2014 81243DQC3X ANSI 2359.11-2014 7035GS ANSI 2359.11-2014 81243DQCL ANSI 2359.11-2014 7035GXL ANSI 2359.11-2014 81243DQCM ANSI 2359.11-2014 70402X3X ANSI 2359.11-2014 81243DQCXL ANSI 2359.11-2014 70403DLXL ANSI 2359.11-2014 81243DQCXS ANSI 2359.11-2014 70403DSM ANSI 2359.11-2014 81248DQCXX ANSI 2359.11-2014 70403DXS ANSI 2359.11-2014 81248BDQCXX ANSI 2359.11-2014 7040XL ANSI 2359.11-2014 81248BDQCXX ANSI 2359.11-2014 7040SM ANSI 2359.11-2014 81248BDQCX ANSI 2359.11-2014 7040SM ANSI 2359.11-2014 81248BDQCX ANSI 2359.11-2014 7047BFDXX ANSI 2359.11-2014 81248BDQCX ANSI 2359.11-2014 7047BFDXX ANSI 2359.11-2014 8124BBDQCX ANSI 2359.11-2014 7047BFDAX ANSI 2359.11-2014 8124BQCX ANSI 2359.11-2014 7047BFDQCXX ANS	7035G2X	ANSI Z359.11-2014		8123QCXL	ANSI Z359.11-2014	
7035GM ANSI Z359.11-2014 81243DQC3X ANSI Z359.11-2014 7035GS ANSI Z359.11-2014 81243DQCL ANSI Z359.11-2014 70402X3X ANSI Z359.11-2014 81243DQCM ANSI Z359.11-2014 70403DZX3X ANSI Z359.11-2014 81243DQCXL ANSI Z359.11-2014 70403DLXL ANSI Z359.11-2014 81243DQCXS ANSI Z359.11-2014 70403DSM ANSI Z359.11-2014 812483DQCX ANSI Z359.11-2014 70403DXS ANSI Z359.11-2014 812483DQCX ANSI Z359.11-2014 7040XL ANSI Z359.11-2014 812483DQCX ANSI Z359.11-2014 7040XM ANSI Z359.11-2014 812483DQCM ANSI Z359.11-2014 7040XS ANSI Z359.11-2014 812483DQCX ANSI Z359.11-2014 7047BFD2X ANSI Z359.11-2014 812483DQCX ANSI Z359.11-2014 7047BFD3X ANSI Z359.11-2014 812483DQCX ANSI Z359.11-2014 7047BFDQX ANSI Z359.11-2014 812483DQCX ANSI Z359.11-2014 7047BFDQCX ANSI Z359.11-2014 81248QCX ANSI Z359.11-2014 7047BFDQCX <td< td=""><td>7035G3X</td><td>ANSI Z359.11-2014</td><td></td><td>8123QCXS</td><td>ANSI Z359.11-2014</td><td></td></td<>	7035G3X	ANSI Z359.11-2014		8123QCXS	ANSI Z359.11-2014	
7035GS ANSI 2359.11-2014 81243DQCL ANSI 2359.11-2014 7035GXL ANSI 2359.11-2014 81243DQCM ANSI 2359.11-2014 70402X3X ANSI 2359.11-2014 81243DQCS ANSI 2359.11-2014 70403D2X3X ANSI 2359.11-2014 81243DQCXL ANSI 2359.11-2014 70403DXXL ANSI 2359.11-2014 812483DQCX ANSI 2359.11-2014 70403DXS ANSI 2359.11-2014 812483DQCX ANSI 2359.11-2014 7040JXL ANSI 2359.11-2014 812483DQCX ANSI 2359.11-2014 7040JXL ANSI 2359.11-2014 812483DQCX ANSI 2359.11-2014 7040JXL ANSI 2359.11-2014 812483DQCX ANSI 2359.11-2014 7040XL ANSI 2359.11-2014 812483DQCX ANSI 2359.11-2014 7040XS ANSI 2359.11-2014 812483DQCX ANSI 2359.11-2014 7047BFD2X ANSI 2359.11-2014 812483DQCX ANSI 2359.11-2014 7047BFD3X ANSI 2359.11-2014 81248DQCX ANSI 2359.11-2014 7047BFD4X ANSI 2359.11-2014 8124BQCX ANSI 2359.11-2014 7047BFDQCX ANS	7035GL	ANSI Z359.11-2014		81243DQC2X	ANSI Z359.11-2014	
7035GXL ANSI 2359.11-2014 81243DQCM ANSI 2359.11-2014 70402X3X ANSI 2359.11-2014 81243DQCS ANSI 2359.11-2014 70403D2X3X ANSI 2359.11-2014 81243DQCXL ANSI 2359.11-2014 70403DLXL ANSI 2359.11-2014 8124B3DQCXS ANSI 2359.11-2014 70403DSM ANSI 2359.11-2014 8124B3DQCX ANSI 2359.11-2014 7040XL ANSI 2359.11-2014 8124B3DQCL ANSI 2359.11-2014 7040SM ANSI 2359.11-2014 8124B3DQCM ANSI 2359.11-2014 7040XS ANSI 2359.11-2014 8124B3DQCX ANSI 2359.11-2014 7047BFD2X ANSI 2359.11-2014 8124B3DQCX ANSI 2359.11-2014 7047BFD3X ANSI 2359.11-2014 8124B3DQCX ANSI 2359.11-2014 7047BFDQCX ANSI 2359.11-2014 8124BQCX ANSI 2359.11-2014 7047BFDQCX ANSI 2359.11-2014 8124BQCX ANSI 2359.11-2014 7047BFDQCXX ANSI 2359.11-2014 8124BQCX ANSI 2359.11-2014 7047BFDQCXX ANSI 2359.11-2014 8124BQCX ANSI 2359.11-2014 7047BFDQCX	7035GM	ANSI Z359.11-2014		81243DQC3X	ANSI Z359.11-2014	
70402X3X ANSI Z359.11-2014 81243DQCS ANSI Z359.11-2014 70403D2X3X ANSI Z359.11-2014 81243DQCXL ANSI Z359.11-2014 70403DLXL ANSI Z359.11-2014 81243DQCXS ANSI Z359.11-2014 70403DSM ANSI Z359.11-2014 812483DQCX ANSI Z359.11-2014 70403DXS ANSI Z359.11-2014 812483DQCX ANSI Z359.11-2014 7040XL ANSI Z359.11-2014 812483DQC ANSI Z359.11-2014 7040SM ANSI Z359.11-2014 812483DQC ANSI Z359.11-2014 7047BFD2X ANSI Z359.11-2014 812483DQCX ANSI Z359.11-2014 7047BFD3X ANSI Z359.11-2014 812483DQCX ANSI Z359.11-2014 7047BFD4X ANSI Z359.11-2014 812480CX ANSI Z359.11-2014 7047BFDQCX ANSI Z359.11-2014 8124BQCX ANSI Z359.11-2014 7047BFDQC3X ANSI Z359.11-2014 8124BQCX ANSI Z359.11-2014 7047BFDQC4X ANSI Z359.11-2014 8124BQC ANSI Z359.11-2014 7047BFDQCA ANSI Z359.11-2014 8124BQC ANSI Z359.11-2014 7047BFDQCA	7035GS	ANSI Z359.11-2014		81243DQCL	ANSI Z359.11-2014	
70403D2X3X ANSI 2359.11-2014 81243DQCXL ANSI 2359.11-2014 70403DLXL ANSI 2359.11-2014 81243DQCXS ANSI 2359.11-2014 70403DSM ANSI 2359.11-2014 8124B3DQCX ANSI 2359.11-2014 70403DXS ANSI 2359.11-2014 8124B3DQCX ANSI 2359.11-2014 7040LXL ANSI 2359.11-2014 8124B3DQCL ANSI 2359.11-2014 7040SM ANSI 2359.11-2014 8124B3DQCM ANSI 2359.11-2014 7040XS ANSI 2359.11-2014 8124B3DQCX ANSI 2359.11-2014 7047BFD2X ANSI 2359.11-2014 8124B3DQCX ANSI 2359.11-2014 7047BFD3X ANSI 2359.11-2014 8124B3DQCX ANSI 2359.11-2014 7047BFD4X ANSI 2359.11-2014 8124BQCX ANSI 2359.11-2014 7047BFDQCX ANSI 2359.11-2014 8124BQCX ANSI 2359.11-2014 7047BFDQCXA ANSI 2359.11-2014 8124BQCX ANSI 2359.11-2014 7047BFDQCAX ANSI 2359.11-2014 8124BQCX ANSI 2359.11-2014 7047BFDQCAX ANSI 2359.11-2014 8124BQCX ANSI 2359.11-2014 7047BFDQCAX	7035GXL	ANSI Z359.11-2014		81243DQCM	ANSI Z359.11-2014	
70403DLXL ANSI Z359.11-2014 81243DQCXS ANSI Z359.11-2014 70403DSM ANSI Z359.11-2014 8124B3DQC2X ANSI Z359.11-2014 70403DXS ANSI Z359.11-2014 8124B3DQC3X ANSI Z359.11-2014 7040LXL ANSI Z359.11-2014 8124B3DQCL ANSI Z359.11-2014 7040SM ANSI Z359.11-2014 8124B3DQCM ANSI Z359.11-2014 7040XS ANSI Z359.11-2014 8124B3DQCX ANSI Z359.11-2014 7047BFD2X ANSI Z359.11-2014 8124B3DQCX ANSI Z359.11-2014 7047BFD3X ANSI Z359.11-2014 8124B3DQCX ANSI Z359.11-2014 7047BFD4X ANSI Z359.11-2014 8124BQCX ANSI Z359.11-2014 7047BFDQCX ANSI Z359.11-2014 8124BQCX ANSI Z359.11-2014 7047BFDQCXA ANSI Z359.11-2014 8124BQCM ANSI Z359.11-2014 7047BFDQCAX ANSI Z359.11-2014 8124BQCM ANSI Z359.11-2014 7047BFDQCAX ANSI Z359.11-2014 8124BQCX ANSI Z359.11-2014 7047BFDQCAX ANSI Z359.11-2014 8124BQCX ANSI Z359.11-2014 7047BFDQCX	70402X3X	ANSI Z359.11-2014		81243DQCS	ANSI Z359.11-2014	
70403DSM ANSI Z359.11-2014 8124B3DQC2X ANSI Z359.11-2014 70403DXS ANSI Z359.11-2014 8124B3DQC3X ANSI Z359.11-2014 7040LXL ANSI Z359.11-2014 8124B3DQCL ANSI Z359.11-2014 7040SM ANSI Z359.11-2014 8124B3DQCM ANSI Z359.11-2014 7040XS ANSI Z359.11-2014 8124B3DQCX ANSI Z359.11-2014 7047BFD2X ANSI Z359.11-2014 8124B3DQCX ANSI Z359.11-2014 7047BFD3X ANSI Z359.11-2014 8124B3DQCX ANSI Z359.11-2014 7047BFD4X ANSI Z359.11-2014 8124BQCX ANSI Z359.11-2014 7047BFDQCX ANSI Z359.11-2014 8124BQCX ANSI Z359.11-2014 7047BFDQCXX ANSI Z359.11-2014 8124BQCX ANSI Z359.11-2014 7047BFDQCXX ANSI Z359.11-2014 8124BQCX ANSI Z359.11-2014 7047BFDQCX	70403D2X3X	ANSI Z359.11-2014		81243DQCXL	ANSI Z359.11-2014	
70403DXS ANSI Z359.11-2014 8124B3DQC3X ANSI Z359.11-2014 7040LXL ANSI Z359.11-2014 8124B3DQCL ANSI Z359.11-2014 7040SM ANSI Z359.11-2014 8124B3DQCM ANSI Z359.11-2014 7040XS ANSI Z359.11-2014 8124B3DQCX ANSI Z359.11-2014 7047BFD2X ANSI Z359.11-2014 8124B3DQCX ANSI Z359.11-2014 7047BFD3X ANSI Z359.11-2014 8124B3DQCX ANSI Z359.11-2014 7047BFD4X ANSI Z359.11-2014 8124BQCX ANSI Z359.11-2014 7047BFDQCX ANSI Z359.11-2014 8124BQCX ANSI Z359.11-2014 7047BFDQCXA ANSI Z359.11-2014 8124BQCL ANSI Z359.11-2014 7047BFDQCAX ANSI Z359.11-2014 8124BQCX ANSI Z359.11-2014 7047BFDQCX ANSI Z359.11-2014 8124BQCX ANSI Z359.11-2014 7047BFDQCX	70403DLXL	ANSI Z359.11-2014		81243DQCXS	ANSI Z359.11-2014	
7040LXL ANSI Z359.11-2014 8124B3DQCL ANSI Z359.11-2014 7040SM ANSI Z359.11-2014 8124B3DQCM ANSI Z359.11-2014 7040XS ANSI Z359.11-2014 8124B3DQCS ANSI Z359.11-2014 7047BFD2X ANSI Z359.11-2014 8124B3DQCXL ANSI Z359.11-2014 7047BFD3X ANSI Z359.11-2014 8124B3DQCXS ANSI Z359.11-2014 7047BFD4X ANSI Z359.11-2014 8124BQC2X ANSI Z359.11-2014 7047BFDQCX ANSI Z359.11-2014 8124BQC3X ANSI Z359.11-2014 7047BFDQC3X ANSI Z359.11-2014 8124BQCL ANSI Z359.11-2014 7047BFDQC4X ANSI Z359.11-2014 8124BQCM ANSI Z359.11-2014 7047BFDQCA ANSI Z359.11-2014 8124BQCX ANSI Z359.11-2014 7047BFDQCA ANSI Z359.11-2014 8124BQCX ANSI Z359.11-2014 7047BFDQCA ANSI Z359.11-2014 8124BQCX ANSI Z359.11-2014 7047BFDQCX ANSI Z359.11-2014 8124BQCX ANSI Z359.11-2014 7047BFDQCX ANSI Z359.11-2014 8124QCX ANSI Z359.11-2014 7047FQCX	70403DSM	ANSI Z359.11-2014		8124B3DQC2X	ANSI Z359.11-2014	
7040SM ANSI Z359.11-2014 8124B3DQCM ANSI Z359.11-2014 7040XS ANSI Z359.11-2014 8124B3DQCS ANSI Z359.11-2014 7047BFD2X ANSI Z359.11-2014 8124B3DQCXL ANSI Z359.11-2014 7047BFD3X ANSI Z359.11-2014 8124B3DQCXS ANSI Z359.11-2014 7047BFD4X ANSI Z359.11-2014 8124BQC2X ANSI Z359.11-2014 7047BFDQCX ANSI Z359.11-2014 8124BQC3X ANSI Z359.11-2014 7047BFDQC3X ANSI Z359.11-2014 8124BQCL ANSI Z359.11-2014 7047BFDQC4X ANSI Z359.11-2014 8124BQCM ANSI Z359.11-2014 7047BFDQC4X ANSI Z359.11-2014 8124BQCX ANSI Z359.11-2014 7047BFDQCM ANSI Z359.11-2014 8124BQCX ANSI Z359.11-2014 7047BFDQCX ANSI Z359.11-2014 8124BQCX ANSI Z359.11-2014 7047BFDQCX ANSI Z359.11-2014 8124QCX ANSI Z359.11-2014 7047BFDQCX ANSI Z359.11-2014 8124QCX ANSI Z359.11-2014 7047FQCX ANSI Z359.11-2014 8124QCX ANSI Z359.11-2014 7047FQCX	70403DXS	ANSI Z359.11-2014		8124B3DQC3X	ANSI Z359.11-2014	
7040XS ANSI Z359.11-2014 8124B3DQCS ANSI Z359.11-2014 7047BFD2X ANSI Z359.11-2014 8124B3DQCXL ANSI Z359.11-2014 7047BFD3X ANSI Z359.11-2014 8124B3DQCXS ANSI Z359.11-2014 7047BFD4X ANSI Z359.11-2014 8124BQC2X ANSI Z359.11-2014 7047BFDQCX ANSI Z359.11-2014 8124BQC3X ANSI Z359.11-2014 7047BFDQC3X ANSI Z359.11-2014 8124BQCL ANSI Z359.11-2014 7047BFDQC4X ANSI Z359.11-2014 8124BQCM ANSI Z359.11-2014 7047BFDQCL ANSI Z359.11-2014 8124BQCX ANSI Z359.11-2014 7047BFDQCM ANSI Z359.11-2014 8124BQCX ANSI Z359.11-2014 7047BFDQCX ANSI Z359.11-2014 8124BQCX ANSI Z359.11-2014 7047BFDQCX ANSI Z359.11-2014 8124QCX ANSI Z359.11-2014 7047BFDQCX ANSI Z359.11-2014 8124QCX ANSI Z359.11-2014 7047FQCX ANSI Z359.11-2014 8124QCX ANSI Z359.11-2014 7047FQCX ANSI Z359.11-2014 8124QCX ANSI Z359.11-2014 7047FQCX <t< td=""><td>7040LXL</td><td>ANSI Z359.11-2014</td><td></td><td>8124B3DQCL</td><td>ANSI Z359.11-2014</td><td></td></t<>	7040LXL	ANSI Z359.11-2014		8124B3DQCL	ANSI Z359.11-2014	
7047BFD2X ANSI Z359.11-2014 8124B3DQCXL ANSI Z359.11-2014 7047BFD3X ANSI Z359.11-2014 8124B3DQCXS ANSI Z359.11-2014 7047BFD4X ANSI Z359.11-2014 8124BQC2X ANSI Z359.11-2014 7047BFDQCX ANSI Z359.11-2014 8124BQC3X ANSI Z359.11-2014 7047BFDQC3X ANSI Z359.11-2014 8124BQCL ANSI Z359.11-2014 7047BFDQC4X ANSI Z359.11-2014 8124BQCM ANSI Z359.11-2014 7047BFDQC4 ANSI Z359.11-2014 8124BQCX ANSI Z359.11-2014 7047BFDQCM ANSI Z359.11-2014 8124BQCX ANSI Z359.11-2014 7047BFDQCX ANSI Z359.11-2014 8124BQCX ANSI Z359.11-2014 7047BFDQCX ANSI Z359.11-2014 8124QCX ANSI Z359.11-2014 7047BFDQCX ANSI Z359.11-2014 8124QCX ANSI Z359.11-2014 7047FQCX ANSI Z359.11-2014 8124QCX ANSI Z359.11-2014 7047FQCX ANSI Z359.11-2014 8124QCX ANSI Z359.11-2014 7047FQCX ANSI Z359.11-2014 8124QCX ANSI Z359.11-2014 7047FQCM <td< td=""><td>7040SM</td><td>ANSI Z359.11-2014</td><td></td><td>8124B3DQCM</td><td>ANSI Z359.11-2014</td><td></td></td<>	7040SM	ANSI Z359.11-2014		8124B3DQCM	ANSI Z359.11-2014	
7047BFD3X ANSI Z359.11-2014 8124B3DQCXS ANSI Z359.11-2014 7047BFD4X ANSI Z359.11-2014 8124BQC2X ANSI Z359.11-2014 7047BFDQCX ANSI Z359.11-2014 8124BQC3X ANSI Z359.11-2014 7047BFDQC3X ANSI Z359.11-2014 8124BQCL ANSI Z359.11-2014 7047BFDQC4X ANSI Z359.11-2014 8124BQCM ANSI Z359.11-2014 7047BFDQCL ANSI Z359.11-2014 8124BQCX ANSI Z359.11-2014 7047BFDQCM ANSI Z359.11-2014 8124BQCXL ANSI Z359.11-2014 7047BFDQCX ANSI Z359.11-2014 8124BQCXX ANSI Z359.11-2014 7047BFDQCXL ANSI Z359.11-2014 8124QCXX ANSI Z359.11-2014 7047BFDQCXS ANSI Z359.11-2014 8124QCXX ANSI Z359.11-2014 7047FQCX ANSI Z359.11-2014 8124QCX ANSI Z359.11-2014 7047FQCM <t< td=""><td>7040XS</td><td>ANSI Z359.11-2014</td><td></td><td>8124B3DQCS</td><td>ANSI Z359.11-2014</td><td></td></t<>	7040XS	ANSI Z359.11-2014		8124B3DQCS	ANSI Z359.11-2014	
7047BFD4X ANSI Z359.11-2014 8124BQC2X ANSI Z359.11-2014 7047BFDQC2X ANSI Z359.11-2014 8124BQC3X ANSI Z359.11-2014 7047BFDQC3X ANSI Z359.11-2014 8124BQCL ANSI Z359.11-2014 7047BFDQC4X ANSI Z359.11-2014 8124BQCM ANSI Z359.11-2014 7047BFDQCL ANSI Z359.11-2014 8124BQCX ANSI Z359.11-2014 7047BFDQCM ANSI Z359.11-2014 8124BQCXL ANSI Z359.11-2014 7047BFDQCS ANSI Z359.11-2014 8124BQCXS ANSI Z359.11-2014 7047BFDQCXL ANSI Z359.11-2014 8124QCXX ANSI Z359.11-2014 7047BFDQCXS ANSI Z359.11-2014 8124QCXX ANSI Z359.11-2014 7047FQCX ANSI Z359.11-2014 8124QCX ANSI Z359.11-2014 7047FQCX ANSI Z359.11-2014 8124QCM ANSI Z359.11-2014 7047FQCL ANSI Z359.11-2014 8124QCX ANSI Z359.11-2014 7047FQCM ANSI Z359.11-2014 8124QCX ANSI Z359.11-2014	7047BFD2X	ANSI Z359.11-2014		8124B3DQCXL	ANSI Z359.11-2014	
7047BFDQCZX ANSI Z359.11-2014 8124BQC3X ANSI Z359.11-2014 7047BFDQC3X ANSI Z359.11-2014 8124BQCL ANSI Z359.11-2014 7047BFDQC4X ANSI Z359.11-2014 8124BQCM ANSI Z359.11-2014 7047BFDQCL ANSI Z359.11-2014 8124BQCX ANSI Z359.11-2014 7047BFDQCM ANSI Z359.11-2014 8124BQCXL ANSI Z359.11-2014 7047BFDQCS ANSI Z359.11-2014 8124BQCXX ANSI Z359.11-2014 7047BFDQCXL ANSI Z359.11-2014 8124QCXX ANSI Z359.11-2014 7047BFDQCXS ANSI Z359.11-2014 8124QCXX ANSI Z359.11-2014 7047FQCX ANSI Z359.11-2014 8124QCL ANSI Z359.11-2014 7047FQCX ANSI Z359.11-2014 8124QCM ANSI Z359.11-2014 7047FQCL ANSI Z359.11-2014 8124QCX ANSI Z359.11-2014 7047FQCM ANSI Z359.11-2014 8124QCX ANSI Z359.11-2014	7047BFD3X	ANSI Z359.11-2014		8124B3DQCXS	ANSI Z359.11-2014	
7047BFDQC3X ANSI Z359.11-2014 8124BQCL ANSI Z359.11-2014 7047BFDQC4X ANSI Z359.11-2014 8124BQCM ANSI Z359.11-2014 7047BFDQCL ANSI Z359.11-2014 8124BQCS ANSI Z359.11-2014 7047BFDQCM ANSI Z359.11-2014 8124BQCXL ANSI Z359.11-2014 7047BFDQCS ANSI Z359.11-2014 8124BQCXS ANSI Z359.11-2014 7047BFDQCXL ANSI Z359.11-2014 8124QC2X ANSI Z359.11-2014 7047BFDQCXS ANSI Z359.11-2014 8124QC3X ANSI Z359.11-2014 7047FQCX ANSI Z359.11-2014 8124QCL ANSI Z359.11-2014 7047FQC3X ANSI Z359.11-2014 8124QCM ANSI Z359.11-2014 7047FQCL ANSI Z359.11-2014 8124QCS ANSI Z359.11-2014 7047FQCM ANSI Z359.11-2014 8124QCXL ANSI Z359.11-2014	7047BFD4X	ANSI Z359.11-2014		8124BQC2X	ANSI Z359.11-2014	
7047BFDQC4X ANSI Z359.11-2014 8124BQCM ANSI Z359.11-2014 7047BFDQCL ANSI Z359.11-2014 8124BQCS ANSI Z359.11-2014 7047BFDQCM ANSI Z359.11-2014 8124BQCXL ANSI Z359.11-2014 7047BFDQCS ANSI Z359.11-2014 8124BQCXS ANSI Z359.11-2014 7047BFDQCXL ANSI Z359.11-2014 8124QC2X ANSI Z359.11-2014 7047BFDQCXS ANSI Z359.11-2014 8124QC3X ANSI Z359.11-2014 7047FQCX ANSI Z359.11-2014 8124QCL ANSI Z359.11-2014 7047FQC3X ANSI Z359.11-2014 8124QCM ANSI Z359.11-2014 7047FQCL ANSI Z359.11-2014 8124QCS ANSI Z359.11-2014 7047FQCM ANSI Z359.11-2014 8124QCXL ANSI Z359.11-2014	7047BFDQC2X	ANSI Z359.11-2014		8124BQC3X	ANSI Z359.11-2014	
7047BFDQCL ANSI Z359.11-2014 8124BQCS ANSI Z359.11-2014 7047BFDQCM ANSI Z359.11-2014 8124BQCXL ANSI Z359.11-2014 7047BFDQCS ANSI Z359.11-2014 8124BQCXS ANSI Z359.11-2014 7047BFDQCXL ANSI Z359.11-2014 8124QC2X ANSI Z359.11-2014 7047BFDQCXS ANSI Z359.11-2014 8124QC3X ANSI Z359.11-2014 7047FQCX ANSI Z359.11-2014 8124QCL ANSI Z359.11-2014 7047FQC3X ANSI Z359.11-2014 8124QCM ANSI Z359.11-2014 7047FQCL ANSI Z359.11-2014 8124QCXL ANSI Z359.11-2014 7047FQCM ANSI Z359.11-2014 8124QCXL ANSI Z359.11-2014	7047BFDQC3X	ANSI Z359.11-2014		8124BQCL	ANSI Z359.11-2014	
7047BFDQCM ANSI Z359.11-2014 8124BQCXL ANSI Z359.11-2014 7047BFDQCS ANSI Z359.11-2014 8124BQCXS ANSI Z359.11-2014 7047BFDQCXL ANSI Z359.11-2014 8124QCX ANSI Z359.11-2014 7047BFDQCXS ANSI Z359.11-2014 8124QC3X ANSI Z359.11-2014 7047FQCX ANSI Z359.11-2014 8124QCL ANSI Z359.11-2014 7047FQC3X ANSI Z359.11-2014 8124QCM ANSI Z359.11-2014 7047FQCL ANSI Z359.11-2014 8124QCS ANSI Z359.11-2014 7047FQCM ANSI Z359.11-2014 8124QCXL ANSI Z359.11-2014	7047BFDQC4X	ANSI Z359.11-2014		8124BQCM	ANSI Z359.11-2014	
7047BFDQCS ANSI Z359.11-2014 8124BQCXS ANSI Z359.11-2014 7047BFDQCXL ANSI Z359.11-2014 8124QC2X ANSI Z359.11-2014 7047BFDQCXS ANSI Z359.11-2014 8124QC3X ANSI Z359.11-2014 7047FQC2X ANSI Z359.11-2014 8124QCL ANSI Z359.11-2014 7047FQC3X ANSI Z359.11-2014 8124QCM ANSI Z359.11-2014 7047FQCL ANSI Z359.11-2014 8124QCS ANSI Z359.11-2014 7047FQCM ANSI Z359.11-2014 8124QCXL ANSI Z359.11-2014	7047BFDQCL	ANSI Z359.11-2014		8124BQCS	ANSI Z359.11-2014	
7047BFDQCXL ANSI Z359.11-2014 8124QC2X ANSI Z359.11-2014 7047BFDQCXS ANSI Z359.11-2014 8124QC3X ANSI Z359.11-2014 7047FQC2X ANSI Z359.11-2014 8124QCL ANSI Z359.11-2014 7047FQC3X ANSI Z359.11-2014 8124QCM ANSI Z359.11-2014 7047FQCL ANSI Z359.11-2014 8124QCS ANSI Z359.11-2014 7047FQCM ANSI Z359.11-2014 8124QCXL ANSI Z359.11-2014	7047BFDQCM	ANSI Z359.11-2014		8124BQCXL	ANSI Z359.11-2014	
7047BFDQCXS ANSI Z359.11-2014 8124QC3X ANSI Z359.11-2014 7047FQC2X ANSI Z359.11-2014 8124QCL ANSI Z359.11-2014 7047FQC3X ANSI Z359.11-2014 8124QCM ANSI Z359.11-2014 7047FQCL ANSI Z359.11-2014 8124QCS ANSI Z359.11-2014 7047FQCM ANSI Z359.11-2014 8124QCXL ANSI Z359.11-2014	7047BFDQCS	ANSI Z359.11-2014		8124BQCXS	ANSI Z359.11-2014	
7047FQC2X ANSI Z359.11-2014 8124QCL ANSI Z359.11-2014 7047FQC3X ANSI Z359.11-2014 8124QCM ANSI Z359.11-2014 7047FQCL ANSI Z359.11-2014 8124QCS ANSI Z359.11-2014 7047FQCM ANSI Z359.11-2014 8124QCXL ANSI Z359.11-2014	7047BFDQCXL	ANSI Z359.11-2014		8124QC2X	ANSI Z359.11-2014	
7047FQC3X ANSI Z359.11-2014 8124QCM ANSI Z359.11-2014 7047FQCL ANSI Z359.11-2014 8124QCS ANSI Z359.11-2014 7047FQCM ANSI Z359.11-2014 8124QCXL ANSI Z359.11-2014	7047BFDQCXS	ANSI Z359.11-2014		8124QC3X	ANSI Z359.11-2014	
7047FQCL ANSI Z359.11-2014 8124QCS ANSI Z359.11-2014 7047FQCM ANSI Z359.11-2014 8124QCXL ANSI Z359.11-2014	7047FQC2X	ANSI Z359.11-2014		8124QCL	ANSI Z359.11-2014	
7047FQCM ANSI Z359.11-2014 8124QCXL ANSI Z359.11-2014	7047FQC3X	ANSI Z359.11-2014		8124QCM	ANSI Z359.11-2014	
	7047FQCL	ANSI Z359.11-2014		8124QCS	ANSI Z359.11-2014	
7047FQCS ANSI Z359.11-2014 8124QCXS ANSI Z359.11-2014	7047FQCM	ANSI Z359.11-2014		8124QCXL	ANSI Z359.11-2014	
	7047FQCS	ANSI Z359.11-2014		8124QCXS	ANSI Z359.11-2014	

10 Nr 1	ANGLO: "	604 Gara #
Item Number	ANSI Compliance	CSA Compliance
81272X	ANSI Z359.11-2014	
81273X	ANSI Z359.11-2014	
8127B2X	ANSI Z359.11-2014	
8127B3X	ANSI Z359.11-2014	
8127BL	ANSI Z359.11-2014	
8127BM	ANSI Z359.11-2014	
8127BS	ANSI Z359.11-2014	
8127BXL	ANSI Z359.11-2014	
8127BXS	ANSI Z359.11-2014	
8127L	ANSI Z359.11-2014	
8127M	ANSI Z359.11-2014	
8127S	ANSI Z359.11-2014	
8127XL	ANSI Z359.11-2014	
8127XS	ANSI Z359.11-2014	
81282X	ANSI Z359.11-2014	
81283D2X	ANSI Z359.11-2014	
81283D3X	ANSI Z359.11-2014	
81283DL	ANSI Z359.11-2014	
81283DM	ANSI Z359.11-2014	
81283DS	ANSI Z359.11-2014	
81283DXL	ANSI Z359.11-2014	
81283DXS	ANSI Z359.11-2014	
81283X	ANSI Z359.11-2014	
8128B2X	ANSI Z359.11-2014	
8128B3D2X	ANSI Z359.11-2014	
8128B3D3X	ANSI Z359.11-2014	
8128B3DL	ANSI Z359.11-2014	
8128B3DM	ANSI Z359.11-2014	
8128B3DS	ANSI Z359.11-2014	
8128B3DXL	ANSI Z359.11-2014	
8128B3DXS	ANSI Z359.11-2014	
8128B3X	ANSI Z359.11-2014	
8128BL	ANSI Z359.11-2014	
8128BM	ANSI Z359.11-2014	
8128BS	ANSI Z359.11-2014	
8128BXL	ANSI Z359.11-2014	
8128BXS	ANSI Z359.11-2014	
8128L	ANSI Z359.11-2014	
8128M	ANSI Z359.11-2014	
81285	ANSI Z359.11-2014	
8128XL	ANSI Z359.11-2014	
8128XS	ANSI Z359.11-2014	
81412X3X	ANSI Z359.11-2014	
8141LXL	ANSI Z359.11-2014	
8141SM	ANSI Z359.11-2014	
8141XS	ANSI Z359.11-2014	
8141X3 81422X3X	ANSI Z359.11-2014 ANSI Z359.11-2014	
81422X3X 8142LXL	ANSI Z359.11-2014 ANSI Z359.11-2014	
8142QC2X3X	ANSI Z359.11-2014	
8142QCLXL	ANSI Z359.11-2014	

ANSI Compliance	CSA Compliance
ANSI Z359.11-2014	
ANSI Z359.11-2014	
ANSI Z359.11-2014	
ANSI Z359.11-2014	
ANSI Z359.11-2014	
ANSI Z359.11-2014	
ANSI Z359.11-2014	
ANSI Z359.11-2014	
ANSI Z359.11-2014	
ANSI Z359.11-2014	
ANSI Z359.11-2014	
ANSI Z359.11-2014	
ANSI Z359.11-2014	
ANSI Z359.11-2014	
ANSI Z359.11-2014	
ANSI Z359.11-2014	
ANSI Z359.11-2014	
ANSI Z359.11-2014	
ANSI Z359.11-2014	
ANSI Z359.11-2014	
ANSI Z359.11-2014	
ANSI Z359.11-2014	
ANSI Z359.11-2014	
ANSI Z359.11-2014	
	ANSI Z359.11-2014 ANSI Z359.11-2014

Discontinued Items

7021QCFD2X 7079 7021BFD 7029MBX2PC 7042A2X 7042AL	7027QC 7028QC 7028QCX/2X 7029QC	7051XS 7073BXLX 7079BH	8081ERL 8081ERM 8081ERS
7021BFD 7029MBX2PC 7042A2X	7028QCX/2X		
7029MBX2PC 7042A2X	· · · · · · · · · · · · · · · · · · ·	7079BH	8081FRS
7042A2X	702900		OOOTENS
_	,02300	7082L3DFD	8081ERXL
7042AL	7029QCXL2X	7082M3DFD	8081RL
	7034QCL	7083LXRD	8081RM
7042AM	7034QCM	7083SMRD	8081RS
7042AS	7034QCS	7085L	8081RXL
7042AXL	7034QCXL2X	7085M	8084RL
7081LXFD	7035QCFDM	7085XL	8084RM
7082SMFD	7035QCFDS	7086LFD	8084RS
7083LXQC	7035QCFDXL	7086SFD	8084RXL
7083Q2X	7080LX3D	7086XLFD	8087BRL
7088LFD	7082LX3D	7087LFD	8087BRM
7088MFD	7082SM3D	7087MFD	8087BRS
7088SFD	70832X	7087SFD	8087BRXL
7088XLFD	70833X	7087XLFD	8087RL
7089LFD	7083SM	7091BFD2X	8087RM
7089MFD	7098	7091BFD3X	8087RS
7089SFD	8095	7091BFDM	8087RXL
7089XLFD	8096	7091BFDS	8095X/2X
8011L	8098	7091LFD	8096X/2X
8011M	7006T	7091MFD	8097L
8011S	7008T2X	7091XLFD	8097M
8011XL	7008TXL	7092L	8097S
8016L	70162XPC	7092LFD	8098X/2X
8016M	7023C	7092M	AP7016B
8016S	7023C2X	7092MFD	AP7016B3X
8016XL	7023CXL	7092S	AP7016BX/2X
8021EN2X3X	7023MBFDPCL	7092SFD	AP7016BXS
8021ENL/M	7023MBFDPCM	7092XL	CC7018B
8021ENL/XL	7023MBFDPCS	7092XLFD	CC7018BX/2X
8021ENM/L	7023MBFDPCXL	7093L	CC7073B2X
8021ENM/M	7029MBPC	7093M	CC7073BLX
8021ENS/M	7029T	7093S	CC7073BSM
8021ENX/2X	7035C2X	7093XL	DS70162X
8021ENXL/L	7035C3X	7097L	DS70163X
8093BL	7035CL	7097M	DS7016XL
8093BM	7035CM	7097S	
8093BS	7035CS	7097XL	
8093BXL	7035CXL	7098X/2X	
A7023BLX	7047RL2X	8001L	
A7023BSM	7047RL3X	8001M	
CC7016B	7047RLS	8021BTL	
CC7016BX/2X	7051R2X	8021BTS	
FD7016	7051RL	8070ERL	
FD70162X	7051RM	8070ERM	
7021QCFDL	7051RS	8070ERS	
7021QCFDS	7051RXL	8070ERXL	
7021QCFDXL	7051S	8076BXL	