

Rear Cargo Liner

Vehicle Application

•Jeep Wrangler JK (2 or 4 DR) 2007 – 2010

Part Number: 51505

(2 or 4 DR) 2011 – Current Part Number: 51507

Jeep Wrangler JK

INSTALLATION TIME



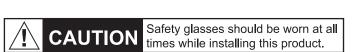
1/2 Hour



TOOLS









Cargo Liner for use with vehicles with a Factory Rear Seat MAY require trimming with a Utility knife. USE EXTREME CAUTION WHEN CUTTING WITH A UTILITY KNIFE. READ AND FOLLOW ALL INSTRUCTIONS

WARNING This product is designed primarily to enhance the appearance of the vehicle. Do not rely in any way on the components of this product to protect against injury or death in the event of an accident. Never operate the vehicle in excess of manuracturer's specifications.

WEAR SEAT BELTS AT ALL TIMES

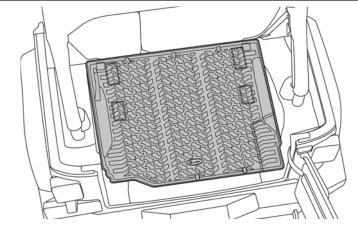
Read and follow, precisely, all installation instructions provided when installing product. Failure to do so may result in a poor fit and could place occupants of the vehicle in a potentially dangerous situation.

Rear Cargo Liner



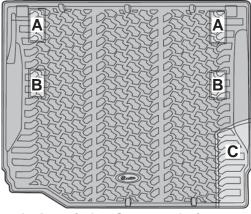
Jeep Wrangler Unlimited (4D)

No trimming required, simply place in cargo area.



2 Jeep Wrangler (2D)

Use utility knife to trim sections A & B.



Jeep Wrangler and Wrangler Unlimited (with Subwoofer)

Use utility knife to trim section C.

