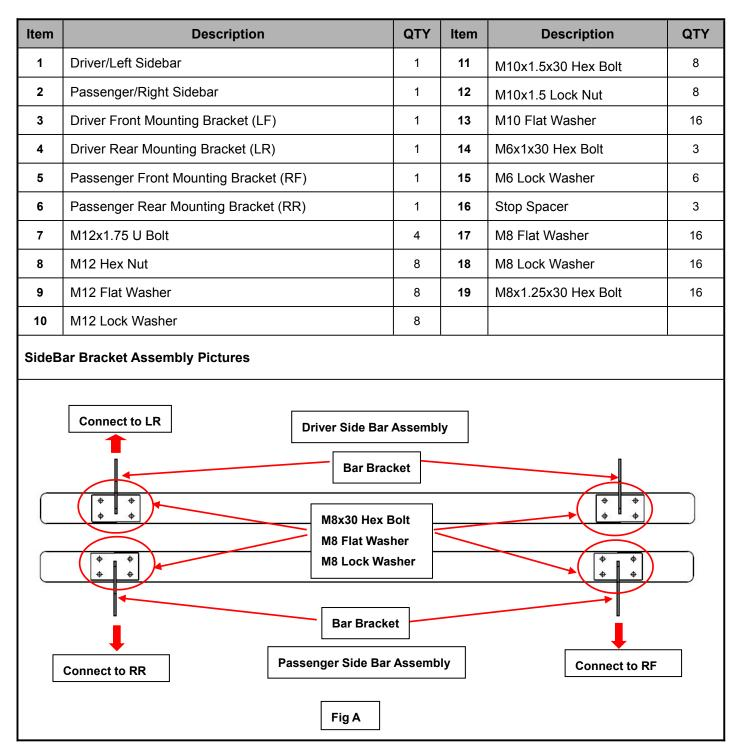
Installation Instruction

Part#: IB11DAB0A Application: <u>For 03-10 KIA Sorento</u>



The instruction here is for your reference only. We strongly recommend the professional installer for best result. We are not responsible for any damage caused by the installation. Thank you for choosing our product!

Installation Instruction

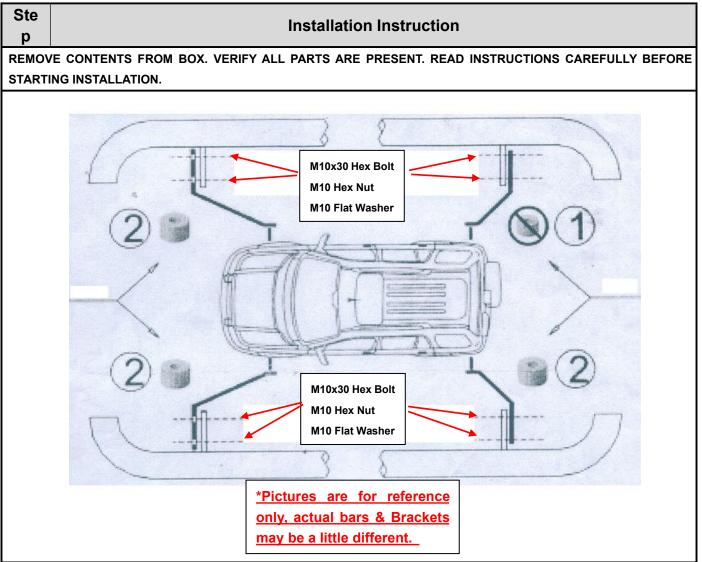
Part#: IB11DAB0A Application: <u>For 03-10 KIA Sorento</u>

To protect your investment, wax this product after installing. Regular waxing is recommended to add a protective layer over the finish. Do not use any type of polish or wax that may contain abrasives that could damage the finish.

For Aluminum surface: Aluminum polish may be used to polish small scratches and scuffs on the finish. Mild soap may be used also to clean the Sidebar.

For Black Powder coated finishes: Mild soap may be used to clean the Sidebar.

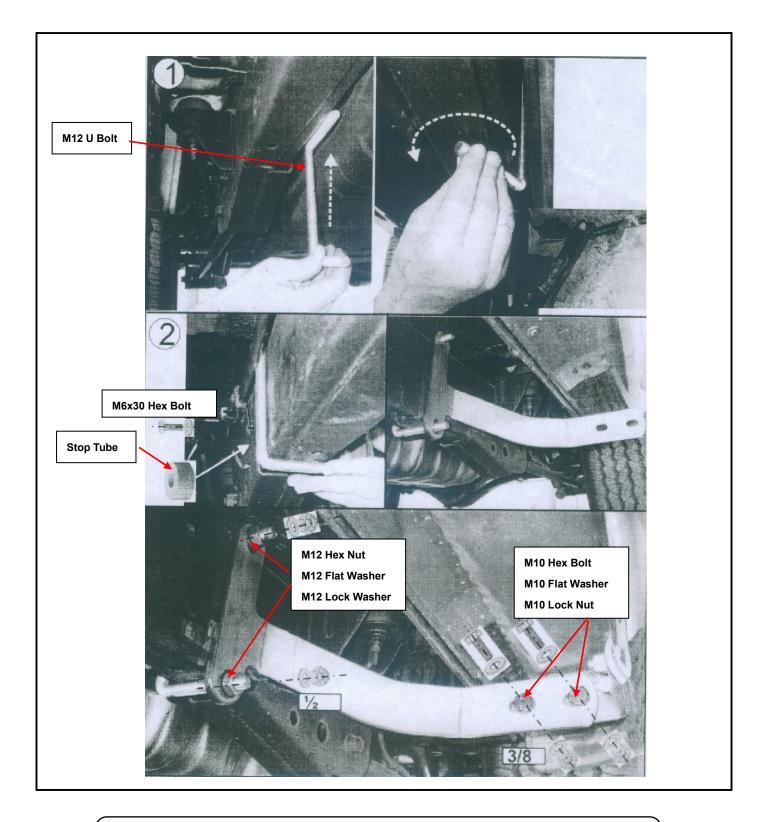
Driver Side Installation Pictured



The instruction here is for your reference only. We strongly recommend the professional installer for best result. We are not responsible for any damage caused by the installation. Thank you for choosing our product!

Installation Instruction

Part#: IB11DAB0A Application: <u>For 03-10 KIA Sorento</u>



The instruction here is for your reference only. We strongly recommend the professional installer for best result. We are not responsible for any damage caused by the installation. Thank you for choosing our product!