

Intake kit Installation Instructions: 2004-2005 BMW 545i / 645Ci V8-4.4L Stage 1

Kit P/N:	51/54-11081		
Make: BMW			
			1
Model:	Year:	Engine:	
545i (E60)	04-05	V8-4.4L	-
645Ci (E63/64	4) 04-05	V8-4.4L	-


Tools Required:	
5/16" nut driver	
1/4" nut driver	
Flat head screwdriver	
10mm socket or extension	
T20 torx bit	
T30 torx bit	
5mm allen key	
-	

Parts list:		1	Clamp, #072
1	Air filter (Pro-5R ™ 24-91021		Clamp, #060
	Pro Dry S [™] 21-90044)		Adaptor, filter
1	Housing		Button head, screws M6
-	Cover	3	Washer, wavy M6
1	Coupler, reducer (4-1/4" X 3-1/2")	1	Torx bit, T20






Complete Stock Intake.




Disconnect MAF sensor harness. Loosen clamps with 1/4" nut driver.



Unclip upper half of air box and lift carefully. Pull back MAF sensor from OE tube.



Loosen the 3 bolts holding in bottom half of air box. Take air box out of vehicle.



Remove MAF sensor using T30 torx bit.



Install filter adaptor using 3 button head screws & wavy washers. Tighten using 5mm allen key.



Install coupler reducer to filter adapter with clamps provided



With 10mm socket loosen the bolt holding in windshield washer resevoir. Save bolt for later install.



Place MAF sensor into intake tube. (*Make sure MAF sensor arrow is in direction towards throttle body.*) Now install housing into vehicle. Place other end of MAF sensor into coupler. Do not tighten clamps.



Tighten housing using bolts from step 4 and 8. Tigthen all clamps using 5/16" nut driver.



Install air filter and tighten using 5/16" nut driver. Re-connect MAF sensor harness.



Install cover on housing using button head screws provided and tighten using 5mm allen key.



Your installation is now complete. Please check all bolts and clamps periodically. Re-tighten if necessary. Thank you for choosing aFe!

Note: Filter Cleaning and Re-oiling: When cleaning your aFe filter, be sure to use only aFe's "Restore Kit" (aFe P/N: 90-50001 blue oil aerosol, or aFe P/N: 90-50501 blue squeeze bottle oil). Filter Replacement: Pro-5R ™ PN: 24-91021 (black w/blue media). Pro Dry S ™ cleaning: see cleaning instruction sheet 06-00074.